

PREPARED BY: VERSION: EFFECTIVE DATE: STATUS: AEMO Markets 3.3.1 1 January 2021 Draft

Approved for distribution and use by:

APPROVED BY:

Information Exchange Committee (IEC)

DATE:

TBD



VERSION RELEASE HISTORY

Version	Date	Author	Comments
2.0	13/11/2013	AEMO	Updates to capture QC 776 CSDN Project Changes.
2.1	15/05/2014	AEMO	Minor & Manifest updates.
2.2	21/11/2014	AEMO	Updated version numbers and release date to retain version numbering with other B2B Procedures.
3.0	06/03/2017	AEMO	 Updated for the following: National Electricity Amendment (Expanding Competition in Metering and Related Services) Rule 2015 No. 12; National Electricity Amendment (Embedded Networks) Rule 2015 No. 15; and National Electricity Amendment (Updating the Electricity B2B Framework) Rule 2016 No. 6.
3.1	01/12/2017	AEMO	Updated for IEC B2B Errata.
3.2	01/02/2019	AEMO	Updated version numbers and release date to retain version numbering with other B2B Procedures.
3.3	10/12/2019	AEMO	Updated to clarify use of the Miscellaneous service order type and correct "CoordinatingContactName" in line with the B2B Procedure: Technical Delivery Specification.
<u>3.3.1</u>	<u>1/01/2021</u>	<u>AEMO</u>	Updated to reflect EvoEnergy change to service levels for same day re-energisations

Formatted Table



CONTENTS

<u>1.</u>	INTRODUCTION	5					
<u>1.1.</u>	Purpose and Scope	5					
1.2.	Definitions and Interpretation	5					
<u>1.3.</u>	Related Documents	5					
1.4.	Exclusions	5					
<u>1.5.</u>	Guidance Reference Notes	6					
<u>2.</u>	BUSINESS COMMUNICATION PROCESS	6					
2.1.	Process Overview	6					
<u>2.2.</u>	General Principles	10					
<u>2.3.</u>	Notified Party	11					
2.4.	Acknowledging Receipt of the ServiceOrderRequest	12					
2.5.	Service Orders Requiring Customer Consultation	12					
2.6.	Scheduled Date and Customer Preferred Date and Time	13					
2.7.	Where work will not be completed within the Required Timeframe	14					
2.8.	Raising a ServiceOrderResponse	15					
2.9.	Use of Status, Exception and Product Codes in ServiceOrderResponses	15					
2.10.	Closing the Service Order Process	16					
	Cancelling a ServiceOrderRequest	16					
	Updating a ServiceOrderReguest	17					
2.13.	Service Paperwork	17					
	Explanation of use of ExceptionCodes	19					
	Specific Service Order Requirements	20					
2.16.		22					
<u>3.</u>	TIMING REQUIREMENTS	27					
3.1.	Overview of Timing Requirements	27					
3.2.	Definition of Timing Points and Timing Periods	28					
3.3.	Specific Timing Requirements	29					
4.	TRANSACTIONS	34					
4.1.	ServiceOrderRequest Transaction Data	34					
4.2.	ServiceOrderResponse Transaction Data	52					
4.3.	BusinessAcceptance/Rejection Transaction Data	54					
		01					
TAB	LES						
-	1 Related Documents	5					
	2 Guidance Notes	6					
-	<u>3 Service Order Types and Subtypes</u> 4 Timing Point Definitions	7 18					
-	5 ExceptionCodes Usage Rules	10					
-	6 Multiple Service Order Scenarios	23					
-	7 Service Order summary	23					
-	Table 8 New Service Order same Initiator 26						
	9 Timing Point Definitions	28					
Table	Table 10 Timing Period Definitions 29						
Table	Table 11 Notice Period Table 30						



Table 12 T	iming Period for completion of work	32		
Table 13 T	Table 13 Transaction table			
Table 14 S	ervice Order Transaction	52		
Table 15 E	usiness Acceptance Rejection data	54		
Table 16 E	Table 16 Business Event Codes			
FIGURE	S			
Figure 1	Service Orders	10		
Figure 2	Service Paperwork Timing Points	18		
Figure 3	Timing Overview	27		
Figure 4	Timing for completion of work			



1. INTRODUCTION

1.1. Purpose and Scope

- (a) This B2B Procedure: Service Order Process (Procedure) is *published* by AEMO in accordance with clause 7.17.3 of the NER, and specifies the Service Order communication and transaction data.
- (b) This Procedure has effect only for the purposes set out in the NER, NERR and jurisdictional codes. The NER, NERR, jurisdictional codes and National Electricity Law prevail over this Procedure to the extent of any inconsistency.
- (c) This Procedure defines standard process and transaction data requirements, which enables Participants to request defined services ("Service Orders") and to receive confirmation that the work will or will not be undertaken (or attempted) and subsequently that the work has or has not been completed as requested using a consistently understood process and transactions.

1.2. Definitions and Interpretation

- (a) The Retail Electricity Market Procedure Glossary and Framework:
 - (i) is incorporated into and forms part of this Procedure; and
 - (ii) should be read with this Procedure.
- (b) In the event of any inconsistency between this Procedure and the B2B Procedure: Technical Delivery Specification for B2B Procedures, unless this Procedure provides otherwise, the relevant B2B Technical Procedure shall prevail to the extent of the inconsistency.
- (c) In some instances certain B2B communications can only be initiated by a nominated role in the NEM and therefore have been specified in this Procedure.
- (d) All times (related to the conduct of the work) refer to the local time for the Site (where the work requested is to be carried out). Local time is inclusive of daylight saving time changes.

1.3. Related Documents

Table 1 Related Documents

	Title	Location
Retail Electricity Market Procedures – Glossary and Framework		http://www.aemo.com.au/Electricity/National-Electricity-Market- NEM/Retail-and-metering/Glossary-and-Framework
	B2B Procedure: Technical Delivery Specifications	http://www.aemo.com.au/Electricity/National-Electricity-Market- NEM/Retail-and-metering/Business-to-business-procedures
	B2B Procedure: One Way Notification	http://www.aemo.com.au/Electricity/National-Electricity-Market- NEM/Retail-and-metering/Business-to-business-procedures
	B2B Procedure: Meter Data Process	http://www.aemo.com.au/Electricity/National-Electricity-Market- NEM/Retail-and-metering/Business-to-business-procedures
	B2B Procedure: Customer and Site Details Notification Process	http://www.aemo.com.au/Electricity/National-Electricity-Market- NEM/Retail-and-metering/Business-to-business-procedures
	MDFF Specification NEM12, NEM13	http://www.aemo.com.au/Electricity/National-Electricity-Market- NEM/Retail-and-metering/Metering-procedures-guidelines-and- processes
	B2B Guide	http://www.aemo.com.au/Electricity/National-Electricity-Market- NEM/Retail-and-metering/Business-to-business-procedures

1.4. Exclusions

- (a) This Procedure does not apply to:
 - (i) requests for network augmentation;





- (ii) automated / electronic Service Order status requests;
- (iii) any updates to MSATS that may be required during any of these Service Order processes;
- (iv) the technical infrastructure and delivery mechanism allowing Participants to send and receive Service Order transactions; or
- (v) the reporting of faults and emergencies;
- (vi) Market Settlement and Transfer Solution (MSATS).

1.5. Guidance Reference Notes

- (a) This document contains Guidance Notes that provides the reader with a reference point where an obligation for services is provided in the NEM.
- (b) A number of timing requirements that represent common industry practice have also been included. These timings are not associated with the communication of B2B transactions, but have been included as good industry practice and/or to support Participants in meeting obligations arising from other instruments, but do not have a head of power and are not enforceable.
- (c) Guidance Notes are indicated by the use of [Guidance Note #] at the commencement of the clause in this procedure and highlighted in grey.
- (d) The table below lists the document or documents for reference.

Table 2 Guidance Notes

Reference	Document Name
[Guidance Note 1]	This is an accepted or common industry practice that does not have a direct reference to a specific legal or jurisdictional requirement.
[Guidance Note 2]	National Energy Retail Rules (NERR)
[Guidance Note 3]	Service Level Procedure Metering Data Provider Services
[Guidance Note 4]	National Electricity Rule (NER)
[Guidance Note 5]	Essential Services Commission (ESC) Electricity Distribution Code (Victoria)
[Guidance Note 6]	Service Level Procedure Metering Provider Services
[Guidance Note 7]	Victorian Electricity Distributors Service & Installation Rules
[Guidance Note 8]	SA Power Networks Service & Installation Rules
[Guidance Note 9]	Electricity Distribution Network Code (Queensland)
[Guidance Note 10]	Metrology Procedures – Part A and Part B
[Guidance Note 11]	Electricity Distribution Code (South Australia)

2. BUSINESS COMMUNICATION PROCESS

2.1. Process Overview

- (a) Table 3 describes each Service Order type and related subtypes to be used where the required type of work at a *connection point* or *metering point* is known and covered by the available codes.
- (b) The use of *ServiceOrderType* and *ServiceOrderSubType* combination must be applied as identified in the table below.



Table 3 Service	Order Types and Subty	pes	
Service Order Type	Service Order Sub Type	Description	Description of use
Supply Service Works	Allocate NMI	The Initiator requests a <i>NMI</i> for a Site.	Used where the <i>retailer</i> wants the Site registered in MSATS with <i>retailer</i> as the current FRMP at the time of <i>NMI</i> allocation.
Supply Service Works	Tariff Change	DNSP is requested to change the Network Tariff.	This is used where the Initiator wishes to change the tariff. Where a <i>meter</i> is required to be reconfigured, a Metering Service Works – Meter Reconfiguration SO should be raised.
Supply Service Works	Supply Alteration	DNSP is requested to alter the <i>supply</i> . It does not include new <i>supply</i> connections and <i>supply</i> abolishment.	Examples of use: • Increasing <i>supply</i> from 1 phase to 3 phase. • Relocation of the service line not involving a change of <i>NMI</i> .
Supply Service Works	Supply Abolishment		For example, where a building is to be demolished and a <i>supply</i> is no longer required or <i>supply</i> to the <i>NMI</i> is no longe required at the customer's premise. Note: A De-energisation request is not required unless it is to occur prior to the <i>supply</i> abolishment.
Supply Service Works	Establish Temporary Supply	DNSP is requested to arrange a new physical connection to a temporary connection point.	Where a customer wants to establish temporary <i>supply</i> to a builders temporary <i>supply</i> pole at a construction Site.
Supply Service Works	Establish Temporary in Permanent	DNSP is requested to arrange a new physical connection to a temporary connection point that will convert to the permanent location after building construction.	Where a customer wants to establish temporary <i>supply</i> to a construction Site and when completed will remain as the permanent <i>supply</i> .
Supply Service Works	Establish Permanent Supply	DNSP is requested to arrange a new physical connection.	Where a customer wants to establish a new permanent <i>supply</i> at a connection point.
Supply Service Works	Temporary Isolation	DNSP is requested to temporarily isolate (disconnect) <i>supply</i> at a <i>supply</i> point for a limited time, usually just for the day.	Where <i>supply</i> at a connection point requires isolation for a limited time without the need for a Re-energisation. For example where a service line needs to be dropped and reconnected within a short period of time. A separate De-energisation request (for <i>supply</i> isolation or disconnection at pole top, pillar box or pit) is not required. Where <i>supply</i> isolation extends beyond 24 hours, a follow up Re-energisation Service Order to the DNSP is required to reconnect the <i>supply</i> .
Supply Service Works	Temporary Isolation- Group Supply	DNSP is requested to temporarily isolate (disconnect) <i>supply</i> where multiple <i>NMIs</i> are connected to a <i>supply</i> point,	E.g. needing to isolate <i>supply</i> to an apartment block for a limited time, usually just for the day.
Re-energisation	After Disconnection For Non-Payment	A re-energisation after disconnection as part of a non-payment process.	
Re-energisation	Remote	Where the initiator requires re- energisation not requiring a physical visit to the customer's premises.	 Examples: Customer is moving into a premises. Customer has previously requested that <i>supply</i> be temporarily de- energised and now wishes the <i>supply</i> restored.
Re-energisation	Retrospective Move-in	When a move-in reading is required for an already Energised Site.	



Service Order Type	Service Order Sub Type	Description	Description of use
Re-energisation	New Reading Required	Where a Retailer wants a reading taken, rather than a deemed <i>Meter Reading</i> for a manually read <i>meter</i> .	
Re-energisation	Physical Visit	Where the initiator requires Re- energisation requiring a physical visit to the customer's premises.	
Re-energisation	Move-in	When an energisation and reading is required.	
Re-energisation	Recipient Discretion	The Recipient will re-energise the Site in the most efficient manner at the Recipient's discretion.	Where standard practice applies.
De-energisation	Disconnect at Pillar-Box Pit Or Pole-Top	A physical disconnection of the service mains at the connection to the network.	
De-energisation	Remove Fuse	The Initiator requires the physical removal of the <i>supply</i> fuse.	
De-energisation	Remote	Where the Initiator requires de- energisation not requiring a physical visit to the customer's premises.	
De-energisation	Local Meter Disconnection	Attend Site and disconnect at the <i>meter</i> , by either isolating the <i>meter</i> point itself, opening the contactors or removing tails from the <i>meter</i> terminal.	
De-energisation	Recipient Discretion	The Recipient will de-energise the Site in the most efficient manner at the Recipient's discretion.	Where standard practice applies.
Special Read	Check Read	Where there is a reported error in the <i>Meter Reading</i> .	Used to check the accuracy of the Meter Reading only. For example, used to obtain a Special Read (rather than a scheduled read) arises where an out of cycle reading is required.
Special Read	Final Read		Used when a reading is required for preparing a final bill for the Customer.
Special Read	<blank></blank>	Where a Special Read Service Order is raised and is not a Check Read or Final Read a Special Read Service Order with no Service Order Sub type is permitted.	E.g. used for transfers and move ins.
Metering Service Works	Exchange Meter	The Initiator requires an exchange of one or more <i>meters</i> .	Examples:Change a single phase <i>meter</i> into a multi-phase <i>meter</i>.Meter Churn.
Metering Service Works	Install Meter	The Initiator requires the installation of one or more <i>meters</i> .	
Metering Service Works	Move Meter	The Initiator requires the relocation of one or more <i>meters</i> .	For example, to facilitate building works at a Site, but not decommission the <i>NM</i>
Metering Service Works	Meter Reconfiguration	The Initiator requires the reconfiguration or reprogramming of the <i>metering installation</i> .	Usually required when a Retailer needs to change tariff. Examples include: • Changing the hours of application of different registers (peak and off-peak) • Turn on/off off-peak registers. • Off-peak conversion (change from on off-peak Controlled Load tariff to another). • Installation of solar.



Service Order Type Description of use Service Order Sub Type Description Metering Service Works Meter Investigation-The Initiator requires an investigation Examples: Inspect of a metering installation. A need to investigate a can arise where: The Initiator must provide additional • A Customer raises a request with information in the special instruction field where a Service Order Sub their Retailer to investigate a meter fault; or Type of Meter Investigation-Inspect or 'Meter Investigation-Test is used. The Retailer has grounds to proceed with an investigation. Metering Service Works Meter Investigation- A Customer believes there is a problem with the *metering installation*. A Retailer may request an investigation for example, on the grounds of Meter Test suspected fraud/tampering or consistently abnormal *meter* readings. Metering Service Works Remove Meter The removal of one or more meters Remove redundant meters. A Remove Meter used to remove the last meter on Site should be accompanied with a Supply Abolishment sent to the DNSP. is required. Metering Service Works Install Controlled Load The Initiator requires the installation Installation of a controlled load. For of Controlled Load equipment. example, hot water, pool pump. Metering Service Works Change Timeswitch The Initiator requires a change to Example: Change of timeswitch settings for daylight savings. settings timeswitch settings. Device seal missing and requires replacement. Metering Service Works Reseal Device The Initiator requires a service not covered by one of the above Service Orders and the use of this transaction is covered by a bilateral This Service Order type can only be used when a bilateral agreement exists. Miscellaneous <Blank> agreement. A Service Order Sub Type is not to be provided for Miscellaneous Service Orders.

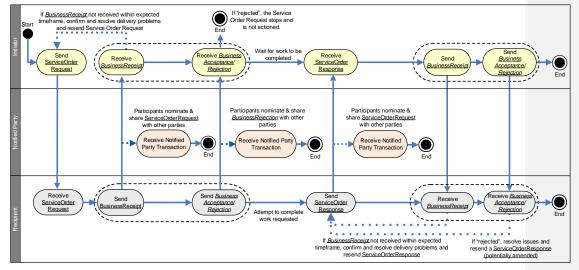




2.1.1. Communication Process Diagram

(a) Figure 1 illustrates the high-level communication process flow for Service Orders.

Figure 1 Service Orders



2.2. General Principles

- (a) A <u>ServiceOrderRequest</u> is raised by the Initiator.
- (b) [Guidance Note 4] A prospective Retailer is only permitted to send the following ServiceOrderRequest:
 - (i) Supply Service Works with a *ServiceOrderSubType* of Allocate NMI, Establish Temporary Supply, Establish Temporary in Permanent, Establish Permanent Supply;
 - (ii) Special Read (excluding ones with a ServiceOrderSubType of "Check Read");
 - (iii) Re-energisation;
 - Metering Service Works <u>ServiceOrderRequest</u>, with a <u>ServiceOrderSubType</u> of Install Meter, Exchange Meter;
 - (v) Miscellaneous.
- (c) [Guidance Note 4] A previous Retailer for a NMI that is the subject of the <u>ServiceOrderRequest</u> is only permitted to raise a Metering Service Works (with ServiceOrderSubType of Meter Investigation – Inspect and Test), or Special Read (with ServiceOrderSubType of "Check Read") <u>ServiceOrderRequest.</u>
- (d) If a DNSP is the MC for the *NMI*, then the Initiator must send any <u>ServiceOrderRequest</u> to the DNSP. If the DNSP is not the MC for the *NMI*, then the Initiator must send any <u>ServiceOrderRequest</u> to the appropriate Participant responsible for the required service.
- (e) If the Recipient rejects the <u>ServiceOrderRequest</u>, the Initiator may seek further clarification from the Recipient or dispute the rejection. Where the Recipient has inappropriately rejected the <u>ServiceOrderRequest</u>, the Initiator must raise a replacement <u>ServiceOrderRequest</u> if they still

Page 10 of 54





require the work to be done. Where the Initiator raises a replacement <u>ServiceOrderRequest</u>, the Initiator must:

- Agree with the Recipient that the Initiator may issue a replacement <u>ServiceOrderRequest</u> with an *ActionType* of "Replace";
- (ii) Use a new ServiceOrderID value;
- (iii) Include the *ServiceOrderID* value of the rejected <u>ServiceOrderRequest</u> in the *SpecialInstructions* field; and
- (iv) Include details of Notified Parties (as appropriate where Notified Party is used).
- (f) [Guidance Note 1] Where a <u>ServiceOrderRequest</u> requires a Site visit and the *meter* is a Type 6 *meter*, then the requested work will always require the taking of a *Meter Reading*.
- (g) The Recipient must send a <u>ServiceOrderResponse</u> with details of the status of the requested work.
- (h) If the Recipient issues a <u>ServiceOrderResponse</u> with a <u>ServiceOrderStatus</u> of "Partially Completed" or "Not Completed" and the Initiator:
 - (i) Is satisfied with the outcome, send a *BusinessAcceptance/Rejection* of Accept;
 - Requires the work to be completed, raise a new <u>ServiceOrderRequest</u> (with a new ServiceOrderID);
 - (iii) Considers that incomplete or incorrect information has been provided in the <u>ServiceOrderResponse</u>, the Initiator must send the Recipient a <u>BusinessAcceptance/Rejection</u> transaction of Reject.
- (i) The final step of the process is when the Initiator sends the Recipient a <u>BusinessAcceptance/Rejection</u> transaction to the <u>ServiceOrderResponse</u>.
- (j) [Guidance Note 1] Appointments for Service Orders are only supported where the relevant parties have a bilateral agreement.
 - (i) Where required, the CustomersPreferredDateAndTime in the <u>ServiceOrderRequest</u> should be used to confirm an Appointment as agreed between the Initiator and Recipient and must include an AppointmentReference.
- (k) [Guidance Note 1] The Initiator must have agreement from the party nominated as the coordinating party prior to raising the <u>ServiceOrderRequest</u>.

2.3. Notified Party

- (a) The Service Order Procedures contains the concept of a Notified Party as part of the Service Order process. The aim is to notify related parties who are not involved directly in the provision of the requested service, and provide visibility of activities undertaken by a Recipient prior to commencement and at completion of any request. The use of Notified Party is not mandatory, the following clauses apply to those who choose to notify Notified Parties using B2B.
- (b) Notifications in the form of a <u>NotifiedParty</u> transaction, are for information purposes only; no action is required of the Notified Party apart from acknowledging the transaction.
- (c) The Initiator must identify and include details of Notified Parties using the NotifiedPartyID in the <u>ServiceOrderRequest</u>, unless the Initiator has elected to manage notifications to Notified Parties separately by issuing a <u>NotifiedParty</u> One Way Notification transaction.
- (d) If the Initiator has elected to manage notifications to Notified Parties separately, they must not populate the NotifiedPartyID in the <u>ServiceOrderRequest</u>.
- (e) The Initiator must notify Notified Party/s on:
 - (i) Receipt of a positive <u>BusinessReceipt</u> for a <u>ServiceOrderRequest</u> from a Recipient;

Page 11 of 54





- (ii) Receipt of a negative <u>BusinessAcceptance/Rejection</u> for a <u>ServiceOrderRequest</u> from a Recipient;
- (iii) Receipt of a <u>ServiceOrderResponse</u> from a Recipient.
- (f) Notifications to Notified Parties are not required for Service Orders with an *ActionType* of Cancel.
- (g) The Recipient of a <u>ServiceOrderRequest</u> cannot be the Notified Party for the same <u>ServiceOrderRequest</u>.
- (h) Upon receipt of a <u>NotifiedParty</u> transaction, a Notified Party must acknowledge receipt using a <u>BusinessReceipt</u>.
- (i) The Notified Party must only reject a <u>NotifiedParty</u> transaction by sending a negative <u>BusinessAcceptance/Rejection</u> if they do not have an association with the <u>NMI</u> identified in the <u>NotifiedParty</u> transaction.
- (j) If an Initiator receives a <u>NotifiedParty</u> transaction with <u>NotificationStatus</u> 'Rejected by Notified Party', the Initiator must identify the correct Notified Party and send a <u>NotifiedParty</u> transaction with the correct Participant ID, along with the latest payload information related to the <u>ServiceOrderRequest</u>.
- (k) If the Initiator has elected to manage notifications to Notified Parties separately, and receives a negative <u>BusinessAcceptance/Rejection</u> from a Notified Party, the Initiator must identify the correct Notified Party and send a <u>NotifiedParty</u> transaction with the correct Participant ID, along with the latest payload information related to the <u>ServiceOrderRequest</u>. Any subsequent <u>NotifiedParty</u> transactions must be sent to the correct Notified Party/s.
- (I) Refer to the B2B Procedure Technical Delivery Specification for further information on Notified Parties and message/transaction acknowledgement patterns.
- (m) Refer to the B2B Procedure One Way Notification Process for transaction data requirements of the <u>NotifiedParty</u> transaction.
- (n) Further information on the suggested Notified Parties for each B2B Communication is available in the B2B Guide.

2.4. Acknowledging Receipt of the ServiceOrderRequest

- (a) Upon receipt of a <u>ServiceOrderRequest</u>, a Recipient must acknowledge receipt of the <u>ServiceOrderRequest</u> using a <u>BusinessReceipt</u>. This indicates that the Service Order has been received and is readable by the Recipient.
- (b) The Recipient must send a <u>BusinessAcceptance/Rejection</u> to the Initiator acknowledging whether the <u>ServiceOrderRequest</u> has been validated by the Recipient and is understood and accepted by the Recipient, or rejected.
- (c) A <u>BusinessAcceptance/Rejection</u> with a Business Event of 'Accept' indicates that the Recipient reasonably believes it will be able to complete the work specified in the <u>ServiceOrderRequest</u> within the required timeframe.
- (d) Reasons for a rejection or validation errors must be advised to the Initiator using the EventCodes detailed in Table 16 <u>BusinessAcceptance/Rejection</u>.
- (e) Where the Initiator receives a <u>BusinessAcceptance/Rejection</u> transaction indicating that there were validation errors, the Initiator should address any issues and, if necessary, submit a new <u>ServiceOrderRequest</u> with a new <u>ServiceOrderID</u>. In this situation the Initiator must not issue a "Cancel" <u>ServiceOrderRequest</u> to the Recipient for the original (invalid) <u>ServiceOrderRequest</u>.
- (f) Where the Initiator does not receive a <u>BusinessAcceptance/Rejection</u> from the Recipient, the Initiator should investigate the failure of the delivery and notify the Recipient if the problem is deemed to lie with the Recipient.

2.5. Service Orders Requiring Customer Consultation



- (a) In order to complete the work requested by the Initiator, there are some instances where the Recipient may need to consult directly with the Customer. These situations tend to arise, for example, in De-energisations/Re-energisations or temporary disconnections for large business/commercial/industrial Customers.
- (b) Where the Initiator requests the Recipient to consult with the Customer to make arrangements for the completion of the work requested, the Initiator must:
 - Use the value of "Yes" in CustomerConsultationRequired and must provide the reason for the need to consult the Customer in SpecialInstructions of the <u>ServiceOrderRequest</u>.
 - (ii) Only use the value of "Yes" in *CustomerConsultationRequired* where the Initiator reasonably believes that customer consultation is required for the successful completion of the requested work.
 - (iii) Have previously advised the Customer that the Service Order Recipient will contact the Customer.
 - (iv) Complete the ContactName and ContactTelephoneNumber fields in the <u>ServiceOrderRequest</u>.
- (c) [Guidance Note 1] The Recipient must use reasonable endeavours to consult with the Customer to make arrangements for the completion of the work requested where the Initiator has provided a value of "Yes" in *CustomerConsultationRequired*.
- (d) [Guidance Note1] In discussions between the Recipient and the Customer, the nature of the work requested must not be changed without obtaining the consent of the Initiator. Where the nature of the work changes, the Recipient must advise the Initiator and reach agreement regarding the resolution of the change in the scope of work (for example, the Initiator may need to cancel the original <u>ServiceOrderRequest</u> and issue a new one).

2.6. Scheduled Date and Customer Preferred Date and Time

- (a) The following apply to the ScheduledDate and CustomerPreferredDateAndTime fields on a <u>ServiceOrderRequest:</u>
 - (i) Where only the *ScheduledDate* field is completed:
 - (A) The Initiator must not put a retrospective date in the ScheduledDate field.
 - (B) If a retrospective date is received in the ScheduledDate field, the Recipient must provide the Initiator with a <u>BusinessAcceptance/Rejection</u> with a rejection message of 'Invalid data. Details provided in the Explanation.'
 - (ii) Where both the *ScheduledDate* and *CustomerPreferredDateAndTime* fields are completed:
 - (A) The Initiator must not put a retrospective date in the ScheduledDate field.
 - (B) If a retrospective date is received in the ScheduledDate field the Recipient must provide the Initiator with a <u>BusinessAcceptance/Rejection</u> with a rejection message of 'Invalid data. Details provided in the Explanation.'
 - (C) The date specified by the Initiator in the ScheduledDate and CustomerPreferredDateAndTime fields must be the same except as allowed in 2.6(c)(i)(B) and 2.6(c)(i)(C) in which case only the CustomerPreferredDateAndTime can be retrospective.
 - (D) If a retrospective CustomerPreferredDateAndTime is provided otherwise than in accordance with 2.6(c)(i)(B) or 2.6(c)(i)(C), the Recipient must reject the <u>ServiceOrderRequest</u> with a rejection message of 'Invalid data. Details provided in the Explanation.'
- (b) [Guidance Note 1] The Recipient must use reasonable endeavours to complete the work requested and accepted on or after the *ScheduledDate* included in the <u>ServiceOrderRequest</u>, and

Page 13 of 54



within the Required Timeframe from this *ScheduledDate* or in the case of an appointment, agreed by the Initiator and Recipient, on the *ScheduledDate*.

(c) Where the CustomerPreferredDateAndTime is provided in accordance with 2.6.(a)(ii)

- (i) The CustomerPreferredDateAndTime should represent
 - (A) The Customer's preference, as agreed with the Initiator, which becomes the ScheduledDate for the Service Order, or
 - (B) A date and time, agreed between the Initiator and Recipient to support exceptional Service Order requests (e.g. Re-energisation on a weekend with the <u>ServiceOrderRequest</u> sent the following Monday). Such requests must include details of the agreement in the *SpecialInstructions* field and have the same *ServiceOrderID* quoted by the Initiator to the Recipient by phone. In this instance, the *CustomerPreferredDateAndTime* is the date agreed by both parties for the work to be completed; or
 - (C) Where a Customer advises the Initiator they have already moved into the Site and the Site is energised (left energised or energised by the Customer), if the Initiator requires a move-in reading the Initiator may raise a Re-energisation <u>ServiceOrderRequest</u> with a ServiceOrdersubType of "Retrospective Move-in", a CustomerPreferredDateAndTime that matches the move-in date, and a prospective ScheduledDate.
 [Guidance Note 10] The Recipient will provide a meter reading in accordance with the Metrology Procedure, undertaking field work if necessary.
 - (ii) If the CustomerPreferredDateAndTime and ScheduledDate are not the same date, except as permitted in 2.6(c)(i)(B) and 2.6(c)(i)(C), the Recipient must provide the Initiator with a <u>BusinessAcceptance/Rejection</u> with a rejection message of 'Invalid data. Details provided in the Explanation'.
 - (iii) If the CustomerPreferredDateAndTime is not reflected by the ServiceTime, the Recipient must provide the Initiator with a <u>BusinessAcceptance/Rejection</u> with a rejection message of 'Invalid data. Details provided in the Explanation'
- (d) [Guidance Note 1] The ScheduledDate must not be more than 100 calendar days in the future.

2.7. Where work will not be completed within the Required Timeframe

- (a) The term 'Required Timeframe' refers to the timeframes required for the completion of Service Order activities. See Section 3.3.3 of this Procedure.
- (b) Subject to specific provisions detailed in 3.3.3, the Required Timeframe is deemed to start from the *ScheduledDate*.
- (c) Where a Recipient and Customer agree an alternative timeframe (other than the Required Timeframe) for the completion of requested work, this arrangement takes precedence over any *ScheduledDate* or *CustomerPreferredDateAndTime*. The Recipient must inform the Initiator of the agreed alternative timeframe by an appropriate message in the *SpecialNotes* field of the <u>ServiceOrderResponse</u>.
- (d) [Guidance Note 1] Where the Recipient is unable to complete the requested work within the Required Timeframe (from the *ScheduledDate*), the Recipient should contact¹ the Initiator as soon as reasonably practicable to negotiate a new date. This situation may arise:
 - (i) When the Recipient first receives the <u>ServiceOrderRequest</u> and has an issue with the *ScheduledDate* requested by the Initiator; or

Page 14 of 54

¹ The Initiator may choose to use email to confirm telephone arrangements





- (ii) If unforeseen circumstances arise during the scheduling or completion of the work which may impact on completion of the work within the Required Timeframe of the ScheduledDate.
 (e) [Guidance Note1] If the Recipient becomes aware of an inability to meet the Required Timeframe then, prior to sending a <u>BusinessAcceptance/Rejection</u>, the Recipient should contact the Initiator to negotiate an acceptable date and confirm any arrangements via the <u>BusinessAcceptance/Rejection</u>. An example would be where the Recipient needs to make special arrangements for a large or complex Site.
 (f) If the Recipient becomes aware of an inability to meet the Required Timeframe after sending a <u>BusinessAcceptance/Rejection</u>:
 - (i) [Guidance Note 1] The Recipient should contact the Initiator to negotiate an acceptable date and confirm any arrangements via email; and
 - (ii) The Initiator will either:
 - (A) Note the change and update their systems accordingly, leaving the <u>ServiceOrderRequest</u> unchanged; or
 - (B) Wait until the Recipient sends a <u>ServiceOrderResponse</u>, then raise a new <u>ServiceOrderRequest</u> if necessary.
 - (iii) If the ServiceOrderStatus is 'Partially Completed' or 'Not Completed', the Initiator may issue a new <u>ServiceOrderRequest</u> with amended details.
- (g) [Guidance Note 1] Where a CustomerPreferredDateAndTime has been agreed (with an AppointmentReference) and the Appointment cannot be met, the Recipient should contact the Initiator to negotiate an acceptable alternative date (i.e. a new CustomerPreferredDateAndTime).
 - (i) [Guidance Note 1] In this instance, if the Initiator does not cancel and re-issue the <u>ServiceOrderRequest</u>, the Initiator must confirm any revised Appointment details with the Recipient by email.

2.8. Delivery Priorities

(a) High Priority' ServiceOrderRequests are defined as same day or next day Re-energisations or cancellations of same day Re-energisations or De-energisations.

2.9. Raising a ServiceOrderResponse

- (a) The Recipient must send a <u>ServiceOrderResponse</u> to the Initiator with details of the status of the work specified in the <u>ServiceOrderRequest</u> using <u>ServiceOrderStatus</u> and <u>ExceptionCode</u>.
- (b) The Initiator must acknowledge receipt of the <u>ServiceOrderResponse</u> using a <u>BusinessReceipt</u> transaction. This acknowledges that the <u>ServiceOrderResponse</u> has been received.
- (c) The Initiator must send a <u>BusinessAcceptance/Rejection</u> acknowledging whether the <u>ServiceOrderResponse</u> has been validated and is understood and accepted by the Initiator.

2.10. Use of Status, Exception and Product Codes in ServiceOrderResponses

- (a) The ServiceOrderStatus reflects whether the work requested in a ServiceOrderRequest was:
 - (i) Completed If all aspects of the work requested are completed by the Recipient, the Recipient must use the Code of "Completed" in the ServiceOrderStatus. In this case, an ExceptionCode is not required.

Page 15 of 54



- (ii) Partially Completed If the Recipient has completed the primary work (described by the ServiceOrderType) but was unable to complete other associated activity, for example; obtain an Actual meter Reading, the Recipient must complete the ServiceOrderStatus as "Partially Completed". The Recipient must use an ExceptionCode to indicate the reason the work could not be completed.
- (iii) Not Completed If the primary work requested could not be completed, the Recipient must complete the ServiceOrderStatus as "Not Completed" and the reason for the work being incomplete must be indicated using an ExceptionCode.
- (b) The Recipient identifies any chargeable work by using one or more applicable ProductCodes.
- (c) Specific requirements apply to the use of the "Cost TBA" code as follows:
 - (i) The *ProductCode* "Cost TBA" must not be used for Re-energisation, De-energisation and Special Read <u>ServiceOrderRequests</u>; and
 - (ii) The ProductCode "Cost TBA" must only be used when the Service Order Recipient needs to do further investigation to determine what work was attempted or completed at the Site. This ProductCode must not be used as a default.
- (d) Where the work done by the Recipient does not match what was requested in the <u>ServiceOrderRequest</u>, the *ProductCode* must correspond to the actual work done, not what was requested. An example of this situation is where the Recipient reconciles concurrent Requests for the same *NMI* (refer 2.17).

2.11. Closing the Service Order Process

- (a) The Service Order process ends when:
 - The Initiator has confirmed acceptance of the <u>ServiceOrderResponse</u> with a <u>BusinessAcceptance/Rejection</u> indicating acceptance; or
 - (ii) The Initiator has rejected the <u>ServiceOrderResponse</u> (with a negative <u>BusinessAcceptance/Rejection</u>).

2.12. Cancelling a ServiceOrderRequest

- (a) The Initiator cannot cancel a <u>ServiceOrderRequest</u> after a <u>ServiceOrderResponse</u> has been received.
- (b) To cancel a <u>ServiceOrderRequest</u>, the Initiator must send a <u>ServiceOrderRequest</u> with the *ActionType* set to "Cancel" and must quote the *ServiceOrderID* of the <u>ServiceOrderRequest</u> to be cancelled.
- (c) If the Initiator needs to cancel a Service Order urgently, this must be communicated to the Recipient as soon as practicable. The Initiator must also send a "Cancel" <u>ServiceOrderRequest</u> on the same business day, unless otherwise agreed with the Recipient. On receipt of a "Cancel" <u>ServiceOrderRequest</u>:
 - (i) if the original <u>ServiceOrderRequest</u> has been delivered and a <u>BusinessAcceptance/Rejection</u> has not been sent by the Recipient, the Recipient will:
 - (A) accept both <u>ServiceOrderRequests;</u> and
 - (B) send a <u>ServiceOrderResponse</u> to the original <u>ServiceOrderRequest</u> with a status of "Not Completed" and an *ExceptionCode* of "Initiator Cancellation";
 - (ii) if the original <u>ServiceOrderRequest</u> has been received and accepted by the Recipient:
 - (A) If the <u>ServiceOrderRequest</u> has been completed or the Recipient is unable to cancel the field work, the Recipient will reject the "Cancel" <u>ServiceOrderRequest</u> with an *EventCode* indicating "Unable to Cancel <u>ServiceOrderRequest</u>. Requested work has commenced or is completed"; or





- (B) If the <u>ServiceOrderRequest</u> has already been cancelled or the Recipient can cancel the field work, the Recipient will accept the "Cancel" ServiceOrderRequest.
- (C) [Guidance Note 1] If the original <u>ServiceOrderRequest</u> has not been received as agreed between parties by the Recipient, the Recipient must wait for 30 minutes (to allow time for the associated "New" (or "Replace") <u>ServiceOrderRequest</u> to arrive).
 - (1) If the "New" (or "Replace") <u>ServiceOrderRequest</u> arrives:
 - (i) Accept the "New" (or "Replace") ServiceOrderRequest.
 - (ii) Accept the "Cancel" ServiceOrderRequest.
 - (iii) Provide a <u>ServiceOrderResponse</u> to the Service Order.
 - (2) If the "New" (or "Replace") <u>ServiceOrderRequest</u> has not arrived:
 - (i) Reject the "Cancel" <u>ServiceOrderRequest</u> with an *EventCode* indicating "Unable to Cancel, Original Request Not Received".
- (iii) If the original ("New" or "Replace") <u>ServiceOrderRequest</u> subsequently arrives, the Recipient will reject the Request using an *EventCode* indicating "Previous Cancellation Already Processed".

2.13. Updating a ServiceOrderRequest

(a) To change a <u>ServiceOrderRequest</u>, the Initiator cancels the original <u>ServiceOrderRequest</u> and issues a new one.

2.14. Service Paperwork

- (a) This Procedure does not remove the need for related paperwork for individual Service Order processes (such as electrical work request or a notice of work request)².
- (b) Where an individual Service Order process requires Service Paperwork, the following Service Order Transaction fields must be completed depending upon jurisdictional requirements:
 - (i) FormReference
 - (ii) FormNumber
 - (iii) SafetyCertificate
 - (iv) SafetyCertificateMethodSent
 - (v) MeteringSafetyCertificateID
 - (vi) MeteringSafetyCertificateMethodSent
- (c) Where Service Paperwork is required, the Initiator must ensure that:
 - If providing the Service Paperwork, the Service Paperwork number must be included in the FormNumber or the SafetyCertificateId field of the Service Order, as appropriate;
 - If the Service Paperwork is being sent separately, the ServiceOrderID must be clearly displayed on the Service Paperwork;
 - (iii) If Service Paperwork is to be provided directly to the Recipient by someone other than the Initiator, the Service Paperwork number is not required in the ServiceOrderRequest; or
 - (iv) When Service Paperwork is left on Site:
 - (A) The Initiator must include information on an alternative, agreed, method to provide the Service Paperwork; and

1 January 2021

Page 17 of 54

² Refer to Section 6.1.8.2 of the B2B Guide for additional information on common industry practices.





- (B) ServiceOrderID is not required on the Service Paperwork,
- (d) Where the Service Order is 'Rejected' or 'Not Completed' for reasons other than 'Missing Paperwork', the Initiator raises a subsequent <u>ServiceOrderRequest</u>:
 - (i) is not required to resend the Service Paperwork (e.g. the Recipient already has this paperwork); and
 - must populate the ServiceOrderID value of the rejected or not completed Service Order in the SpecialInstructions field of the replacement Service Order. (This will be used to cross reference with the Service Paperwork already provided).
- (e) Upon receipt of the <u>BusinessAcceptance/Rejection</u> of 'Accept' with a Business Event of "Documentation Required", the Initiator must provide the missing documentation to the Recipient as agreed.
- (f) After providing the <u>BusinessAcceptance/Rejection</u> of 'Accept' with a Business Event of "Documentation Required", if the Recipient has not received the required documentation within an agreed timeframe, the Recipient must send a <u>ServiceOrderResponse</u> with <u>ServiceOrderStatus</u> of 'Not Completed' and an <u>ExceptionCode</u> of 'Documentation Not Provided'.
- (g) Figure 2 illustrates the Timing Points for managing Service Orders requiring Service Paperwork and Table 4 defines the Timing Points:

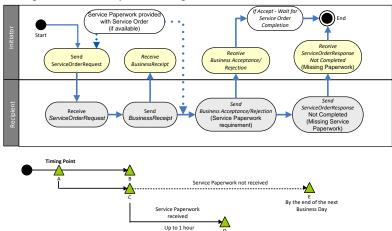


Figure 2 Service Paperwork Timing Points

Table 4 Timing Point Definitions

Timing Point	Definition
А	This is the timing point where the Initiator issues a ServiceOrderRequest to the Recipient.
В	This is the timing point where the Recipient sends a <u>BusinessReceipt</u> for the Service Order.
С	This is the timing point where the Recipient commences the required waiting period for Service Paperwork. Note: The Recipient can send a <u>BusinessAcceptance/Rejection</u> at any time within the hour when the paperwork is received (and reconciled to the Service Order) or is not required.





Timing Point	Definition
D	The timing point where the Initiator receives the <u>BusinessAcceptance/Rejection</u> of 'Accept'. Where the Service Paperwork is missing, this 'Accept' shall include a warning – Missing Paperwork.
	Following a BusinessAcceptance/Rejection of Warning, this timing point commences the agreed period in which the Initiator must provide the Recipient the necessary Service Paperwork.
E	The timing point where, the Recipient has still not received the necessary Service Paperwork. The Recipient must provide a <u>ServiceOrderResponse</u> with ServiceOrderStatus of 'Not Completed' and an <i>ExceptionCode</i> of "Documentation Not Provided".

2.15. Explanation of use of *ExceptionCodes*

ExceptionCodes must conform with the rules in Table 5 below.

Value	Definition	Used with ServiceOrderStatus
Customer On-Site	There is a Customer at Site and the Site was not de-energised.	Limited to a physical De-energisation <u>ServiceOrderRequests</u> with the status of 'Not Completed'. Not allowed for De-energisation <u>ServiceOrderRequests</u> with <i>ServiceOrderSubType</i> of "Remove Fuse" or "Pillar-Box, PitorPole-Top" and De- energisation Reason "Non-Payment (DNP)".
Customer Prevented	Customer prevented de-energisation.	Limited to a physical De-energisation <u>ServiceOrderRequests</u> with a status of 'Not Completed'.
Recipient Cancellation	Recipient cancellation. Details must be provided in SpecialNotes.	Not Completed.
Documentation Not Provided	Documentation required for the completion of the requested work has not been provided. Details must be provided in <i>SpecialNotes</i> .	Not Completed.
De-energisation Not Completed Due To A Re-energisation	De-energisation not completed due to a re- energisation for the same period.	Limited to a De-energisation <u>ServiceOrderRequests</u> with the status of 'Not Completed'.
Metering Problem	Metering problem preventing completion of Meter Reading.	Partially Completed.
Meter Reading Only Undertaken Due To Prior Re-energisation	A Meter Reading only was taken, rather than the requested de-energisation, due to a prior re- energisation.	Completed.
New Customer On-Site	Customer at Site who claims to be a new customer.	Limited to De-energisation <u>ServiceOrderRequests</u> only with a status of 'Not Completed'.
No Supply	Supply not available.	Not Completed.
Other	Other reasons. Details must be provided in SpecialNotes.	Not Completed, Partially Completed.
Reading Problem	Reading problem preventing completion of Meter Reading.	Partially Completed.
nitiator Cancellation	Initiator cancellation (any charges for work partially completed should be indicated in <i>ProductCodes</i>).	Not Completed.
Request Submitted By Another Initiator	Alternative Request received from another Participant.	Not Completed.
Sensitive Load	Sensitive load and did not de-energise.	Limited to De-energisation <u>ServiceOrderRequests</u> with a status of 'Not Completed'.
Life Support	Life Support Customer and did not de-energise.	Limited to De-energisation <u>ServiceOrderRequests</u> with a status of 'Not Completed'.
Jnable To Access	Unable to gain access to complete work.	Not Completed.
No Comms	Recipient unable to contact a remotely controlled device.	ServiceOrderRequests with the status of 'Not Completed'.



us

Value	Definition	Used with ServiceOrderStatus
Unknown Connection Status	Recipient unable to determine connection status of a remotely controlled device.	ServiceOrderRequests with the status of 'Not Completed'.
Unknown Load	The Site draws a significant <i>load</i> when re- energised and the Customer is not present. The Site was not left re-energised for safety reasons.	Not Completed.
Meter Not Retrieved	Used in conjunction with a response to a Service Order Abolishment by a DNSP.	Limited to a Service Order Abolishment with the statu of Partially Completed to indicate <i>Supply</i> was abolished, but the <i>meter</i> was unable to be recovered
Unsafe	Unsafe to complete work.	Not Completed.
Site Already Energised	Customer Site is energised at the time of the ServiceOrderRequest.	Not Completed.
Shared Supply Point	Unable to perform the requested work because the disconnection point is common with other customers.	Not Completed.
Tariff Change Not Approved	Request for a tariff change is not approved.	Not Completed.
Metering not compatible with proposed Tariff Change	The Recipient is not able to complete the request due to the <i>meter</i> not being compatible proposed tariff.	Not Completed.
Inadequate infrastructure	Where significant work is required to provide supply work to the customer and no customer contact has been made to the Distributor.	Not Completed.

2.16. Specific Service Order Requirements

2.16.1. Allocate NMI

- (a) This Service Order sub type must be used for a Site where the Retailer wants the Site registered in MSATS with them at the time of *NMI* creation.
- (b) By submitting the <u>ServiceOrderRequest</u>, the Retailer confirms they expect to be the Customer's Retailer as at the time of energisation.
- (c) On receipt of an Allocate NMI <u>ServiceOrderRequest</u>, the DNSP must allocate a *NMI* and issue it to the Retailer using a <u>ServiceOrderResponse</u>.
 [Guidance Note 1] The DNSP must populate the Retailer who has issued the Allocate NMI <u>ServiceOrderRequest</u> as the FRMP in MSATS. The Retailer must not object to being allocated as the FRMP where they have lodged the <u>ServiceOrderRequest</u>.
- (d) Where a DNSP receives an Allocate NMI <u>ServiceOrderRequest</u> for a Site that a *NMI* has already been allocated, the DNSP must send a <u>BusinessAcceptance/Rejection</u> with a rejection message of "*NMI* already allocated for this address".
- (e) [Guidance Note 1] In those Jurisdictions where Paperwork is required the Retailer and DNSP must ensure that all necessary paperwork is available and completed in order to progress and complete the Allocate NMI. The <u>ServiceOrderRequest</u> does not replace the need for paperwork.
- (f) A Retailer and an Embedded Network Manager can agree to use the Allocate NMI transaction for the purposes of B2B communications. If the Retailer and Embedded Network Manager agree to use these B2B Procedures they must comply with all obligations in this procedure for Allocating a *NMI*.

2.16.2. Re-energisation

- (a) The Retailer must raise a <u>ServiceOrderRequest</u> to the appropriate party and use the ServiceOrderSubType to indicate the type of Re-energisation required.
- (b) The Recipient must not reject a Re-energisation ServiceOrderRequest if the Site is already energised. The Recipient must return the appropriate <u>ServiceOrderResponse</u> and where possible provide a *Meter Reading*.



- (c) Where a Retailer raises a <u>ServiceOrderRequest</u> to a DNSP, the following provisions apply;
 - (i) [Guidance Note 1] For Type 6 metered sites, if there is no requirement to visit the Site to perform the Re-energisation (e.g. Customer removes sticker and switches the main switch on), the DNSP may use the last actual read if it is less than 6 weeks prior to the move-in date, or such other period as otherwise permitted by jurisdictional regulations. This read must be provided to the Retailer and MSATS as if an actual read occurred on the move-in date.
 - (ii) [Guidance Note 1] In order to avoid delay in Customer re-energisations, DNSPs should reenergise upon receiving a <u>ServiceOrderRequest</u> irrespective of the transfer status in MSATS.
 - (iii) For after-hours Re-energisations,
 - (A) The Retailer must specify a ServiceTime of "Non-Business Hours" and must ensure the information in the SpecialInstructions field provides additional and specific information regarding the detail and reason for the "Non-Business Hours" request.
 - (B) [Guidance Note 1] The DNSP must take into account the value in the ServiceTime field when scheduling the <u>ServiceOrderRequest</u>.
 - (C) Indicates that the Retailer will accept any "Non-Business Hours" charges.
 - (D) Where the Retailer does not wish to pay an after-hours fee a ServiceTime of "Business Hours" should be used. This indicates that the Retailer will not accept after-hours charges and will accept a delay in service completion (within the bounds of agreed service levels) in preference to undertaking the work afterhours.
 - (E) Where the Retailer prefers the work to be undertaken within business hours but is willing to pay the after-hours fee where necessary in order to speed up completion, a *ServiceTime* of "Any Time" should be used. This indicates that the Retailer will accept after-hours charges if the work needs to be undertaken outside business hours.
 - (F) [Guidance Note 1] DNSPs may refuse to complete a Re-energisation where there is no access to the main switch, Retailers should provide suitable advice to the Customer regarding turning off the main switch(es) to ensure safety of the premises when re-energised.
 - (iv) [Guidance Note 7 and 8] In Victoria and South Australia, if a service has been off supply (de-energised) for more than 12 months, the SIRs (Service Installation Rules) require certified evidence that an installation is safe to reconnect; e.g. Electrical Certificate of Compliance (ECC) in SA, Certificate of Electrical Safety (CES), EWR or a letter that a safety check has been conducted by an electrical contractor. If this notification is not provided, the DNSP may reject the <u>ServiceOrderRequest</u>. This Service Order type has Service Paperwork requirements in some jurisdictions. See clause 2.13 for details regarding Service Paperwork processes.
 - (v) [Guidance Note 1] In SA, where a Customer advises the Retailer they have already moved into the Site, the Site is energised (left energised or energised by the Customer) and the Retailer requires a move-in reading from the DNSP, the Retailer must raise a Reenergisation <u>ServiceOrderRequest</u> with a *ServiceOrderSubType* of "New Reading Required". The DNSP will provide a *meter* reading in accordance with the Metrology Procedure, undertaking field work if necessary. Where this code is used, the *CustomerPreferredDateAndTime* must not be retrospective where the *meter* type is 6.



2.16.3. De-energisation

- (a) The Retailer must issue a <u>ServiceOrderRequest</u> to the appropriate party and use the ServiceOrderSubType to indicate the type of De-energisation required.
- (b) Where a Retailer issues the <u>ServiceOrderRequest</u> to the DNSP, the following provisions apply:
 - (i) [Guidance Note 1] When the DNSP has access to perform the De-energisation but reasonably believes that there is a valid reason the De-energisation should not take place, the DNSP may contact the Retailer by phone and (within reason) act upon the instructions provided by the Retailer.
 - (ii) Where payment is received by the Retailer before the <u>ServiceOrderResponse</u> is received, the Retailer must raise a cancellation <u>ServiceOrderRequest</u>, where the *ScheduledDate* is in the future. If urgent, the Retailer must communicate this to the DNSP immediately (e.g. by phone).
 - (iii) [Guidance Note 1] The DNSP must not accept payment of any kind on behalf of the current Retailer. If payment is offered or discussion/dispute eventuates the DNSP's Disconnecting Officer may contact the Current Retailer for direction whilst at the premises. The Officer, not the Customer, should make this call.
 - (iv) This Service Order type has Service Paperwork requirements in some Jurisdictions. See clause 2.14 for details regarding Service Paperwork processes.

2.16.4. Special Read

- (a) [Guidance Note 1] Where necessary, prospective Retailers must initiate the transfer into MSATS within 2 business days of (or as required by the CATS Procedure or jurisdiction regulations) the date a Special Read <u>ServiceOrderRequest</u> is sent (that is related to a transfer). Where a Special Read has already occurred, the prospective Retailer must still initiate a transfer request in MSATS within 2 business days.
- (b) A Recipient must ensure that a <u>ServiceOrderResponse</u> to a Special Read <u>ServiceOrderRequest</u> does not have a *ServiceOrderStatus* of "Partially Complete".

2.16.5. Supply Abolishment

(a) [Guidance Note 1] In South Australia, Victoria, and Tasmania, the Initiator ensures that all necessary paperwork, where available, is supplied to the DNSP in order to progress and complete the Supply Abolishment. The <u>ServiceOrderRequest</u> does not replace the need for the paperwork associated with a Supply Abolishment. This Service Order type has Service Paperwork requirements in some jurisdictions. See clause 2.14 for details regarding Service Paperwork processes.

2.17. Multiple Service Orders

- (a) The obligations under this clause apply to regulated businesses.
- (b) This section provides the business rules for the management of situations where multiple <u>ServiceOrderRequests</u> apply to a Site at, or close to, a point in time. The business rules are presented in a series of scenarios.
- (c) The multiple Service Order rules apply to any incomplete³ <u>ServiceOrderRequests</u> with *ScheduledDates* within a 5 business day period.

Page 22 of 54

³ Incomplete' means a ServiceOrderResponse has not been sent or the Recipient is unaware of the status of work that is currently in progress.





- (d) The key principles for the management of multiple Service Order situations are:
 - The Customer's interests take priority (i.e. ensuring power is turned on in a timely manner/ not disrupted).
 - (ii) Each Initiator must use reasonable endeavours to minimise sending multiple conflicting <u>ServiceOrderRequests</u> for a single *NMI*.
- (e) Where there is a physical Re-energisation and De-energisation received for the same NMI, the Recipient has the discretion to undertake a single meter reading. Scenarios 1-6, detailed in section 2.17.1.1, allow for this practice.
- (f) The scenarios, detailed in section 2.17.1.1, assume that the De-energisation <u>ServiceOrderRequest</u> has a *ConfirmedDe-energisation* value of "No".
 - Where the ConfirmedDe-energisation value is "Yes" in the De-energisation <u>ServiceOrderRequest</u>, the situation will be treated by the Recipient as an exception to the rules in this section; and
 - (ii) [Guidance Note1] The Recipient must contact the Prospective Retailer (Initiator), who has raised a Re-energisation Request to assist in the resolution of the situation.

2.17.1. Multiple Service Orders for Multiple Initiators

(a) In these scenarios, other Service Order Types that can be raised by a prospective Retailer (Initiator) and Re-energisations Service Orders are interchangeable. Where the multiple <u>ServiceOrderRequests</u> involve these other Service Order Types, the processes are the same as for Re-energisations and De-energisations.

Table 6 Multiple Service Order Scenarios

Scenario	1 st Request Received	2 nd Request Received	Description
1	De-energisation	Re-energisation	Re-energisation before De-energisation.
2	De-energisation	Re-energisation	Re-energisation date equals De-energisation date.
3	De-energisation	Re-energisation	Re-energisation after De-energisation.
4	Re-energisation	De-energisation	De-energisation before Re-energisation.
5	Re-energisation	De-energisation	De-energisation date equals Re-energisation date.
6	Re-energisation	De-energisation	De-energisation after Re-energisation.
7	Various (as per Table 7)	Various (as per Table 7)	Where two Service Orders are received and clarification is required from both parties.
8	Any Service Order	Matching Service Order	Multiple Service Orders of the same type in 5 day window.
9	Any Service Order	Any Service Order	Any other multiple <u>ServiceOrderRequest</u>

- (b) The following Table 7 summarises the scenarios that apply to specific combinations of <u>ServiceOrderRequests</u> raised by current and prospective Retailers (Initiator). The numbers in each cell indicate which scenario applies to the specific combination. An "x" means the Recipient will reject the <u>ServiceOrderRequest</u> from the prospective Retailer, irrespective of whether it is received first or second.
- (c) Table 7 applies specifically to the services performed by DNSP's or DNSP's in their role as Initial MC.
- (d) This table describes how a DNSP/Initial MC should treat consecutive Service Orders received from prospective Retailers and current Retailers that are scheduled for action within 5 business days.

1 January 2021

Page 23 of 54



(e) The transactions marked as "NA" are not applicable transactions for a DNSP following Metering Competition (they should be rejected).

Summary of the management of multiple Service Order and multiple Retailer situations

					/		/	/	/	/	/	/.	/.	/.	/.	/.	/.	/	/	/	/	//	/
			3	an Type an Type APM South	NONE	APN CON		APH S	NO NO	No No	\$ 3	alenne c	None of the series	NONS V	NOMS 1	None of the series	NOW N	sone al	or an	of the	/	seleneous ser	ine
			Ne Retail	en Type en Servi Ren Servi	9/.in	۶ (ince/	ine .	NO 1	ine/c	erillo c	er to	erilo c	entos/c	ento c	en c	ento c	entre/	erillo/	allor .	AND RE	\$ 05	
		Dec.	5	39/	Nº/	38			38	ono	ong	ono	ong	ong	omo	ong	ong	ong	S. A.S.	ondo	30/	Stare	
	থ	2	93	* 54	<u>`/s</u> `	×⁄ 9	×⁄ 9	<u>*/</u> s	34. M	<u>s</u> , 4	3r / M	sr 4	3r / M	2. 44	21/14	2 N	21/14	» / ~	70	5/3	2 11	2/	
								S															
								Supply)					÷								g		
				÷				P S					Test								llate		
				etc)				Group			SC		5								obr		
				emp				5			iti		Sec								Βif μ		
				Establish (Permanent/temp	±			Temporary Isolation (Incl.		bad	Change Timeswitch Settings		Meter Investigation(Inspect or Test)	ы.							- Ignore if populated		
				ane	mer	E		atior	-	qĽ	vitcl		tion	urat				S	S	s			
			=	eru	Supply Abolishment	Supply Alteration	g	sols	Exchange Meter	Install Controlled Load	Nes/		tiga	Meter Reconfiguration		ter	ice	Ŕ	SUBTYPE	SUBTYPES	ΡE		
		e	Allocate NMI	н Е	Abo	Alte	Tariff Change	_ ∑	Je V	ontr	Ē	Install Meter	vesi	eco.	eter	Remove Mete	Reseal Device	SUBTYPE	Ê	Ê	SUB TYPE		
		ž	ate	blis	1 A	1 A	τ,	por	ang	0 E	Jge	Σ	i li	Ř	Μe	ove	eal [SUI	SUI	SUI	SUE		
Ourset Datailas		Sub Type	lloc	sta	đ	dn	arif	em	xc	Ista	Chai	lsta	flete	flete	Move Meter	fem	sex	ALL	ALL	ALL	° NO		
Current Retailer Transaction Type	Sub Type	0,	٩	ш	0)	0)	-	-	ш	-	0	=	2	2	2	<u> </u>	Ľ.	~	۹.	4	-		
Supply Service Works	Allocate NMI		8	х	NA	х	х	х	х	х	х	х	NA	х	Х	х	х	х	NA	Х	NA		
Supply Service Works	Establish (Permanent/Temp Etc)		X	8	NA	7	7	7	7	7	7	7	NA	7	7	7	7	X	NA	X	NA		
Supply Service Works	Supply Abolishment		х	Х	NA	7	7	7	7	7	7	7	NA	7	7	7	7	7	NA	8	NA		
Supply Service Works	Supply Alteration		Х	Х	NA	7	7	7	7	7	7	7	NA	7	7	7	7	9	NA	9	NA		
Supply Service Works	Temporary Isolation (Incl.Group Supply)		Х	Х	NA	7	7	7	7	7	7	7	NA	7	7	7	7	9	NA	9	NA		
Supply Service Works	Tariff Change		х	Х	NA	7	7	7	7	7	7	7	NA	7	7	7	7	9	NA	9	NA		
Metering Service Works	Install Controlled Load		Х	Х	NA	7	7	7	7	7	7	7	NA	7	7	7	7	9	NA	9	NA		
Metering Service Works	Change Timeswitch Settings		х	Х	NA	7	7	7	7	7	7	7	NA	7	7	7	7	9	NA	9	NA		
Metering Service Works			NA	NA	NA	NA	NA	NA	NA	NA	NA	NA	NA	NA	NA	NA	NA	NA	NA	NA	NA		
Metering Service Works	-		NA	NA	NA	NA	NA	NA	NA	NA	NA	NA	NA	NA	NA	NA	NA	NA	NA	NA	NA		
Metering Service Works	Move Meter		Х	Х	NA	7	7	7	7	7	7	7	NA	7	7	7	7	9	NA	9	NA		
Metering Service Works	Remove Meter		Х	Х	NA	7	7	7	7	7	7	7	NA	7	7	7	7	9	NA	9	NA		
Metering Service Works			Х	Х	NA	7	7	7	7	7	7	7	NA	7	7	7	7	9	NA	9	NA		
Metering Service Works			Х	Х	NA	7	7	7	7	7	7	7	NA	7	7	7	7	9	NA	9	NA		
Metering Service Works			х	Х	NA	7	7	7	7	7	7	7	NA	7	7	7	7	9	NA	9	NA		
Re-energisation	ALL SUBTYPES		Х	Х	NA	7	7	7	7	7	7	7	NA	7	7	7	7	8	NA	9	NA		
De-energisation	ALL SUBTYPES	-	Х	Х	NA	7	7	7	7	7	7	7	NA	7	7	7	7	1-6	NA	9	NA		
Special Read	ALL SUBTYPES		Х	Х	NA	7	7	7	7	7	7	7	NA	7	7	7	7	9	NA	9	NA		
Miscellaneous Services	NO SUB TYPE - Ignore if populated		Х	Х	NA	7	7	7	7	7	7	7	NA	7	7	7	7	9	NA	9	NA		

Table 7 Service Order summary

2.17.1.1. Scenario Process Description - Scenarios 1 - 6

- (a) Upon receipt of a Re-energisation Request and a De-energisation Request, the Recipient will:
 - Accept the Re-energisation Request (having already accepted the De-energisation (i) Request).
 - (ii) If the Recipient can cancel the de-energisation fieldwork, the Recipient will send a "Not Completed" ServiceOrderResponse to the De-energisation Request with an ExceptionCode indicating "De-energisation Not Completed Due To A Re-energisation".
 - (A) If the Re-energisation field work associated with the Re-energisation Request is successful, the Recipient will
 - Send a "Completed" ServiceOrderResponse to the Re-energisation Request i. with a meter reading ProductCode.
 - (B) If the Re-energisation field work associated with the Re-energisation Request is not successful:

Page 24 of 54



- i. Send a "Not Completed" <u>ServiceOrderResponse</u> to the Re-energisation Request with an *ExceptionCode* indicating the reason.
- (iii) If the de-energisation fieldwork cannot be rationalised by the Recipient, the Recipient will:
 - (A) Undertake the necessary field work to ensure that the final status of the Site is energised;
 - (B) Send a <u>ServiceOrderResponse</u> to both <u>ServiceOrderRequests</u> to indicate the respective outcome of the fieldwork using the relevant *ExceptionCodes* and applicable *ProductCodes*.
- (b) If the Initiator who requested the De-energisation still requires the Site to be de-energised (having received a Response with an *ExceptionCode* indicating "De-energisation Not Completed Due To A Re-energisation"), the Initiator may raise a new <u>ServiceOrderRequest</u> with a *ConfirmedDe-energisation* value of "Yes".

2.17.1.2. Scenario Process Description - Scenario 7

(a) Upon receipt of <u>ServiceOrderRequests</u> from different Initiators, the Recipient will contact both parties to confirm/clarify the Requests.

2.17.1.3. Scenario Process Description - Scenario 8

- (a) This scenario covers situations of multiple <u>ServiceOrderRequests</u> of the same type. (These are usually Re-energisations).
- (b) If the new <u>ServiceOrderRequest</u> has a <u>ScheduledDate</u> greater than or equal to the existing <u>ServiceOrderRequest</u>.
 - (i) Reject the new <u>ServiceOrderRequest</u> with an *EventCode* indicating "Request submitted by another Retailer".
 - (ii) Undertake the existing <u>ServiceOrderRequest</u> as scheduled.
- (c) If the new <u>ServiceOrderRequest</u> has an earlier <u>ScheduledDate</u> than the existing <u>ServiceOrderRequest</u>.
 - (i) Accept the new <u>ServiceOrderRequest</u> and schedule the work.
 - (ii) Send a "Not Completed" <u>ServiceOrderResponse</u> to the first <u>ServiceOrderRequest</u> with an *ExceptionCode* indicating "Request Submitted By Another Retailer."

2.17.1.4. Scenario Process Description - Scenario 9

- (a) This scenario covers the remaining multiple <u>ServiceOrderRequest</u> situations not covered in the earlier scenarios.
- (b) Upon receipt of these <u>ServiceOrderRequests</u>, the Recipient will process each of the Requests.

2.17.2. Multiple Service Orders from Same Initiator

- (a) The following Table 8 summarises the specific combinations of <u>ServiceOrderRequests</u> that could potentially be raised by the same Initiator.
- (b) This table applies specifically to the services performed by DNSP's or DNSP's in their role as Initial MC. Upon receipt of a combination of multiple <u>ServiceOrderRequests</u> that are deemed valid per Table 8 (shown by a "✓" in the relevant cell), the Recipient will process both <u>ServiceOrderRequests</u>.
- (c) This table describes whether a DSNP/Initial MC should process a New Service Order for a given *NMI* when there is an Existing Service order scheduled for action within 5 business days. Upon receipt of a combination of multiple <u>ServiceOrderRequests</u> that are deemed invalid per the above table (shown by an "x" in the relevant cell), the Recipient will reject the new <u>ServiceOrderRequest</u> with an *EventCode* indicating "Invalid Multiple Service Order Combination".



(d) The transactions marked as "NA" are not applicable transactions for a DNSP (they should be rejected).

Table 8 New Service Order same Initiator

		Serie	ansati	In THE	Ne No	ine wo	NCO CON	Inter Sol	HS NO	NO NO	asing a	Notes Price	Notes a	AND CONTRACT	Ante Series	AND CONTRACT	Notes	avons senire perine	NONS Service	NONS Serection	atter per	Burens Serves
	4	が/ べ 	°/ 9	×⁄ \$	×⁄ 9	×⁄ 9	×⁄ 9	× >	W. N	2 N	or M	2. N	2 4	2 1	2 4	2. N	Ø. 1	\$ ⁶ 4 ⁶	*/ \$	\$~/ c5	20 Nico	7
Existing Service Order		Sub Type	Allocate NMI	Establish (Perm/temp/Etc)	Supply Abolishment	Supply Alteration	Tariff Change	Temporary Isolation (Incl. Group Supply)	Exchange Meter	Install Controlled Load	Change Timesswitch Settings	Install Meter	Meter Investigation (Inspect or Test)	Meter Reconfiguration	Move Meter	Remove Meter	Reseal Device	ALL SUBTYPES	ALL SUBTYPES	ALL SUBTYPES	NO SUB TYPE - Ignore if populated	
Transaction Type	Sub Type																					
Supply Service Works	Allocate NMI		Х	Х	Х	Х	Х	Х	Х	Х	х	х	Х	Х	Х	Х	Х	Х	Х	Х	х	
Supply Service Works	Establish (Permanent/Temp Etc)		Х	Х	Х	Х	Х	Х	Х	Х	х	х	Х	Х	Х	Х	Х	Х	Х	Х	х	
Supply Service Works	Supply Abolishment		Х	Х	Х	Х	Х	Х	Х	Х	х	х	Х	Х	Х	Х	Х	Х	Х	Х	~	
Supply Service Works	Supply Alteration		Х	х	Х	Х	~	х	х	Х	х	х	Х	\checkmark	\checkmark	~	<	<	~	~	~	
Supply Service Works	Temporary Isolation (Incl. Group Supply)		Х	Х	Х	Х	~	Х	Х	~	~	х	Х	Х	Х	Х	~	Х	Х	~	~	
Supply Service Works	Tariff Change		Х	Х	Х	~	Х	~	Х	~	~	х	~	~	~	~	~	~	~	~	~	
Metering Service Works	Install Controlled Load		Х	Х	Х	\checkmark	~	~	Х	Х	х	х	~	\checkmark	~	~	~	\checkmark	~	~	~	
Metering Service Works	Change Timeswitch Settings		Х	Х	Х	\checkmark	~	~	Х	Х	х	х	~	\checkmark	~	~	~	\checkmark	~	~	~	
Metering Service Works	Install Meter		NA	NA	NA	NA	NA	NA	NA	NA	NA	NA	NA	NA	NA	NA	NA	NA	NA	NA	NA	
Metering Service Works	Exchange Meter		NA	NA	NA	NA	NA	NA	NA	NA	NA	NA	NA	NA	NA	NA	NA	NA	NA	NA	NA	
Metering Service Works	Move Meter		Х	х	Х	~	~	Х	х	~	~	х	~	~	Х	~	~	~	~	~	~	
Metering Service Works	Remove Meter		Х	Х	Х	~	~	Х	Х	~	~	х	~	~	~	Х	~	~	~	~	~	
Metering Service Works	Meter Reconfiguration		Х	Х	Х	~	\checkmark	х	х	~	\checkmark	х	\checkmark	х	\checkmark	~	~	~	~	~	~	
Metering Service Works	Meter Investigation (Inspect or Test)		Х	Х	Х	~	~	Х	Х	~	~	х	Х	~	\checkmark	~	\checkmark	~	~	~	~	
Metering Service Works	Reseal Device		Х	Х	Х	~	~	Х	Х	~	~	х	Х	~	~	~	~	~	~	~	~	
Re-energisation	ALL SUBTYPES		Х	Х	Х	~	\checkmark	х	х	~	\checkmark	х	\checkmark	~	\checkmark	~	~	Х	~	~	~	
De-energisation	ALL SUBTYPES		Х	Х	\checkmark	~	~	Х	Х	~	~	х	~	~	~	~	~	~	х	~	~	
Special Read	ALL SUBTYPES		Х	Х	~	~	~	~	Х	~	~	х	~	~	~	~	~	\checkmark	~	х	~	
Miscellaneous Services	NO SUB TYPE - Ignore if populated		х	х	~	~	~	1	х	1	\checkmark	х	~	1	~	1	\checkmark	\checkmark	1	~	х	



3. TIMING REQUIREMENTS

3.1. Overview of Timing Requirements

- (a) The Timing Requirements ensure that works are completed and provide a reasonable opportunity for Participants to process and respond to transactions that require manual intervention (where requests have SpecialInstructions, for example).
- (b) The Timing Requirements do not take precedence over Jurisdictional requirements and any contract service levels agreed between Participants.
- (c) Figures 3 and 4 illustrate the relevant Timing Requirements.

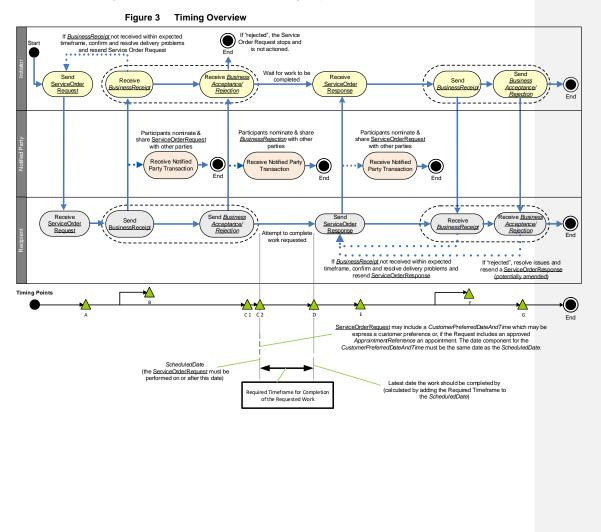
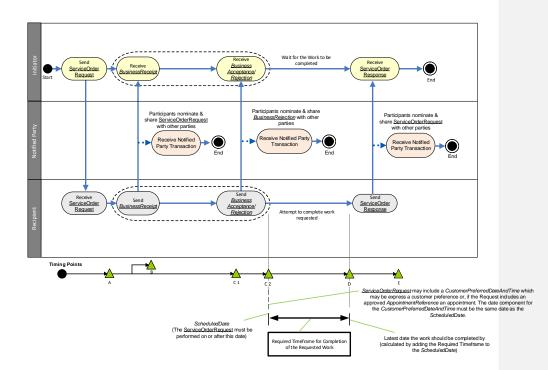




Figure 4 Timing for completion of work

B2B PROCEDURE: SERVICE ORDER PROCESS



3.2. Definition of Timing Points and Timing Periods

3.2.1. Timing Points

(a) The definitions in Table 9 below apply:

Table 9 Timing Point Definitions

Definition
When the Initiator issues a ServiceOrderRequest.
When the Initiator receives a <u>BusinessReceipt</u> for a <u>ServiceOrderRequest</u> from the Recipient.
When the Initiator receives a <u>BusinessAcceptance/Rejection</u> for a <u>ServiceOrderRequest</u> from the Recipient.
This point is the ScheduledDate in the ServiceOrderRequest.
This timing point is when the work requested has been completed, or has been attempted. This point is the <i>ActualDateAndTime</i> in the <u>ServiceOrderResponse</u> .
This timing point is when the Recipient sends a <u>ServiceOrderResponse</u> following the completion of the work requested. The work request can be completed, partially completed or not completed.
When the Recipient receives a <u>BusinessReceipt</u> for a <u>ServiceOrderResponse</u> from the Initiator.
When the Recipient receives a <u>BusinessAcceptance/Rejection</u> for the <u>ServiceOrderResponse</u> from the Initiator.

3.2.2. Use of Timing Periods

(a) The definitions in Table 10 below apply:

Page 28 of 54



Table 10 Timing Period Definitions Timing Period Definition Usage This is from the Customer's request to the Initiation Period Monitored by the Initiator to ensure that Initiator to the sending of the regulated or bi-laterally agreed requirements ServiceOrderRequest by the Initiator. are being achieved. Timing Point A is the end of this period. Notice Period This is from the sending of the Monitored to ensure that any regulated or bi-<u>ServiceOrderRequest</u> by the Initiator to the ScheduledDate in the <u>ServiceOrderRequest</u>. laterally agreed requirements are being achieved. Commences at Timing Point A and ends at Timing Point B. This is the period from the sending of the Used by the Initiator to determine whether a BusinessReceipts for <u>ServiceOrderRequest</u> by the Initiator to the receipt of the <u>BusinessReceipt</u> for the ServiceOrderRequest has been received and Requests can be read. ServiceOrderRequest from the Recipient. Where the BusinessReceipt has not been received before the expiry of this period, the Initiator may escalate non-receipt. Timing Points A and B define this period. BusinessAcceptance/Rejection for Requests This is the period from the sending of the Used by the Initiator to determine whether a ServiceOrderRequest by the Initiator to the ServiceOrderRequest has been accepted. receipt of the BusinessAcceptance/Rejection If the BusinessAcceptance/Rejection has not for the <u>ServiceOrderRequest</u> from the been received before the expiry of this period, the Initiator may escalate the non-Recipient. This must be on or before the ScheduledDate in the <u>ServiceOrderRequest</u>. acceptance/rejection. Commences at Timing Point A and ends at Timing Point C1. This is from the ScheduledDate in the Completion of the This period represents the timeframe for the Requested Work ServiceOrderRequest to the completion of performance of the work requested (eithe where a regulatory or bi-laterally agreed the requested work (or attempted completion) by the Recipient (the ActualDateAndTime in the timeframe exists). Used by the Initiator and Recipient to monitor ServiceOrderResponse). achievement of Timing Requirements. Commences at Timing Point C2 and ends at Timing Point D. This is from completion of the requested work (or attempted completion) (the If the <u>ServiceOrderResponse</u> has not been received before the expiry of this period, the Issuing a ServiceOrderResponse ActualDateAndTime in the Initiator may escalate the non-receipt. ServiceOrderResponse) and the sending of the ServiceOrderResponse by the Recipient. Commences at Timing Point D and ends at Timing Point E. BusinessReceipts for This is the period from the sending of the Used by the Recipient to determine whether Responses ServiceOrderResponse by the Recipient to a <u>ServiceOrderResponse</u> has been received and can be read. the receipt of a <u>BusinessReceipt</u> for the ServiceOrderResponse from the Initiator. If the BusinessReceipt has not been Timing Points E and F define this period. received before the expiry of this period, the Recipient may escalate non-receipt. BusinessAcceptance/Re jection for Responses This is the period from the sending of the <u>ServiceOrderResponse</u> by the Recipient to Used by the Recipient to determine whether a service response has been accepted by the receipt of a the Initiator and can be "closed". BusinessAcceptance/Rejection for the If the <u>BusinessAcceptance/Rejection</u> has not been received before the expiry of this ServiceOrderResponse from the Initiator. Commences at Timing Point F and ends at period, the Recipient may escalate the non-Timing Point G. receipt.

3.3. Specific Timing Requirements

(a) The information in this section summarises the Timing Requirements for various regulated activities provided by the DNSP only. Users of this document should refer to the relevant jurisdictional regulatory documents for details of the exact requirements.



Service Request	Notice Period
Supply Service Works	No specific requirement.
Re-energisation	The DNSP must receive a valid Request for a same business day Re- energisation by:
	a) [Guidance Note 1] by 2:00pm in ACT
	b) Not available in NSW
	c) [Guidance Note 9] by 1:00pm in Queensland
	d) [Guidance Note 1] by 3:00pm in SA except for;
	[Guidance Note 11] Re-energisations following disconnection for non-payment, in which case it is 5:00pm.
	e) [Guidance Note 5] by 3:00pm in Victoria. This only applies to Re- energisations following disconnection for non-payment
	f) [Guidance Note 1] by 3.00pm in Tasmania
	For same business day, after hours Re-energisations, the DNSP must receive a valid Request: <u>a) [Guidance Note 1] Not available in ACT</u>
	 a) [Guidance Note 1] by 9:00pm in ACT b) Not available in NSW
	c) Not available in Queensland
	d) [Guidance Note 1] Between 3:00pm and 9:00pm in SA, except for;
	[Guidance Note 11] Re-energisations following a disconnection for non-payment, in which case it is between 5:00pm and 9:00pm.
	e) [Guidance Note 1] Between 3:00pm and 9:00pm in Victoria. This only applies to Re-energisations following disconnection for non-payment
	f) Not available in Tasmania
	For next business day Re-energisations, the DNSP must receive a valid Request on a business day:
	a) [Guidance Note 5] by 3:00pm in Victoria,
	b) [Guidance Note 1] by 3:00pm in NSW, Tasmania and ACT
	c) [Guidance Note 9] by 5:00pm in Queensland
	d) [Guidance Note 1] by 10:00pm in SA

Formatted: Space After: 0 pt

4

Formatted: Space Before: 0 pt



Service Request	Notice Period
De-energisation	To carry out the work in the required timeframe from the day of the receipt of the request the DNSP must receive a valid Request by:
	a) [Guidance Note 1] In ACT, 5:00pm
	b) [Guidance Note 1] In SA, if logged by 3:00pm, 2 business days
	c) [Guidance Note 1] In Victoria, if logged by 3:00pm, 2 business days
	 Guidance Note 1] In NSW and Queensland, there is no Notice Period. Work is carried out in the required timeframe irrespective of delivery time.
	e) [Guidance Note 1] In Tasmania, by 3pm one business day before the next scheduled day for the area. (i.e. Permissible Day)
Special Read	a) ACT, NSW, Victoria and Queensland: There is no notice period.
	b) [Guidance Note 1] SA: The Notice Period is 3 days if lodged by 3pm.
	 c) [Guidance Note 1] TAS: by 3pm one business day before the next scheduled day for the area. (i.e. Permissible Day)
Metering Service Works	There is no notice period.
Meter Reconfiguration	There is no notice period.
Meter Investigation	There is no notice period.
Supply Abolishment	There is no notice period.
Miscellaneous	There is no notice period.

3.3.1. Timing Requirement for <u>BusinessReceipts</u> for Requests

(a) The Timing Requirement for the <u>BusinessReceipt</u> is set out in the B2B Procedure Technical Delivery Specification.

3.3.2. Timing Requirement for BusinessAcceptance/Rejection for Requests

(a) The Timing Requirement for the <u>BusinessAcceptance/Rejection</u> is set out in the B2B Procedure Technical Delivery Specification.

3.3.3. Timing Requirement for Completion of the Requested Work

- (a) Table 12 summarises the Required Timeframe within which DNSPs must use reasonable endeavours to complete each type of <u>ServiceOrderRequest</u>.
- (b) The commencement of this Timing Requirement is once the associated Service Paperwork has been received by the DNSP and/or all preconditions have been met (not when the <u>ServiceOrderRequest</u> is received).
- (c) The Required Timeframes for Completion of the Requested Work:
 - (i) These apply to regulated businesses.
 - (ii) Do not apply to *NMI*s with a *NMI* Classification code in MSATS of "Large".

Page 31 of 54



Table 12 Timing Period for completion of work

B2B PROCEDURE: SERVICE ORDER PROCESS

Service Request	Required timeframe
Allocate NMI	The following timeframes apply for Allocate NMI:
	a) [Guidance Note 1] All jurisdictions – 2 business days
Supply Service Works	The following timeframes apply for establishing a new <i>supply</i> connection (Establish Temporary, Establish Temporary In Permanent & Establish Permanent):
	a) [Guidance Note 5] Victoria – 10 business days
	b) [Guidance Note 11] SA – 6 business days or as agreed with customer
	c) [Guidance Note 9] Queensland – 5 business days
	 d) [Guidance Note 1] Tasmania – 10 business days (from Service Request acceptance)
	See clause 2.14 for details regarding Service Paperwork processes.
Re-energisation	The following timeframes apply for Re-energisations.
	 a) [Guidance Note 1] Depending on the location and the time of receipt of the Request, within 1 or 2 for business days in SA.
	 b) [Guidance Note 1] Same day or after, depending on the ScheduledDate and the time of receipt of the Request (see Table 11) in ACT, Queensland, Victoria, Tasmania or NSW.
	See clause 2.14 for details regarding Service Paperwork processes
De-energisation	[Guidance Note 1] A 'permissible day' is a day on which a De-energisation is allowed, and is as defined by each jurisdiction. The definition of a permissible day may vary for a normal De-energisation and for a De- energisation for non-payment. NSW uses a reversal of this definition, using the term 'restricted' day for days when De-energisations cannot occur.
	The following timeframes apply for De-energisations:
	a) [Guidance Note 1] 3 business days in ACT
	 b) [Guidance Note 1] in NSW, the DNSP must disconnect within 2 days of the ScheduledDate or, if any of these days falls on a restricted day, the first day following that is not a restricted day (that is, a 'permissible' day).
	c) In Queensland, refer to the Electricity Distribution Network Code
	 d) [Guidance Note 1] 1 business day in SA normally, but may be up to 3 days.
	 e) [Guidance Note 1] 2 business days in Victoria (or the earliest permissible day thereafter)
	f) [Guidance Note 1] In Tasmania, normally on the permissible day, but may be within 2 days
	See clause 2.14 for details regarding Service Paperwork processes.
Special Read	[Guidance Note 1] Use reasonable endeavours to obtain a Meter Read within the three business day's timeframe which applies for Special Reads or within such other time period as specified in the relevant transfer rules or jurisdictional regulatory instruments.



Service Request	Required timeframe
Metering Service Works	Different timeframes may apply depending on the work requested. The following timeframes apply:
	a) [Guidance Note 1] Tasmania – up to 10 Business days;
	b) In Queensland refer to the Electricity Distribution Network Code.
	c) Victoria/SA – no jurisdictional timeframes;
	See clause 2.14 for details regarding Service Paperwork processes.
	The following timeframes apply for Meter Investigations:
	d) [Guidance Note 1] Victoria and ACT – 20 business days;
	e) [Guidance Note 1] In all other jurisdictions – 15 business days.
	The following timeframe applies for Meter Investigations with a sub-type of 'Test':
	f) [Guidance Note 1] Use reasonable endeavours to carry out a test within 15 business days for all jurisdictions.
	The following timeframes apply for Supply Abolishment:
	g) [Guidance Note 1] 20 business days in all jurisdictions.
	See clause 2.14 for details regarding Service Paperwork processes.
Meter Reconfiguration	The following timeframe applies for Meter Reconfigurations: a) [Guidance Note 1] All jurisdictions 20 Business Days
Miscellaneous	The timeframe depends on the work requested and may be subject to commercial negotiation between parties.

3.3.4. Timing Requirement for Issuing a ServiceOrderResponse

- (a) The DNSP must send a <u>ServiceOrderResponse</u> to an Allocate NMI <u>ServiceOrderRequest</u> within two business days of receiving the <u>ServiceOrderRequest</u>.
- (b) For all other <u>ServiceOrderRequests</u>, the Recipient must send a <u>ServiceOrderResponse</u> within five business days of completing the work requested.

3.3.5. Timing Requirement for <u>BusinessReceipts</u> for Responses

(a) The Timing Requirement for the <u>BusinessReceipts</u> is set out in the B2B Procedure Technical Delivery Specification.

3.3.6. Timing Requirement for *BusinessAcceptance/Rejection* for Responses

(a) The Timing Requirement for the *BusinessAcceptance/Rejection* is set out in the B2B Procedure: Technical Delivery Specification.



TRANSACTIONS 4.

- Participants must ensure that each Transaction complies with the usage, definitional and format rules detailed in the Table 13, Table 14, Table 15 and (a) Table 16 below.
- A participant cannot reject a Service Order Request or Response simply because the initiator populates A field that is non-mandatory or not required (b) denominated by "N" in the following tables:

=

ServiceOrderRequest Transaction Data 4.1.

- <u>Key</u> M =
- Mandatory (must be provided in all situations). Required (must be provided if this information is available or has changed).O R =
- N = Not required (not required and may be ignored by the Recipient if provided).
- Optional (may be provided and should be used by the Recipient if provided).

Tabl	e 13 Transaction	table																	
Field	Format	Definition	Supply Service Works Allocate NMI	Supply Service Works Establish T/TP/P	Supply Service Works Supply Alteration	Supply Service Works Temporary Isolation - All	Supply Service Works Supply Abolishment	Supply Service Works Tariff Change	Re-energisation	De-energisation	Special Read	Metering Service Works Install Meter	Metering Service Works Move Meter	Metering Service Works Exchange Meter	Metering Service Works Remove Meter	Metering Service Works Install Controlled Load	Metering Service Works Meter Reconfiguration	Metering Service Works Meter Investigation - All AND Reseal Device and ChangeTimeSwitch	Miscellaneous
ActionType	VARCHAR(7)	A code used to indicate: New = new <u>ServiceOrderRequest</u> . Cancel = cancel a previously raised <u>ServiceOrderRequest</u> . Replace = replacement. <u>ServiceOrderRequest</u> for an incorrectly rejected <u>ServiceOrderRequest</u> .	Μ	Μ	Μ	Μ	Μ	М	М	Μ	Μ	Μ	М	Μ	Μ	Μ	Μ	Μ	Μ
ServiceOrderID	VARCHAR(15)	Initiator defined, used for tracking. Must be a previously sent number if the <i>ActionType</i> = "Cancel". Otherwise (<i>ActionType</i> = "New" or "Replace") must be a new (unused) number, unique for the Initiator/Recipient combination.	Μ	Μ	М	Μ	Μ	М	Μ	Μ	М	Μ	Μ	Μ	Μ	Μ	Μ	Μ	Μ
InitiatorID	VARCHAR(10)	Initiator's Participant ID.	М	М	М	М	М	Μ	М	М	М	М	М	М	М	М	М	М	М

4 A T - . .

1 January 2021

Page 34 of 54

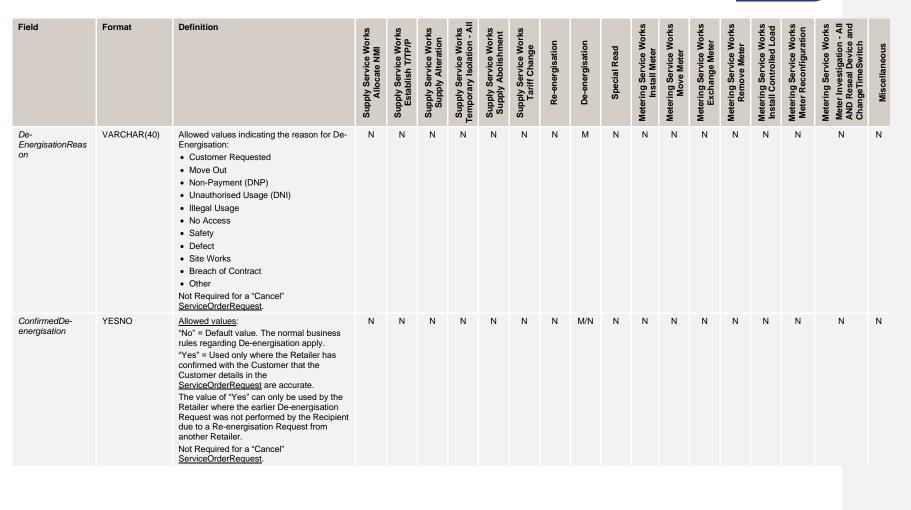


imeSwitch ellaneous	М	O/ N	M/ N	Ν
Metering Service Works Meter Investigation - All AND Reseal Device and	М	Ν	M/N	M/N
Metering Service Works Meter Reconfiguration	М	Ν	M/N	M/N
Metering Service Works Install Controlled Load	М	O/N	M/N	M/N
Metering Service Works Remove Meter	М	O/N	M/N	M/N
Metering Service Works Exchange Meter	М	O/N	M/N	M/N
Metering Service Works Move Meter	М	O/N	M/N	M/N
Metering Service Works Install Meter	М	O/N	M/N	M/N
Special Read	М	O/N	M/N	R/N
De-energisation	М	O/N	M/N	M/N
Re-energisation	М	O/N	M/N	M/N
Supply Service Works Tariff Change	М	Ν	M/N	M/N
Supply Service Works Supply Abolishment	М	O/N	M/N	M/N
Supply Service Works Temporary Isolation - All	М	O/N	M/N	M/N
Supply Service Works Supply Alteration	М	O/N	M/N	M/N
Supply Service Works Establish T/TP/P	М	O/N	M/N	M/N
Supply Service Works Allocate NMI	М	Ν	M/N	M/N
Definition	Recipient's Participant ID.	Notified Party's Participant ID. This is a repeatable field where there is more than one Notified Party. Not Required when managing notifications to Notified Parties separately, refer to section 2.3. Not Required for a "Cancel" <u>ServiceOrderRequest</u> .	Code indicating type of ServiceOrderRequest: • Supply Service Works • Re-energisation • De-energisation • Special Read • Metering Service Works • Miscellaneous Not Required for a "Cancel" ServiceOrderRequest.	Sub-category of the ServiceOrderType. The codes for each are: Supply Service Works • Allocate NMI • Supply Abolishment • Supply Alteration • Tariff Change • Establish Temporary Supply • Establish Temporary In Permanent • Establish Temporary In Permanent • Establish Temporary In Permanent • Establish Temporary In Permanent • Temporary Isolation • Temporary Isolation
Format	VARCHAR(10)	VARCHAR(10)	VARCHAR(22)	VARCHAR(40)
Field	RecipientID	NotifiedPartyID	ServiceOrderType	ServiceOrderSubT ype

Page 35 of 54

Field	Format	Definition	Supply Service Works Allocate NMI	Supply Service Works Establish T/TP/P	Supply Service Works Supply Alteration	Supply Service Works Temporary Isolation - All	Supply Service Works Supply Abolishment	Supply Service Works Tariff Change	Re-energisation	De-energisation	Special Read	Metering Service Works Install Meter	Metering Service Works Move Meter	Metering Service Works Exchange Meter	Metering Service Works Remove Meter	Metering Service Works Install Controlled Load	Metering Service Works Meter Reconfiguration	Metering Service Works Meter Investigation - All AND Reseal Device and Change TimeSwitch	Miscellaneous
		Re-Energisation After Disconnection For Non-Payment Remote Retrospective Move-in New Reading Required Physical Visit Move-in Recipient Discretion De-Energisation Disconnect at Pillar-Box Pit Or Pole-Top Remove Fuse Remote Local Meter Disconnection Metering Service Works Install Controlled Load Move Meter Install Meter Remove Meter Exchange Meter Meter Investigation-Inspect Meter Investigation-Test Change Timeswitch Settings Reseal Device Special Read Check Read Final Read Service Order Sub Types are mandatory for all Service Orders except for Special Read, Miscellaneous and Cancel																	

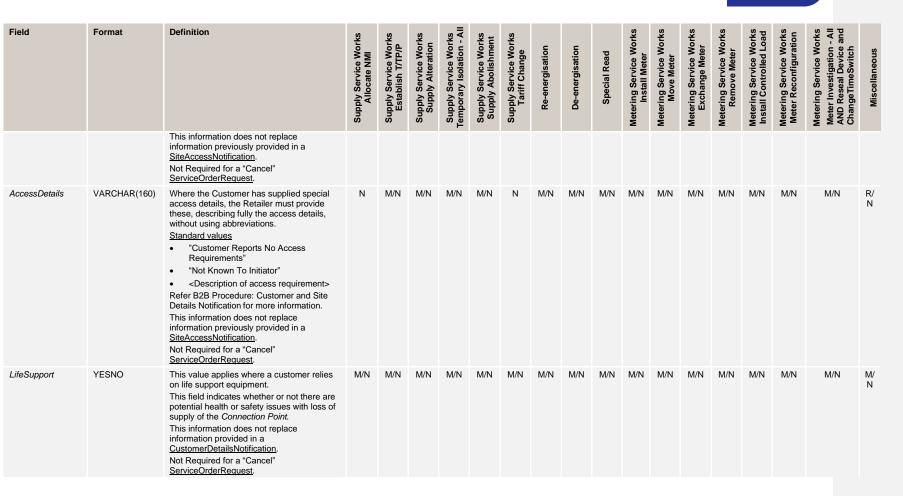




IEC



Field	Format	Definition	Supply Service Works Allocate NMI	Supply Service Works Establish T/TP/P	Supply Service Works Supply Alteration	Supply Service Works Temporary Isolation - All	Supply Service Works Supply Abolishment	Supply Service Works Tariff Change	Re-energisation	De-energisation	Special Read	Metering Service Works Install Meter	Metering Service Works Move Meter	Metering Service Works Exchange Meter	Metering Service Works Remove Meter	Metering Service Works Install Controlled Load	Metering Service Works Meter Reconfiguration	Metering Service Works Meter Investigation - All AND Reseal Device and Change TimeSwitch	Miscellaneous
ServiceTime	VARCHAR(40)	Indicates the time the work is to be performed. Allowed values: • Any Time • Business Hours • Non-Business Hours Not Required for a "Cancel" ServiceOrderRequest.	Ν	M/N	M/N	M/N	M/N	M/N	M/N	M/N	M/N	M/N	M/N	M/N	M/N	M/N	M/N	M/N	M/ N
NMI	CHAR(10)	<i>NMI.</i> Not Mandatory where Service Order subtype is 'Allocate NMI'.	N	М	М	Μ	Μ	М	М	М	М	М	Μ	Μ	Μ	М	М	М	М
NMIChecksum	CHAR(1)	NMI Checksum.	0	0	0	0	0	0	0	0	0	0	0	0	0	0	0	0	0
MeterSerialNumbe r	VARCHAR(12)	Meter Serial ID. Not required where requested work affects all <i>meters</i> (refer to the B2B Guide for further details). This field repeats to allow provision of details for multiple <i>meters</i> . Not Required for a "Cancel" <u>ServiceOrderRequest</u> .	Ν	Ν	Ν	Ν	Ν	M/N	Ν	Ν	Ν	Ν	M/N	M/N	M/N	R/N	M/N	M/N	R/ N
ServiceOrderAddr ess	ADDRESS	Site address where the requested work is to be done. Site address in either a structured format (where available), or unstructured. This field is Mandatory for an Allocate NMI.	Μ	Ν	Ν	Ν	Ν	Ν	Ν	Ν	N	Ν	Ν	Ν	Ν	Ν	Ν	Ν	Ν
HazardDescription	VARCHAR(80)	Description of any hazards associated with the Site. This field repeats to allow the reporting of multiple hazards. Refer B2B Procedure: Customer and Site Details Notification for the list of codes.	Ν	R/N	R/N	R/N	R/N	Ν	R/N	R/N	R/N	R/N	R/N	R/N	R/N	R/N	R/N	R/N	R/ N



IEC

1 January 2021

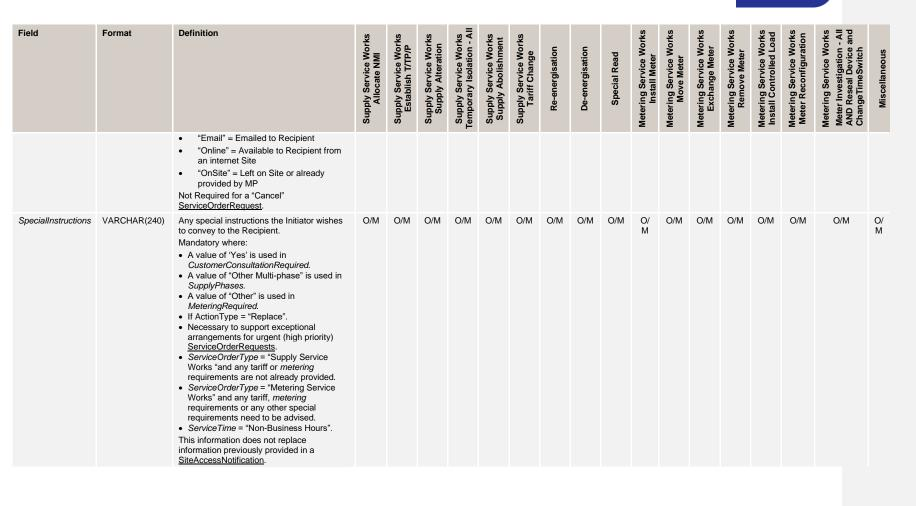
Page 39 of 54



Field	Format	Definition	Supply Service Works Allocate NMI	Supply Service Works Establish T/TP/P	Supply Service Works Supply Alteration	Supply Service Works Temporary Isolation - All	Supply Service Works Supply Abolishment	Supply Service Works Tariff Change	Re-energisation	De-energisation	Special Read	Metering Service Works Install Meter	Metering Service Works Move Meter	Metering Service Works Exchange Meter	Metering Service Works Remove Meter	Metering Service Works Install Controlled Load	Metering Service Works Meter Reconfiguration	Metering Service Works Meter Investigation - All AND Reseal Device and Change TimeSwitch	Miscellaneous
FormReference	VARCHAR(15)	Reference to the forms associated with Supply Works Request and Meter Service Works. Refer to the Service Paperwork reference table in the B2B Guide. Not Required for a "Cancel" ServiceOrderRequest.	R/N	R/N	R/N	Ν	R/N	Ν	Ν	N	Ν	R/N	R/N	R/N	R/N	R/N	R/N	R/N	0
FormNumber	VARCHAR(15)	Where the form listed in <i>FormReference</i> is numbered, this field is populated with the number on the form. Not Required for a "Cancel" <u>ServiceOrderRequest</u> .	R/N	R/N	R/N	Ν	R/N	N	Ν	Ν	N	R/N	R/N	R/N	R/N	R/N	R/N	R/N	0
SafetyCertificateId	VARCHAR(15)	Reference to the safety certificate number. Not Required for a "Cancel" <u>ServiceOrderRequest</u> .	R/N	R/N	R/N	Ν	Ν	Ν	R/N	Ν	Ν	R/N	R/N	R/N	R/N	R/N	R/N	R/N	0
SafetyCertificateM ethodSent	VARCHAR(6)	Code indicating how the safety certificate has been provided: • "Faxed" = Faxed to Recipient • "Email" = Emailed to Recipient • "Online" = Available to Recipient from an internet Site • "OnSite" = Left on Site or already provided by Customer/agent (e.g. REC) Not Required for a "Cancel" <u>ServiceOrderRequest.</u>	R/N	R/N	R/N	Ν	Ν	Ν	R/N	Ν	Ν	R/N	R/N	R/N	R/N	R/N	R/N	R/N	0
MeteringSafetyCer tificateID	VARCHAR(15)	Reference to the safety certificate number. Not Required for a "Cancel" <u>ServiceOrderRequest</u> .	Ν	R/N	R/N	Ν	Ν	Ν	Ν	Ν	Ν	Ν	Ν	Ν	Ν	Ν	Ν	Ν	0
MeteringSafetyCer tificateMethodSent	VARCHAR(6)	Code indicating how the safety certificate has been provided: • "Faxed" = Faxed to Recipient	N	R/N	R/N	Ν	Ν	N	Ν	Ν	N	Ν	Ν	Ν	Ν	Ν	Ν	N	0

1 January 2021

Page 40 of 54



1 January 2021

IEC



Field	Format	Definition	Supply Service Works Allocate NMI	Supply Service Works Establish T/TP/P	Supply Service Works Supply Alteration	Supply Service Works Temporary Isolation - All	Supply Service Works Supply Abolishment	Supply Service Works Tariff Change	Re-energisation	De-energisation	Special Read	Metering Service Works Install Meter	Metering Service Works Move Meter	Metering Service Works Exchange Meter	Metering Service Works Remove Meter	Metering Service Works Install Controlled Load	Metering Service Works Meter Reconfiguration	Metering Service Works Meter Investigation - All AND Reseal Device and Change TimeSwitch	Miscellaneous
ServiceOrderCo- ordinationRequire d	YES/NO	Yes = Where the Initiator has made arrangements regarding co-ordination for the completion of the work requested. "No" = where no such arrangements have been made. Not Required for a "Cancel" <u>ServiceOrderRequest</u> unless <i>SpecialInstructions</i> provided.	Ν	M/N	M/N	M/N	M/N	Ν	Ν	Ν	Ν	M/N	M/N	M/N	M/N	M/N	M/N	M/N	Ν
Co- ordinatingContact Name	PERSON NAME	Contact name of Service Order co- ordinating party, where the Recipient may need to contact that person. Mandatory where ServiceOrderCo- ordinationRequired is YES Not Required for a "Cancel" ServiceOrderRequest.	Ν	M/N	M/N	M/N	M/N	Ν	Ν	Ν	Ν	M/N	M/N	M/N	M/N	M/N	M/N	M/N	Ν
Co- ordinatingContact TelephoneNumber	TELEPHONE	Contact telephone number of co-ordinating party. A maximum of three telephone numbers may be provided. Mandatory where ServiceOrderCo- ordinationRequired is YES Not Required for a "Cancel" ServiceOrderRequest.	Ν	M/N	M/N	M/N	M/N	Ν	Ν	Ν	Ν	M/N	M/N	M/N	M/N	M/N	M/N	M/N	Ν
CustomerConsulta tionRequired	YESNO	Yes = Where the Recipient is requested to consult with the Customer arrangements for the completion of the work requested. Where 'Yes' is used, the reason for the need to consult must be provided in <i>SpecialInstructions</i> . "No" = where no such consultation arrangements are required.	Ν	M/N	M/N	M/N	M/N	Ν	M/N	M/N	M/N	M/N	M/N	M/N	M/N	M/N	M/N	M/N	M/ N

1 January 2021

Page 42 of 54



Field	Format	Definition	Supply Service Works Allocate NMI	Supply Service Works Establish T/TP/P	Supply Service Works Supply Alteration	Supply Service Works Temporary Isolation - All	Supply Service Works Supply Abolishment	Supply Service Works Tariff Change	Re-energisation	De-energisation	Special Read	Metering Service Works Install Meter	Metering Service Works Move Meter	Metering Service Works Exchange Meter	Metering Service Works Remove Meter	Metering Service Works Install Controlled Load	Metering Service Works Meter Reconfiguration	Metering Service Works Meter Investigation - All AND Reseal Device and Change TimeSwitch	Miscellaneous
		Not Required for a "Cancel" <u>ServiceOrderRequest</u> unless <i>SpecialInstructions</i> provided.																	
CustomerContact Name	PERSON NAME	Contact name of Customer or their agent, where Recipient may need to contact that person. Mandatory where <i>CustomerConsultationRequired</i> is YES Not Required for a "Cancel" <u>ServiceOrderRequest</u> .	Ν	M/N	M/N	M/N	M/N	Ν	M/N	M/N	M/N	M/N	M/N	M/N	M/N	M/N	M/N	M/N	M/ N
CustomerContactT elephoneNumber	TELEPHONE	Contact telephone number of Customer/agent. A maximum of three telephone numbers may be provided. Mandatory where <i>CustomerConsultationRequired</i> is YES Not Required for a "Cancel" <u>ServiceOrderRequest</u> .	Ν	M/N	M/N	M/N	M/N	Ν	M/N	M/N	M/N	M/N	M/N	M/N	M/N	M/N	M/N	M/N	M/ N
InitiatorContactNa me	PERSON NAME	Contact name for Initiator. Not Required for a "Cancel" <u>ServiceOrderRequest</u> .	O/N	O/N	O/N	O/N	O/N	N	O/N	O/N	O/N	O/N	O/N	O/N	O/N	O/N	O/N	O/N	O/ N
InitiatorContactTel ephoneNumber	TELEPHONE	Contact telephone number of Initiator contact. A maximum of three telephone numbers may be provided. Only mandatory where <i>InitiatorContactName</i> is populated. Not Required for a "Cancel" <u>ServiceOrderRequest</u> .	M/N	M/N	M/N	M/N	M/N	Ν	M/N	M/N	M/N	M/N	M/N	M/N	M/N	M/N	M/N	M/N	M/ N
ScheduledDate	DATE	The <u>ServiceOrderRequest</u> must be performed on or after this date.	Ν	M/N	M/N	M/N	M/N	M/N	M/N	M/N	M/N	M/N	M/N	M/N	M/N	M/N	M/N	M/N	M/ N

1 January 2021

Page 43 of 54

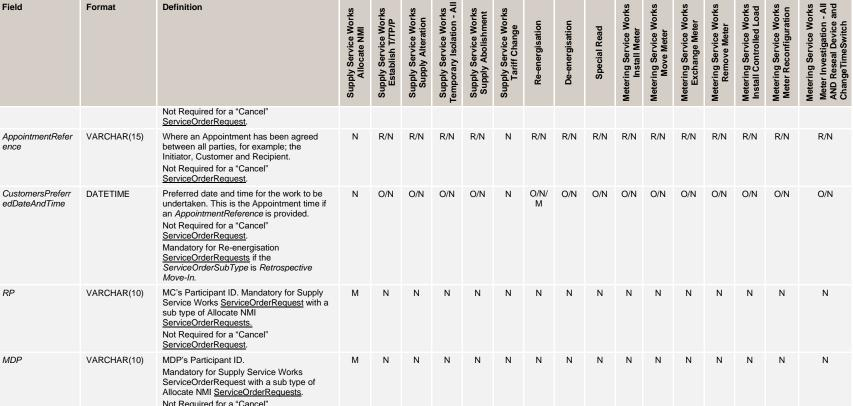
Field

ence

RP

MDP

MPB



Not Required for a "Cancel" ServiceOrderRequest VARCHAR(10) MPB's Participant ID. Μ Ν Ν Ν Ν Ν Ν Ν Ν Ν Ν Ν Ν Ν Ν Ν Mandatory for Supply Service Works ServiceOrderRequest with a sub type of Allocate NMI ServiceOrderRequests.



Miscellaneous

R/

Ν

0/

Ν

Ν

Ν

Ν

Field	Format	Definition	Supply Service Works Allocate NMI	Supply Service Works Establish T/TP/P	Supply Service Works Supply Alteration	Supply Service Works Temporary Isolation - All	Supply Service Works Supply Abolishment	Supply Service Works Tariff Change	Re-energisation	De-energisation	Special Read	Metering Service Works Install Meter	Metering Service Works Move Meter	Metering Service Works Exchange Meter	Metering Service Works Remove Meter	Metering Service Works Install Controlled Load	Metering Service Works Meter Reconfiguration	Metering Service Works Meter Investigation - All AND Reseal Device and Change TimeSwitch	Miscellaneous
		Not Required for a "Cancel" <u>ServiceOrderRequest</u> .																	
MPC	VARCHAR(10)	MPC's Participant ID. Mandatory for Supply Service Works ServiceOrderRequest with a sub type of Allocate NMI <u>ServiceOrderRequests</u> . Not Required for a "Cancel" <u>ServiceOrderRequest</u> .	Μ	N	Ν	Ν	Ν	Ν	N	Ν	Ν	Ν	Ν	Ν	N	N	Ν	Ν	Ν
NMIStatusCode	CHAR(1)	Status Code that the <i>NMI</i> is to become after completion of the Service Order. Allowed values defined in MSATS CATS Procedures Principles and Obligations. Not Required for a "Cancel" <u>ServiceOrderRequest</u> .	Ν	M/N	M/N	N	Ν	Ν	Ν	Ν	Ν	N	Ν	Ν	Ν	Ν	Ν	Ν	0
EmbeddedNetwor kParentName	VARCHAR(10)	Valid MSATS Parent identifier. Not Required for a "Cancel" <u>ServiceOrderRequest</u> .	R/N	N	Ν	N	Ν	Ν	Ν	Ν	Ν	Ν	Ν	Ν	Ν	Ν	Ν	Ν	Ν
CustomerType	VARCHAR(60)	Code indicating Customer type. Allowed values: Industrial Commercial Residential Farm Lighting Not Required for a "Cancel" <u>ServiceOrderRequest</u> .	M/N	M/N	M/N	Ν	Ν	Ν	Ν	Ν	Ν	R/N	Ν	Ν	Ν	Ν	Ν	Ν	0
AverageDailyLoad	NUMBER(10)	Estimated load value in kWh. Not Required for a "Cancel" <u>ServiceOrderRequest</u> .	M/N	M/N	M/N	Ν	Ν	Ν	Ν	Ν	N	M/N	Ν	Ν	Ν	Ν	Ν	Ν	0



1 January 2021

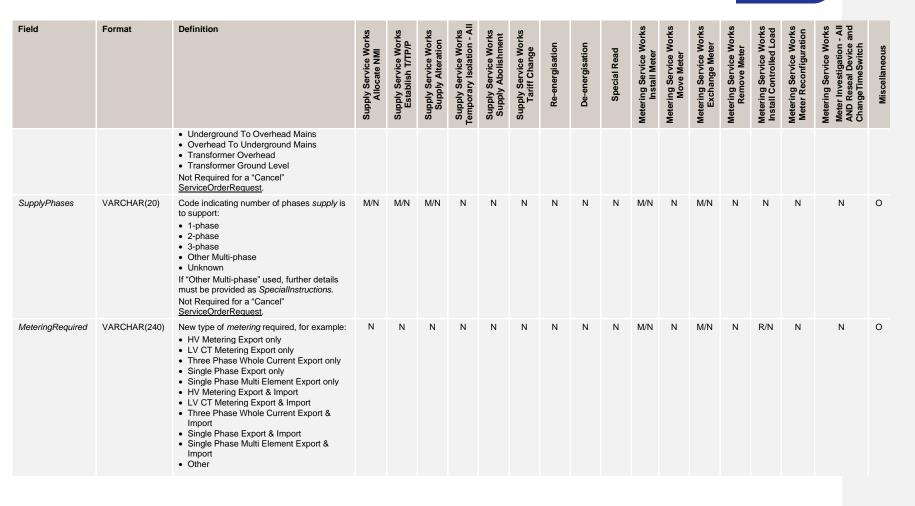
Page 45 of 54



Field	Format	Definition	Supply Service Works Allocate NMI	Supply Service Works Establish T/TP/P	Supply Service Works Supply Alteration	Supply Service Works Temporary Isolation - All	Supply Service Works Supply Abolishment	Supply Service Works Tariff Change	Re-energisation	De-energisation	Special Read	Metering Service Works Install Meter	Metering Service Works Move Meter	Metering Service Works Exchange Meter	Metering Service Works Remove Meter	Metering Service Works Install Controlled Load	Metering Service Works Meter Reconfiguration	Metering Service Works Meter Investigation - All AND Reseal Device and ChangeTimeSwitch	Miscellaneous
MaximumDemand	NUMBER(4)	Maximum demand (in kW) in accordance with Australian Standard AS3000 (calculated at 230 V). Not Required for a "Cancel" <u>ServiceOrderRequest</u> .	R/N	R/N	R/N	Ν	Ν	R/N	Ν	Ν	N	R/N	Ν	Ν	Ν	Ν	Ν	Ν	0
REC-Name	PERSON NAME	Registered electrical contractor's name. Not Required for a "Cancel" <u>ServiceOrderRequest</u> .	R/N	M/N	M/N	Ν	Ν	Ν	N	N	N	M/N	Ν	Ν	Ν	Ν	N	Ν	0
REC- BusinessName	BUSINESS NAME	Electrical Contractor's business name. Not Required for a "Cancel" <u>ServiceOrderRequest</u> .	R/N	M/N	M/N	Ν	Ν	Ν	N	Ν	N	M/N	Ν	Ν	Ν	Ν	N	Ν	0
REC-Telephone	TELEPHONE	Electrical contractor's telephone number. A maximum of three telephone numbers may be provided. Not Required for a "Cancel" <u>ServiceOrderRequest</u> .	R/N	M/N	M/N	Ν	Ν	Ν	Ν	Ν	N	M/N	Ν	Ν	Ν	Ν	Ν	Ν	0
REC-ID	VARCHAR(20)	Electrical contractor's ID/licence number. Not Required for a "Cancel" <u>ServiceOrderRequest</u> .	R/N	M/N	M/N	Ν	Ν	Ν	Ν	Ν	Ν	M/N	Ν	Ν	Ν	Ν	Ν	Ν	0
REC- AttendanceRequir ed	YESNO	Does Electrical Contractor need to be present when the Recipient performs the field work? Yes = REC to be present. No = No need to have REC present. Not Required for a "Cancel" <u>ServiceOrderRequest.</u>	R/N	M/N	M/N	Ν	Ν	Ν	Ν	Ν	Ν	M/N	Ν	Ν	Ν	Ν	Ν	Ν	0
InstallationType	VARCHAR(30)	Code indicating the type of installation required: • Underground • Overhead	R/N	M/N	M/N	Ν	Ν	Ν	N	Ν	N	N	Ν	Ν	Ν	Ν	Ν	N	0

1 January 2021

Page 46 of 54





Field	Format	Definition	Supply Service Works Allocate NMI	Supply Service Works Establish T/TP/P	Supply Service Works Supply Alteration	Supply Service Works Temporary Isolation - All	Supply Service Works Supply Abolishment	Supply Service Works Tariff Change	Re-energisation	De-energisation	Special Read	Metering Service Works Install Meter	Metering Service Works Move Meter	Metering Service Works Exchange Meter	Metering Service Works Remove Meter	Metering Service Works Install Controlled Load	Metering Service Works Meter Reconfiguration	Metering Service Works Meter Investigation - All AND Reseal Device and ChangeTimeSwitch	Miscellaneous
		Not Required for a "Cancel" ServiceOrderRequest.																	
OffPeakRequirem ents	VARCHAR(240)	Details of any off-peak requirements, For Example: • Space heating • Climate saver • Hot water • Pool Pump Not Required for a "Cancel" <u>ServiceOrderRequest.</u>	R/N	R/N	R/N	Ν	Ν	R/N	Ν	Ν	Ν	R/N	Ν	R/N	Ν	Ν	Ν	Ν	0
MeterInstallCode	CHAR(8)	Not Required for a "Cancel" ServiceOrderRequest.	Ν	Ν	Ν	Ν	Ν	R/N	Ν	Ν	Ν	R/N	Ν	R/N	Ν	Ν	Ν	Ν	0
SwitchingServiceR equired	VARCHAR(80)	Recipient expected to provide and install a switching service (e.g. timeswitch or ripple controller) For Example: • In the <i>meter</i> • External to the <i>meter</i> Not Required for a "Cancel" <u>ServiceOrderRequest</u> .	Ν	R/N	R/N	Ν	Ν	Ν	Ν	Ν	Ν	R/N	Ν	Ν	Ν	R/N	Ν	Ν	0
ProposedTariff	VARCHAR(10)	The new Network Tariff required by the Initiator. Allowed values are the Network's Tariff Code as approved by the Regulator and recorded in MSATS at the Meter register ID level. The field can be repeated as necessary where multiple tariffs are required. Not Required for a "Cancel" <u>ServiceOrderRequest</u> .	Ν	Ν	Ν	Ν	Ν	M/N	Ν	Ν	Ν	M/N	Ν	M/N	Ν	Ν	R/N	Ν	O/ N

IEC



4.2. ServiceOrderResponse Transaction Data

B2B PROCEDURE: SERVICE ORDER PROCESS

- Key
 M
 Mandatory (must be provided in all situations).

 R
 =
 Required (if this information is available or has changed).

 O
 =
 Optional (may be provided).

 N
 =
 Not required (not to be provided).

Table 14 Service Order Transaction

Field	Format	Definition	All Responses
ResponseType	VARCHAR(15)	A code used to indicate Closure = closing out a Service Order.	М
ServiceOrderID	VARCHAR(15)	Initiator defined reference, used for reference and tracking. This is the same field as the one provided in the Initiator's <u>ServiceOrderRequest</u> . The Format must match exactly that used in the <u>ServiceOrderRequest</u> (including leading or trailing zeros and spaces). This is the same field as the one in the MDFF file. Format must exactly match that used in the <u>ServiceOrderRequest</u> (including leading or trailing zeros and spaces).	М
InitiatorID	VARCHAR(10)	The Participant ID of the Initiator of the ServiceOrderRequest to which this response is related.	М
RecipientID	VARCHAR(10)	This is the Participant ID of the Recipient. This is the party providing the Service Order response.	М
NMI	CHAR(10)	<i>NMI</i> (as used by MSATS). This field is Mandatory for all Responses except Responses Service Work <u>ServiceOrderRequest</u> with a sub type of Allocate <i>NMI</i> Requests with a ServiceOrderStatus of "Not Completed".	M/N
NMIChecksum	CHAR(1)	NMI Checksum (as used by MSATS).	0
ServiceOrderAddress	ADDRESS	Site/Service Point address in a structured format where available, otherwise unstructured. For details of the ADDRESS structure, refer B2B Procedure Technical Specification. This field is Mandatory if the <i>NMI</i> is not provided in the Response.	M/N
ServiceOrderStatus	VARCHAR(20)	Indicates status of Service Order. Completed = Completed. Partially Completed =Partially Completed (primary work done, but not all aspects of the request were completed – see relevant <i>ExceptionCodes</i>). Not Completed =Not completed (primary work not done - see relevant <i>ExceptionCodes</i>). Note: "Primary work" means the activity described by the <i>ServiceOrderType</i> field. The <i>SpecialNotes</i> field must be used if a <i>ServiceOrderStatus</i> of "Partially Completed" or "Not Completed" is used.	Μ
ExceptionCode	VARCHAR(80)	Note: this field is Mandatory if <i>ServiceOrderStatus</i> is "Not Completed" or "Partially Completed" (refer 2.10.a). The following exception codes should be used where the <i>ServiceOrderStatus</i> is "Not Completed". "Unable To Access" "No Supply" "Unsafe" "Initiator Cancellation" "Recipient Cancellation" "Other" "Uhknown Load" "Documentation Not Provided" "Request Submitted By Another Initiator"	M/R



Field	Format	Definition	es
			All Responses
		"De-energisation Not Completed Due To A Re-energisation" "Tariff Change Not Approved" "Inadequate infrastructure" "Life Support" "No Comms" "Unknown Connection Status" "Site Already Energised" "Shared Supply Point" "Metering not compatible with proposed Tariff Change" The following codes are specific to De-energisation Service Orders where the ServiceOrderStatus is "Not Completed". "Customer Prevented" "Customer On-Site" "New Customer On-Site" "New Customer On-Site" "New Customer On-Site" "Sensitive Load" The following exception codes should be used where the ServiceOrderStatus is "Partially Completed ": "Metering Problem" "Reading Problem" "Meter Not Retrieved" The following exception codes may be used where the ServiceOrderStatus is "Completed ": "Meter Not Retrieved" The following exception codes may be used where the ServiceOrderStatus is "Completed ": "Meter Reading Only Undertaken Due To Prior Re-energisation"	
ActualDateAndTime	DATETIME	Actual date and time work was attempted or completed. Where the <u>ServiceOrderRequest</u> is not attempted (for example when it is cancelled), this field must be populated with the date and time of the cancellation in the Recipient's system.	Μ
SpecialNotes	VARCHAR(240)	Any special notes related to the Request and fieldwork that the Recipient wishes to make the Initiator aware of. This field is Mandatory if an <i>ExceptionCode</i> value of "Other", "Recipient Cancellation", or "Documentation Not Provided" is provided, or a <i>ServiceOrderStatus</i> of "Partially Completed" or "Not Completed" is used.	M/O
RecipientContactName	PERSON NAME	Contact name of Recipient, to be provided where Initiator may need to contact the Recipient.	0
RecipientContactTeleph oneNumber	TELEPHONE	Contact telephone number of Recipient. This is mandatory where the <i>RecipientContactName</i> is populated. A maximum of three telephone numbers must be provided.	0
RecipientReference	VARCHAR(15)	Recipient defined reference, used for reference and tracking. Not necessarily unique. This field is for information only and must not be used for validation of the Response.	R
ProductCode	VARCHAR(10)	Standard Codes: "No Charge" = used where there is no fee for the service provided. "Cost TBA" = Used where the Recipient needs to do further investigation to determine what work was attempted or completed at the Site. Refer section 2.10.c. "As Quoted" = Used where the parties have previously agreed the price for the work. At least one <i>ProductCode</i> must be provided in all Jurisdictions. This field repeats to allow provision of details for multiple <i>Product</i> <i>Codes</i> .	Μ





4.3. BusinessAcceptance/Rejection Transaction Data

- Key

 M =
 Mandatory (must be provided in all situations).

 R =
 Required (if this information is available or has changed).

 O =
 Optional (may be provided).

 N =
 Not relevant (not to be provided).

Table 15 Business Acceptance Rejection data

Field	Format	Definition	All ServiceOrderTypes
EventCode	NUMERIC(4)	A code to indicate acceptance or the reason for the rejection.	М
KeyInfo	VARCHAR(15)	The Service Order of the transaction being accepted or rejected.	М
Context	EVENT CONTEXT	The Data Element in the received Business Document (e.g. RequiredDate) that causes the Event.	0
Explanation	UNLIMITED VARCHAR	An explanation of the event. Must be provided where the Business Event requires an Explanation.	M/O

4.3.1. Applicable Events and their EventCodes

- (a) Participants must use the most relevant Business Event(s). Where multiple *EventCode(s)* are applicable these may be provided.
- (b) Below is the reference table for Business Events that can apply to this process and the relevant Business Signals.

Table 16 Business Event Codes

Business Document	Business Signal	Business Event	Explanation Required	Severity	EventCode	Relevant Procedure clause or Reference Notes
ServiceOrderRequest	BusinessAcceptance/Rej ection	ServiceOrderSubType does not match ServiceOrderType.	No	Error	1910	
		Unable to perform the work within the	Yes	Warning	1912	
		Required Timeframe, alternative date provided in <i>Explanation</i> .	Yes	Error	2000	
		Unable to perform the work after hours, alternative time provided in <i>Explanation</i> .	Yes	Warning	1940	
		alternative time provided in <i>Explanation</i> .	Yes	Error	2001	
		New Request with previously used ServiceOrderID.	No	Error	1914	
		Recipient does not support this ServiceOrderType or ServiceOrderSubType.	No	Error	1915	
		The Request falls outside the Recipient's regulatory obligations.	Yes	Error	1957	
		Invalid AppointmentReference.	No	Error	1916	
		Unable to cancel <u>ServiceOrderRequest</u> . Requested work has commenced or is completed.	No	Error	1917	2.8
		NMI already allocated for this address.	No	Error	1918	
		Requested <i>metering</i> configuration is incorrect.	Yes	Error	1919	
		No Meter At Site.	No	Error	1941	When a <u>ServiceOrderRequest</u> requires a <i>meter</i> to be present at the Site but there is no <i>meter</i> installed at the Site.

Business Document	Business Signal	Business Event	Explanation Required	Severity	EventCode	Relevant Procedure clause or Reference Notes
		Unable To Cancel, Original Request Not Received.	No	Error	1937	2.8. – Used where a "Cancel" <u>ServiceOrderRequest</u> is received without a matching "New" <u>ServiceOrderRequest</u> .
		Previous Cancellation Already Processed.	No	Error	1938	2.8.– Used where a "New" <u>ServiceOrderRequest</u> is received after "Cancel" version of the same Request has been rejected.
		Initiator Is Not Permitted To Raise This Service Order Type.	No	Error	1945	
		Rejection – Site already de-energised.	No	Error	1944	
		Request submitted by another Initiator.	No	Error	1956	
		ServiceOrderID value of the original Request that was rejected is not in SpecialInstructions.	No	Error	1955	
		ScheduledDate greater than 100 calendar days in the future.	No	Error	1954	
		Documentation required.	No	Warning	1953	
		"Replace" <u>ServiceOrderRequest</u> sent without the prior agreement of the Recipient.	No	Error	1967	
		Unable To Cancel, Original Request Rejected.	No	Error	1964	
		Invalid Multiple Service Order Combination.	Yes	Error	1952	
		Unable to perform the work due to unacceptable notice period provided, alternative time provided in Explanation.	Yes	Error	2002	
		Unable to perform Service Order due to communications disabled.	Yes	Error	2004	
		Unable to perform Service Order as communications does not exist.	Yes	Error	2005	
		Service Not Provided.	No	Error	2006	
		No Contract for service.	No	Error	2007	

Business Document	Business Signal	Business Event	<i>Explanation</i> Required	Severity	EventCode	Relevant Procedure clause or Reference Notes
		No Comms.	No	Error	2009	
		Unknown Connection Status.	Yes	Error	2010	
		Meter Not Retrieved.	No	Warning	2011	
		Site Already Energised.	No	Warning	2012	
		Shared Supply Point.	Yes	Error	2013	
		Tariff Change Not Approved.	Yes	Error	2014	
ServiceOrderResponse	BusinessAcceptance/Rej ection	ActualDateAndTime is after the date and time the ServiceOrderResponse was sent.	No	Error	1921	
		Product Code does not match requested work.	No	Warning	1951	
ServiceOrderAppointmentN otification	BusinessAcceptance/Rej ection	Appointment Notification does not match a <u>ServiceOrderRequest</u> .	No	Error	1922	
AII	<u>All</u>	Accept.	No	Information	0	Standard aseXML Code.
		Data missing. Details provided in Explanation.	Yes	Error	201	Standard aseXML Code. Used where data with a usage of Required in the Procedure is missing.
		Invalid data. Details provided in Explanation.	Yes	Error	202	Standard aseXML Code. Covers situations where the data in individual or combinations of fields is invalid.
		Mandatory field not populated. Missing field(s) listed in <i>Explanation</i> .	Yes	Error	1950	Used where a field with a usage of Mandatory in the Procedure is not supplied.
		NMIChecksum invalid.	No	Error	1924	
		Recipient did not initiate Request.	Yes	Error	206	Standard aseXML Code.
		Recipient is not responsible for the supplied <i>NMI</i> .	Yes	Error	1923	