

# B2B PROCEDURE: CUSTOMER AND SITE DETAILS NOTIFICATION PROCESS

PREPARED BY: AEMO Markets

/ERSION: 3.2

EFFECTIVE DATE: 01 February 2019

STATUS: <u>DraftFinal</u>

# Approved for distribution and use by:

APPROVED BY: Information Exchange Committee

DATE: <u>20-23</u> / 07 / 2018



# **VERSION RELEASE HISTORY**

Version	Date	Author	Comments
2.0	13/11/2013	AEMO	Updates to capture QC 776 CSDN Project Changes
2.1	15/05/2014	AEMO	Update to Customer Details Reconciliation Process
2.2	21/11/2014	AEMO	Minor amendment update from previous 2.1 consultation.  Updated version numbers and release date to retain version numbering with other B2B Procedures.
3.0	06/03/2017	AEMO	Update based on rules changes:  National Electricity Amendment (Expanding Competition in Metering and Related Services) Rule 2015 No. 12;  National Electricity Amendment (Embedded Networks) Rule 2015 No. 15; and  National Electricity Amendment (Updating the Electricity B2B Framework) Rule 2016 No. 6.
3.1	01/12/2017	AEMO	Update based on IEC B2B Procedure Errata
3.2	20/7/2018	AEMO	Updated based on rule change:     National Energy Retail Amendment (Strengthening protections for customers requiring life support equipment) Rule 2017 No. 3



# **CONTENTS**

<u>1</u>	INTRODUCTION	<u>6</u> 5
<u>1.1.</u>	Purpose and Scope	<u>65</u>
1.2.	Definitions and Interpretation	<u>65</u>
1.3.	Related Documents	<u>65</u>
<u>1.4.</u>	Guidance Notes	<u>76</u>
2.	TRANSACTION LIST AND PROCESS	87
2.1.	Transaction List	87
2.2.	Process Diagrams	<u>87</u>
3.	TIMING REQUIREMENTS	13 <del>12</del>
3.1.	Definition of Timing Points and Timing Periods	13 <del>12</del>
3.2.	Other Timing Requirements	15 <del>12</del>
4.	BUSINESS RULES	<u>1514</u>
4.1.	Common Business Rules for Notifications	<u>1514</u>
4.2.		<u>1645</u>
4.3.	Customer Details Notification	<u>1615</u>
4.4.	Customer Details Reconciliation	<u>1716</u>
4.5.	Life Support Notification	<u>1716</u>
	Life Support Request	<u>1847</u>
4.7.	* *	<u>1817</u>
<u>4.8.</u> 4.9.	Site Access Request Site Access Notification	<u>19<del>17</del></u> 19 <del>18</del>
4.9.	Site Access Notification	<u>19+0</u>
_	TRANSACTIONS	2040
<u>5.</u>	TRANSACTIONS	<u>20</u> 19
<u>5.</u> 5.1.	CustomerDetailsRequest Data	<u>2019</u> 2019
5.1. 5.2.		
5.1. 5.2. 5.3.	CustomerDetailsRequest Data CustomerDetailsNotification Data SiteAccessRequest Data	20 <del>19</del>
5.1. 5.2.	CustomerDetailsRequest Data CustomerDetailsNotification Data SiteAccessRequest Data	20 <del>19</del> 22 <del>21</del>
5.1. 5.2. 5.3. 5.4. 5.5.	CustomerDetailsRequest Data CustomerDetailsNotification Data SiteAccessRequest Data SiteAccessNotification Data LifeSupportNotification Data	2019 2221 2423 2423 2625
5.1. 5.2. 5.3. 5.4. 5.5. 5.6.	CustomerDetailsRequest Data CustomerDetailsNotification Data SiteAccessRequest Data SiteAccessNotification Data LifeSupportNotification Data LifeSupportRequest Data	2019 2224 2423 2423 2625 2928
5.1. 5.2. 5.3. 5.4. 5.5. 5.6.	CustomerDetailsRequest Data CustomerDetailsNotification Data SiteAccessRequest Data SiteAccessNotification Data LifeSupportNotification Data	2019 2221 2423 2423 2625
5.1. 5.2. 5.3. 5.4. 5.5. 5.6. 5.7.	CustomerDetailsRequest Data CustomerDetailsNotification Data SiteAccessRequest Data SiteAccessNotification Data LifeSupportNotification Data LifeSupportRequest Data	2019 2224 2423 2423 2625 2928
5.1. 5.2. 5.3. 5.4. 5.5. 5.6. 5.7.	CustomerDetailsRequest Data CustomerDetailsNotification Data SiteAccessRequest Data SiteAccessNotification Data LifeSupportNotification Data LifeSupportRequest Data BusinessAcceptance/Rejection	2019 2224 2423 2423 2625 2928 2928
5.1. 5.2. 5.3. 5.4. 5.5. 5.6. 5.7.	CustomerDetailsRequest Data CustomerDetailsNotification Data SiteAccessRequest Data SiteAccessNotification Data LifeSupportNotification Data LifeSupportRequest Data BusinessAcceptance/Rejection	2019 2221 2423 2423 2625 2928 2928
5.1. 5.2. 5.3. 5.4. 5.5. 5.6. 5.7. 4 1.1 1.2	CustomerDetailsRequest Data CustomerDetailsNotification Data SiteAccessRequest Data SiteAccessNotification Data LifeSupportNotification Data LifeSupportRequest Data BusinessAcceptance/Rejection  INTRODUCTION Purpose and Scope	2019 2221 2423 2423 2625 2928 2928 5
5.1. 5.2. 5.3. 5.4. 5.5. 5.6. 5.7. 1.1. 1.2. 1.3.	CustomerDetailsRequest Data CustomerDetailsNotification Data SiteAccessRequest Data SiteAccessNotification Data LifeSupportNotification Data LifeSupportRequest Data BusinessAcceptance/Rejection  INTRODUCTION Purpose and Scope Definitions and Interpretation	2019 2221 2423 2423 2625 2928 2928 5 5 5
5.1. 5.2. 5.3. 5.4. 5.5. 5.6. 5.7. 1.1. 1.2. 1.3. 1.4.	CustomerDetailsRequest Data CustomerDetailsNotification Data SiteAccessRequest Data SiteAccessNotification Data LifeSupportNotification Data LifeSupportRequest Data BusinessAcceptance/Rejection  INTRODUCTION Purpose and Scope Definitions and Interpretation Related Documents Guidance Notes	2019 2221 2423 2423 2625 2928 2928 5 5 5 5
5.1. 5.2. 5.3. 5.4. 5.5. 5.6. 5.7. 1.1. 1.2. 1.3. 1.4.	CustomerDetailsRequest Data CustomerDetailsNotification Data SiteAccessRequest Data SiteAccessNotification Data LifeSupportNotification Data LifeSupportRequest Data BusinessAcceptance/Rejection  INTRODUCTION Purpose and Scope Definitions and Interpretation Related Documents Guidance Notes  TRANSACTION LIST AND PROCESS	2019 2221 2423 2423 2625 2928 2928 5 5 6
5.1. 5.2. 5.3. 5.4. 5.5. 5.6. 5.7. 1.1. 1.2. 1.3. 1.4. 2.	CustomerDetailsRequest Data CustomerDetailsNotification Data SiteAccessRequest Data SiteAccessNotification Data LifeSupportNotification Data LifeSupportRequest Data BusinessAcceptance/Rejection  INTRODUCTION Purpose and Scope Definitions and Interpretation Related Documents Guidance Notes	2019 2221 2423 2423 2423 2625 2928 2928 5 5 6 7
5.1. 5.2. 5.3. 5.4. 5.5. 5.6. 5.7. 1 1.1. 1.2. 1.3. 1.4. 2 2.1. 2.2.	CustomerDetailsRequest Data CustomerDetailsNotification Data SiteAccessRequest Data SiteAccessNotification Data LifeSupportNotification Data LifeSupportRequest Data BusinessAcceptance/Rejection  INTRODUCTION Purpose and Scope Definitions and Interpretation Related Documents Guidance Notes  TRANSACTION LIST AND PROCESS  Transaction List Process Diagrams	2019 2224 2423 2423 2625 2928 2928 5 6 7 7 7
5.1. 5.2. 5.3. 5.4. 5.5. 5.6. 5.7. 1.1. 1.2. 1.3. 1.4. 2.1. 2.2. 3.	CustomerDetailsRequest Data CustomerDetailsNotification Data SiteAccessRequest Data SiteAccessNotification Data LifeSupportNotification Data LifeSupportRequest Data BusinessAcceptance/Rejection  INTRODUCTION Purpose and Scope Definitions and Interpretation Related Documents Guidance Notes  TRANSACTION LIST AND PROCESS Transaction List Process Diagrams  TIMING REQUIREMENTS	2019 2221 2423 2423 2625 2928 2928 5 6 7 7 7
5.1. 5.2. 5.3. 5.4. 5.5. 5.6. 5.7. 1.1. 1.2. 1.3. 1.4. 2.1. 2.1. 2.2. 3.1.	CustomerDetailsRequest Data CustomerDetailsNotification Data SiteAccessRequest Data SiteAccessNotification Data LifeSupportNotification Data LifeSupportRequest Data BusinessAcceptance/Rejection  INTRODUCTION Purpose and Scope Definitions and Interpretation Related Documents Guidance Notes  TRANSACTION LIST AND PROCESS Transaction List Process Diagrams TIMING REQUIREMENTS Definition of Timing Points and Timing Periods	2019 2221 2423 2423 2625 2928 2928 5 6 7 7 7 12
5.1. 5.2. 5.3. 5.4. 5.5. 5.6. 5.7. 1.1. 1.2. 1.3. 1.4. 2.1. 2.1. 2.2. 3.1.	CustomerDetailsRequest Data CustomerDetailsNotification Data SiteAccessRequest Data SiteAccessNotification Data LifeSupportNotification Data LifeSupportRequest Data BusinessAcceptance/Rejection  INTRODUCTION Purpose and Scope Definitions and Interpretation Related Documents Guidance Notes  TRANSACTION LIST AND PROCESS Transaction List Process Diagrams  TIMING REQUIREMENTS	2019 2221 2423 2423 2625 2928 2928 5 6 7 7 7 12
5.1. 5.2. 5.3. 5.4. 5.5. 5.6. 5.7. 1. 1.2. 1.3. 1.4. 2.1. 2.1. 3.1. 3.2. 4.	CustomerDetailsRequest Data CustomerDetailsNotification Data SiteAccessRequest Data SiteAccessNotification Data LifeSupportNotification Data LifeSupportRequest Data BusinessAcceptance/Rejection  INTRODUCTION Purpose and Scope Definitions and Interpretation Related Documents Guidance Notes  TRANSACTION LIST AND PROCESS Transaction List Process Diagrams TIMING REQUIREMENTS Definition of Timing Points and Timing Periods	2019 2224 2423 2423 2625 2928 2928 5 6 7 7 7



## B2B PROCEDURE: CUSTOMER AND SITE DETAILS NOTIFICATION PROCESS

4.2.	Customer Details Request	<del>15</del>
<del>4.3.</del>	Customer Details Notification	15
4.4.	Customer Details Reconciliation	16
4.5.	-Life Support	16
4.6.	Life Support Reconciliation	17
4.7.	—Site Access Request	17
4.8.	Site Access Notification	18
<u>5.</u> —	TRANSACTIONS	19
<u>5.1.</u>	—CustomerDetailsRequest Data	19
5.2.	CustomerDetailsNotification Data	21
<u>5.3.</u>	SiteAccessRequest Data	23
5.4.	SiteAccessNotification Data	23
5.5	LifeSupportNotification Data	25
5.6.	LifeSupportRequest Data	28
5.7.		28

# **FIGURES**

Figure 1: Notifications Process - Generic Notifications Process	<u>9</u> 8
Figure 2: Overview of generic request and notification process	<u>10</u> 9
Figure 3: Overview of Customer Details Reconciliation Process	<u>11</u> 10
Figure 4: Overview of Life Support Reconciliation Process	<u>12</u> 11

# **TABLES**

Table 1: Related Documents	<u>6</u> 5
Table 2: Guidance Notes	<u>7</u> 6
Table 3: Timing Point Definitions	<u>13</u> 12
Table 4: Timing Period Definitions	<u>13</u> 12
Table 5: Data Requirements for CustomerDetailsRequest	<u>20</u> 19

01 February 2019 Page 4 of 30



## B2B PROCEDURE: CUSTOMER AND SITE DETAILS NOTIFICATION PROCESS

Table 6: Data Requirements for CustomerDetailsNotification	<u>22</u> 21
Table 7: Data Requirements for SiteAccessRequest	<u>24</u> 22
Table 8: Data Requirements for SiteAccessNotification	<u>24</u> 23
Table 9: Data Requirements for LifeSupportNotification	<u>26</u> 24
Table 10: Data Requirements for LifeSupportRequest	<u>29</u> 27
Table 11: BusinessAcceptance/Rejection	<u>29</u> 27
Table 12: Business Events	3028

01 February 2019 Page 5 of 30



## 1. INTRODUCTION

## 1.1. Purpose and Scope

- (a) This B2B Procedure: Customer and Site Details Notification Process (Procedure) is published by AEMO in accordance with clause 7.17.3 of the NER.
- (b) This Procedure specifies the standard process and data requirements for the communication, updates and reconciliation of Customer, <u>Life Support</u> and -Site details.
- C) This Procedure has effect only for the purposes set out in the NER and NERR. All other national and jurisdictional regulatory instruments and codes prevail over this Procedure to the extent of any inconsistency.
- (d) The Life Support Request and the Life Support Notification have been created to enable industry participants to meet their obligations under the NERR. Participants are responsible to ensure that they are meeting their obligations. The AER will be the determining body as to whether participants are meeting their obligations.

## 1.2. Definitions and Interpretation

- (a) The Retail Electricity Market Procedures Glossary and Framework:
  - (i) is incorporated into and forms part of this Procedure; and
  - (ii) should be read with this Procedure.
- (b) In the event of any inconsistency between this Procedure and the B2B Procedure: Technical Delivery Specification unless this Procedure provides otherwise, the relevant B2B Technical Delivery Specification shall prevail to the extent of the inconsistency.
- (c) The terms Initiator and Recipient have been used throughout the document to designate the sender and receiver of each transaction. Where a specific role is called out, the transaction should only be sent and received by the designated role (e.g. Current Retailer, DNSP, MPB).
- (d) All times (related to the conduct of the work) refer to the local time for the Site (where the work requested is to be carried out). Local time is inclusive of daylight saving time changes.

## 1.3. Related Documents

# **Table 1: Related Documents**

Title	Location
Retail Electricity Market Procedures – Glossary and Framework	http://www.aemo.com.au/Electricity/National-Electricity-Market- NEM/Retail-and-metering/Glossary-and-Framework
B2B Procedure Technical Delivery Specification	
B2B Procedure Service Order Process	
B2B Procedure Meter Data Process	
B2B Procedure One Way Notification Process	
B2B Guide	
Metrology Procedure: Part A	http://www.aemo.com.au/Electricity/National-Electricity-Market- NEM/Retail-and-metering

Page 6 of 30



## 1.4. Guidance Notes

- (a) This document contains Guidance Notes that provides the reader with a reference point where an obligation for services is provided for in the NEM.
- (b) A number of timing requirements that represent common industry practice have also been included. These timings are not associated with the communication of B2B transactions, do not have a head of power and are not enforceable.
- (c) Guidance Notes are indicated by the use of [Guidance Note #] at the commencement of the clause in this procedure and highlighted in grey.
- (d) The table below lists the document or documents for reference.

## **Table 2: Guidance Notes**

Reference	Document Name		
[Guidance Note 1]	This is an accepted or common industry practice that does not reference a specific legal or jurisdictional requirement		
[Guidance Note 2]	National Energy Retail Rules (NERR)		
[Guidance Note 3]	Service Level Procedure Metering Data Provider Services		
[Guidance Note 4]	dance Note 4] National Electricity Rules (NER)		
[Guidance Note 5]	Essential Services Commission (ESC) Electricity Distribution Code (Victoria)		
[Guidance Note 6]	Service Level Procedures: Metering Provider Services		
[Guidance Note 7]	ote 7] Victorian Electricity Distributors Service & Installation Rules		
[Guidance Note 8]	] SA Power Networks Service & Installation Rules		
[Guidance Note 9]	nce Note 9] Electricity Distribution Network Code (Queensland)		
[Guidance Note 10]	Metrology Procedures – Part B		
[Guidance Note 11]	Electricity Distribution Code (South Australia)		



## 2. TRANSACTION LIST AND PROCESS

# 2.1. Transaction List

- (a) Included in this procedure are the following transactions:
  - (i) <u>CustomerDetailsNotification</u>
  - (ii) <u>CustomerDetailsRequest</u>
  - (iii) SiteAccessNotification
  - (iv) SiteAccessRequest
  - (v) <u>Life\_Support\_Notification</u>
  - (vi) <u>Life-Support-Request</u>

## 2.2. Process Diagrams

- a) Figures 1-5-4 show the entire processes for the provision and reconciliation of Customer details, Life Support Details and Site aAccess data, including:
  - (i) Where the <u>CustomerDetailsNotification</u> is provided by the Recipient in response to an Initiator's <u>CustomerDetailsRequest</u>. On most occasions, the <u>CustomerDetailsNotification</u> will be provided without an associated <u>CustomerDetailsRequest</u>. In this case, the Initiator will provide the Recipient with the required <u>CustomerDetailsNotification</u>.
  - (ii) Where an Initiator sends a <u>SiteAccessRequest</u> and a Recipient sends a <u>SiteAccessNotification</u>.
  - (iii) Where an Initiator sends a <u>Life-Support-Request</u> and a Recipient sends a <u>Life-Support Notification</u>.

(iii)(iv) Reconciliation of Customer or Life Support Details.

(b) The triangles at the bottom of Figures 1-54 indicate the timing points for the process.



Figure 1: Notifications Process - Generic Notifications Process

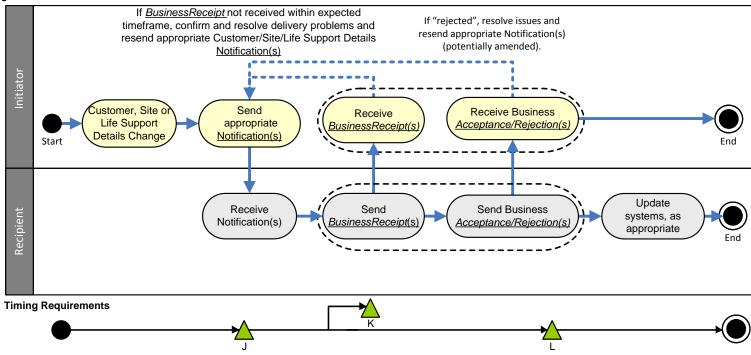




Figure 2: Overview of generic request and notification process

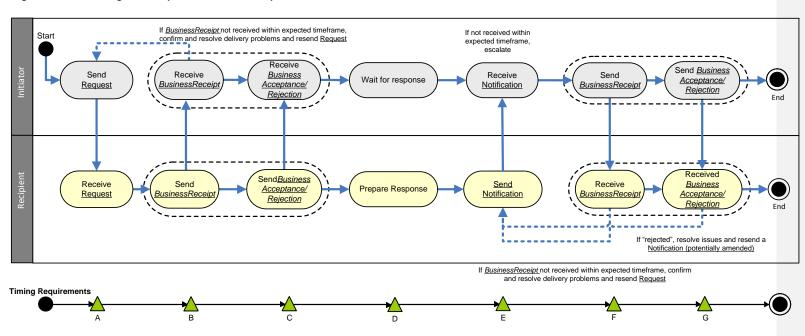




Figure 3: Overview of Customer Details Reconciliation Process

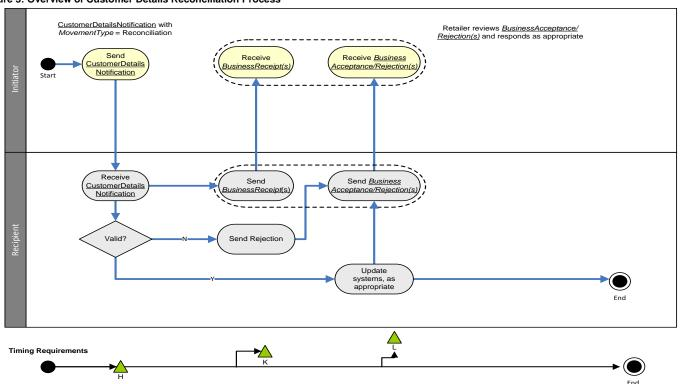
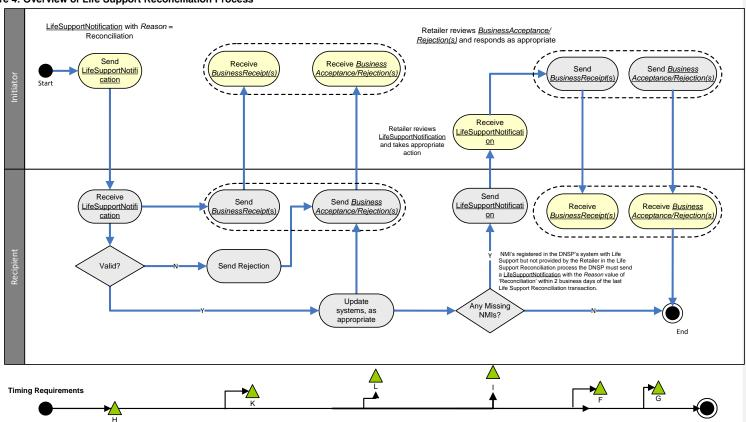




Figure 4: Overview of Life Support Reconciliation Process



Page 12 of 30



# 3. TIMING REQUIREMENTS

# 3.1. Definition of Timing Points and Timing Periods

- (a) The Timing Points are shown in Figures 1-54.
- (b)(a) For additional Timing Requirements for the Life Support Reconciliation process, refer to section
- (c)(b) The Timing Requirements for the <u>BusinessReceipt</u> and the <u>BusinessAcceptance/Rejection</u> for the <u>SiteAccessNotification</u> are identical to those for the <u>CustomerDetailsNotification</u> all transaction notifications are the same.
- (d)(c) The Timing Requirements for the <u>BusinessReceipt</u> and the <u>BusinessAcceptance/Rejection</u> for the <u>SiteAccessRequest</u> are identical to those for the <u>CustomerDetailsRequestall transaction</u> requests are the same.
- (d) The Timing Points are defined in Table 3-Table 3. For additional Timing Requirements for the Life Support Reconciliation process, refer to section 4.6.
- (e) For additional Timing Requirements for the Life Support Reconciliation process, refer to section 4.7.

## **Table 3: Timing Point Definitions**

Timing Point	Definition
A	When an Initiator issues a Request to a Recipient
В	When an Initiator receives a <u>BusinessReceipt</u> for a <u>Request</u> from the Recipient.
С	When an Initiator receives a <u>BusinessAcceptance/Rejection</u> for a <u>Request</u> from the Recipient.
D	When the Request has been actioned.
E	When the Recipient sends a Notification to the Initiator
F	When the Recipient receives a <u>BusinessReceipt</u> for a Notification from the Initiator.
G	When the Recipient receives a <u>BusinessAcceptance/Rejection</u> for a Notification from the Initiator.
Н	When the Initiator issues a Customer Details Reconciliation or Life Support Reconciliation to a Recipient.
1	When the Recipient issues a <u>LifeSupportNotification</u> to an Initiator about a Life Support Reconciliation under section 4.67.
J	When the Initiator sends a Notification to the Recipient.
K	When the Initiator receives a <u>BusinessReceipt</u> for a Notification from the Recipient.
L	When the Initiator receives a <u>BusinessAcceptance/Rejection</u> for a Notification from the Recipient.

# (f) The Timing Periods are defined in Table 4:

## Table 4: Timing Period Definitions

able 4. Tilling Ferrou Definitions			
Timing Period	Description of Timing Period	Usage	
<u>BusinessReceipts</u> for Requests	From the sending of the Request by the Initiator to the receipt of the BusinessReceipt for the Request from the Recipient.  Commences at Timing Point A and ends at Timing Point B.	Used by the Initiator to determine whether a <u>Request</u> has been received and can be read.  If the <u>BusinessReceipt</u> has not been received before this period expires, the Initiator may escalate the non-receipt, resend the original request, or do both.	
<u>BusinessAcceptance/Rejection</u> for Requests	From the sending of the Request by the Initiator to the receipt of the BusinessAcceptance/Rejection for the Request from the Recipient.  Commences at Timing Point A and ends at Timing Point C.	Used by the Initiator to determine whether a Request has been accepted (and will subsequently be actioned by the Recipient). If the BusinessAcceptance/Rejection has not been received before this period expires, the Initiator may escalate the non-receipt.	



Timing Period	Description of Timing Period	Usage
Providing a CustomerDetailsNotification	From receipt of the CustomerDetailsRequest to the sending of the CustomerDetailsNotification by the Recipient. Commences at Timing Point A and ends at Timing Point E.	If the <u>CustomerDetailsNotification</u> has not been received before this period expires, the Initiator may escalate the non-receipt.
Providing a <u>SiteAccessNotification</u>	From receipt of the <u>SiteAccessRequest</u> to the sending of the <u>SiteAccessNotification</u> by the Recipient. Commences at Timing Point A and ends at Timing Point E.	If the <u>SiteAccessNotification</u> has not been received before this period expires, the Initiator may escalate the non-receipt.
Providing a <u>LifeSupportNotification</u>	From receipt of the LifeSupportRequest to the sending of the LifeSupportNotification by the Recipient. Commences at Timing Point A and ends at Timing Point E.	If the <u>LifeSupportNotification</u> has not been received before this period expires, the Initiator may escalate the non-receipt.
BusinessReceipts for Notifications	From the sending of the Notification by the Recipient to the receipt of a <u>BusinessReceipt</u> for the Notification from the Initiator. Commences at Timing Point E and ends at Timing Point F.	Used by the Recipient to determine whether a Notification has been received and can be read. If the <u>BusinessReceipt</u> has not been received before this period expires, the Recipient may escalate the non-receipt, resend the original notification, or do both.
<u>BusinessAcceptance/Rejection</u> for Notifications	From the sending of the Notification by the Recipient to the receipt of a <u>BusinessAcceptance/Rejection</u> for the Notification from the Initiator.  Commences at Timing Point E and ends at Timing Point G.	Used by the Recipient to determine whether the response has been accepted by the Initiator and the request can be closed.  If the <u>BusinessAcceptance/Rejection</u> has not been received before this period expires, the Recipient may escalate the non-receipt.
<u>BusinessReceipts</u> for Notifications	From the sending of the Notification by the Initiator to the receipt of a <u>BusinessReceipt</u> for the Notification from the Recipient Commences at Timing Point J and ends at Timing Point K.	Used by the Initiator to determine whether a Notification has been received and can be read.  If the <u>BusinessReceipt</u> has not been received before this period expires, the Initiator may escalate the non-receipt, resend the original notification, or do both.
<u>BusinessAcceptance/Rejection</u> for Notifications	From the sending of the Notification by the Initiator to the receipt of a <u>BusinessAcceptance/Rejection</u> for the Notification from the Recipient.  Commences at Timing Point J and ends at Timing Point L.	Used by the Initiator to determine whether the response has been accepted by the Recipient and the request can be closed. If the <u>BusinessAcceptance/Rejection</u> has not been received before this period expires, the Initiator may escalate the non-receipt.
Providing a <u>LifeSupportNotification</u> as part of a Life Support Reconciliation under section 4.67.	From the initiation of the Life Support Reconciliation to when the Recipient is expected to raise any <u>LifeSupportNotifications</u> to the Initiator. Commences at Timing Point H and ends at Timing Point I.	Used by the Recipient to send a <u>LifeSupportNotifications</u> for <i>NMIs</i> with Life Support but were not provided by the Initiator in the Life Support Reconciliation.



## 3.2. Other Timing Requirements

- (a) [Guidance Note 1] Timing requirements for the <u>CustomerDetailsNotification</u>.

  <u>LifeSupportNotification</u> and <u>SiteAccessNotification</u> can be agreed between the Initiator and the Recipient.
- (b) Timing requirement for <u>BusinessReceipts</u> is set out in the B2B Procedure Technical Delivery Specification.
- (c) Timing requirement for <u>BusinessAcceptance/Rejection</u> for Notifications is set out in the B2B Procedure Technical Delivery Specification.
- (d) [Guidance Note 2] Subject to clause (a), the Retailer provides a <u>CustomerDetailsNotification</u> within two Business Days of receiving the <u>CustomerDetailsRequest</u>.
- (e) [Guidance Note 2] In the absence of a relevant request, the <u>CustomerDetailsNotification</u> and/or <u>SiteAccessNotification</u> must be provided within one business day of the relevant data being updated or changed.
- (f) [Guidance Note 1] A Current Retailer must send a <u>CustomerDetailsNotification</u> within five business days of the following events:
  - (i) following the completion of the CATS change of retailer process.
  - (ii) for a new connection, once the site has been energised.
  - Refer to Timing Requirement for Sending <u>CustomerDetailsRequests.</u>
- (g) [Guidance Note 1] In the absence of a <u>CustomerDetailsNotification</u> and following receipt of the completion of the CATS Change Retailer transaction, the Initiator may send a <u>CustomerDetailsRequest</u> for a *NMI* after the fifth business day.
- (h) [Guidance Note 1] In the absence of a <u>CustomerDetailsNotification</u> and following notification of an energised *NMI*, the Initiator may send a <u>CustomerDetailsRequest</u> after the fifth business day.

# 4. BUSINESS RULES

# 4.1. Common Business Rules for Notifications

- (a) The Initiator must only send a single daily Notification of each type (where relevant) covering all <u>c</u>Changes made to the *NMI's* details that day, ensuring the most recent details are provided. This restriction does not apply to the <u>Life-Support-Notification</u>.
- (b) For the purposes of registration and deregistration or updating of life support details\_<u>between</u>
  Retailers and DNSP's\_the parties must use the <u>LifeSupportNotification</u> and not the
  <u>CustomerDetailsNotification</u>.
- (c) Prior to <u>sending a LifeSupportRequest</u>, <u>requesting and sending life support transactions</u> it is expected that the prospective Retailer has obtained <u>explicit informed</u> consent from the customer.
- (d) The Initiator must provide all available information that they hold for each Notification transaction, not just information changes. Non-completion of non-Mandatory <u>fields</u>, is taken to mean that the Initiator does not have the absent information <u>or cannot supply it under the</u> <u>Privacy Act</u>.
- (e) If the Recipient does not accept the information provided by the Initiator, they must send a <u>BusinessAcceptance/Rejection</u> with an appropriate <u>EventCode</u> and details of the Initiator's data being rejected.

Formatted: Underline

01 February 2019 Page 15 of 30



- (f)(e) It is within a Recipient's sole discretion as to whether they decide to update their records on the basis of the information provided by the Initiator.
- (g)(f) A <u>ServiceOrderRequest</u> does not replace the need to send relevant Notifications. For example, a Re-energisation <u>ServiceOrderRequest</u>, which includes *Hazards*, does not replace the <u>SiteAccessNotification</u> that would provide the same information. The information in the <u>ServiceOrderRequest</u> is treated as pertinent to the work requested only, and the <u>SiteAccessNotification</u> is treated as the official, enduring update.
- (h)(g) The Initiator must only send updates where the Customer or Initiator initiated the Changes. The Initiator must not send updates based on information received from MSATS or other Participants. This prevents the cyclical transmission of information. The current Retailer may send a new or amended CustomerDetailsNotification in response to receiving the LifeSupportNotification from the DNSP.
- (h) The details provided in a <u>CustomerDetailsNotification</u> and <u>SiteAccessNotification</u> must be the current details as at the date and time that the Notification was generated. The <u>LastModifiedDateTime</u> may be historical in certain situations. For Life Support changes refer to section 4.3-5 and 4.46.
- (i) If the Recipient does not accept the information provided by the Initiator, they must send a BusinessAcceptance/Rejection with an appropriate EventCode and details of the Initiator's data being rejected.
- [Guidance Note 1] The Initiator must investigate and provide an updated notification where necessary within 5 business days upon receiving a rejection of a notification transaction.

## 4.2. Customer Details Request

- (a) [Guidance Note 1] An Initiator sends a <u>CustomerDetailsRequest</u> when they reasonably believes that the information in the <u>CustomerDetailsNotification</u> has not been previously provided in a Notification transaction or that the information they hold is or may be incorrect.
- (b) [Guidance Note 2 and Guidance Note 4] Any authorised party entitled to the information can generate a <a href="CustomerDetailsRequest">CustomerDetailsRequest</a> to the Current Retailer for the *NMI*.
- (c) An Initiator must only send a maximum of one CustomerDetailsRequest per NMI per day.
- (d) The Current Retailer must provide a <u>CustomerDetailsNotification</u> in response to a valid CustomerDetailsRequest <u>from a DNSP or any other Initiator where agreed</u>.
- (e) If parties wish to obtain mass updates of information, parties must reach agreement to use this transaction.

## 4.3. Customer Details Notification

# 4.3.1. Initiating a Customer Details Notification

- a) The Initiator of the <u>CustomerDetailsNotification</u> will always be the Current Retailer.
  - (b) [Guidance Note 2] The Current Retailer must confirm the specific contact for the management of outages and supply issues for each NMI and provide this information via the <u>CustomerDetailsNotification</u>.
  - (c) [Guidance Note 2 and 5] The Current Retailer must send the relevant Notifications to the DNSP whenever they become aware of <u>Customer Cchanges in customer information</u>.
  - (d) [Guidance Note 1] The Current Retailer must send the relevant Notifications to Recipient(s) as agreed whenever they become aware of a Customer Cohanges in customer information.
  - (e) [Guidance Note 2] Where the requirements for Life Support are no longer appropriate (for example an occupier no longer meets the <u>jurisdictional</u> requirements to be classified as a Life Support customer) a Retailer must send a <u>CustomerDetailsNotification</u> containing NMI,



LastModifiedDateTime, a MovementType value of "Update" and SensitiveLoad value updated as per clause 4.3.2. This does not negate the requirement to send an updated LifeSupportNotification.

(f) Current Retailers may send a <u>CustomerDetailsNotification</u> to other Recipients as agreed.

#### 4.3.2. Sensitive Load Field

- (a) Where life support is required at the premise the SensitiveLoad field must have a value of 'Life Support'. For the registration, update and deregistration of Life Support refer to Life Support Notification section 4.45.
- (b) Where the initiator reasonably believes there are economic, health or safety issues associated with loss of supply to the NMI, the SensitiveLoad field should have a value of 'Sensitive Load'.
- (c) If neither of the above conditions apply then the SensitiveLoad field should have a value of 'None'

#### 4.3.3. Vacant Sites

(a) [Guidance Note 2] If a Site is vacant, the Initiator must send a <u>CustomerDetailsNotification</u> containing NMI, LastModifiedDateTime, a MovementType value of 'Site Vacant' and SensitiveLoad of 'None' to the relevant Recipient who may update their records accordingly.

## 4.4. Customer Details Reconciliation

- (a) Current Retailers can agree with any party to conduct regular reconciliations.
- (b) If parties agree to use the B2B Procedures for the purposes of Customer Details Reconciliation, the following applies:
  - i. The Customer Details Reconciliation must use the Customer Details Notification with Movement Type of 'Reconciliation'.
  - ii. The use of BusinessAcceptance/Rejections for the Customer Details Reconciliation will be a subset to that used for the CustomerDetailsNotification. The Recipient can only reject for reasons as specified in Table 12.
  - iii. A Customer Details Reconciliation transaction does not replace the requirement for the Notification of changes in customer information, as described in the CustomerDetailsNotification process.

# 4.4. Life Support

# 4.4.1.4.5. Life Support Notification

- (a) The initiator of the <u>LifeSupportNotification</u> can be a Current Retailer, <del>P</del><u>p</u>rospective Retailer or a DNSP.
- (b) [Guidance Note 2] Where the DNSP or Retailer is informed by a customer that they require life support or there are changes to the life support information or requirement, they must advise the other party using the <u>Life Support Notification</u> with the information defined in Table 9.
- (c) [Guidance Note 2] Following a change of Retailer, where the DNSP is the registration process owner, the DNSP must send the Current Retailer a <u>LifeSupportNotification</u>.
- (d) [Guidance Note 2] Where the Current Retailer or DNSP has completed the deregistration process for a Life Support customer they must send the other party an updated <u>LifeSupportNotification</u>.
- (d)(e) [Guidance Note 1] In the absence of a relevant request, the LifeSupportNotification must be provided within one business day of the relevant data being updated or changed

**Formatted:** Heading 2,Para2,Activity,h2,Reset numbering, Indent: Left: 1.25 cm, Tab stops: 1.25 cm, List tab

01 February 2019 Page 17 of 30



- (e)(f) [Guidance Note 1] Where the <u>prospective</u> Retailer who is not the <u>Current Retailer</u> has provided a <u>LifeSupportNotification</u> to the DNSP and life support registration is no longer required:
  - The prospective Retailer must send the DNSP an updated <u>LifeSupportNotification</u> and
  - (ii) The DNSP may update their records accordingly.

# 4.4.2.4.6. Life Support Request

- (a) [Guidance Note 2] Where a Retailer or DNSP requires a confirmation of a current life support status at a *NMI* they may send a <u>LifeSupportRequest</u> to the other party.
- (b) [Guidance Note 2] The Recipient of a valid <u>LifeSupportRequest</u> must provide a <u>LifeSupportNotification</u> and use best endeavours to respond within 2 business days and no later than 5 business days.
- (c) If a <u>LifeSupportNotification</u> is not received within 5 business days the Initiator may contact the Recipient.
- (d) The party responding to a <u>LifeSupportRequest</u> does not need to be the registration process owner.
- (e) An initiator must only send a maximum of one LifeSupportRequest per NMI per day.
- (f) If parties wish to obtain mass updates of information, parties must reach an agreement to use this transaction.

# 4.5. Customer Details Reconciliation

- Current Retailers can agree with any party to conduct regular reconciliations and can adopt the following processes described below.
- (a) If parties agree to use the B2B Procedures for the purposes of Customer Details Reconciliation, the following applies:
  - i. The Customer Details Reconciliation must use the <u>CustomerDetailsNotification</u> with <u>MovementType of 'Reconciliation'</u>.
  - ii. The use of <u>BusinessAcceptance/Rejections</u> for the Customer Details Reconciliation will be a subset to that used for the <u>CustomerDetailsNotification</u>. The Recipient can only reject for reasons as specified in Table 12.
  - iii. A Customer Details Reconciliation transaction does not replace the requirement for the Notification of changes in customer information Customer Details Changes, as described in the Customer Details Notification process

# 4.6.4.7. Life Support Reconciliation

- a) Current Retailers can agree with any party to conduct regular reconciliations and can adopt the
- (b) [Guidance Note 1] Current Retailers and DNSPs must conduct a reconciliation of Life Support Details for NMIs with Life Support customers at least four times per yearguarterly.
- (c) Where agreed between Participants, the Life Support Reconciliation p₽rocess may be conducted more frequently.

Formatted: Heading 2,Para2,Activity,h2,Reset numbering, Indent: Left: 1.25 cm, Tab stops: 1.25 cm, List tab



- (d) The <u>Current</u> Retailer and <u>DNSP</u> must agree to the timing of the Life Support Reconciliation process.
- (d)(e) The Current Retailer must conduct the Life Support Reconciliation process with the DNSP for current and future registrations. The Life Support Reconciliation process must use the LifeSupportNotification with Reason of 'Reconciliation'.
- (e)(f) The use of <u>BusinessAcceptance/Rejections</u> for the Life Support Reconciliation <u>process</u> will be as <u>subset to that used for the LifeSupportNotificationdetailed for All Notifications in Table 12</u>. The DNSP can only reject for reasons as specified in Table 12.
- (f)(a) The Retailer and DNSP must agree the timing of the Life Support Reconciliation process.
- (g) For NMIs registered in the DNSP's system with Life Support but not provided by the <u>Current</u> Retailer in the Life Support Reconciliation process the DNSP must send a <u>LifeSupportNotification</u> with the <u>Reason</u> value of 'Reconciliation' within 2 business days of the last Life Support Reconciliation transaction being received.
- (h) If no <u>LifeSupportNotifications</u> with Reason value 'Reconciliation' have been received by the Current Retailer from the DNSP after 2 business days of sending the last Life Support Reconciliation transaction, the Life Support Reconciliation <u>process</u> is considered to have been completed.
- A Life Support Reconciliation transaction does not replace the requirement for the Notification of <u>changes in</u> Life Support <u>information Changes</u>, as described in the <u>LifeSupportNotification</u> process.

## 4.7.4.8. Site Access Request

- (a) [Guidance Note 2 and Guidance Note 4] Any authorised party entitled to the information can generate a <u>SiteAccessRequest</u> to another related party for the *NMI*.
- (b) An Initiator must only send a maximum of one SiteAccessRequest per NMI per day.
- (c) The Recipient must provide a <u>SiteAccessNotification</u> in response to a valid <u>SiteAccessRequest.</u>
- (d) If parties wish to obtain mass updates of information, parties must reach agreement to use this transaction.

## 4.8.4.9. Site Access Notification

- (a) [Guidance Note 2] The Current Retailer must send the <u>SiteAccessNotification</u> to the DNSP whenever they become aware of <u>changes in Site Access informationChanges</u>.
- (b) Parties that are not the Retailer should only send a <u>SiteAccessNotification</u> on receipt of a valid <u>SiteAccessRequest</u>.
- (c) The Recipient must not generate a new <u>SiteAccessNotification</u> when they update their systems as a result of an incoming <u>SiteAccessNotification</u> from another party.
- (d) The Recipient must provide a <u>SiteAccessNotification</u> in response to a valid <u>SiteAccessRequest</u>.
- (e) [Guidance Note 1] The Current Retailer must send a <u>Site Access Notification</u> to Recipient(s) other than the DNSP as agreed whenever they become aware of <u>changes in Site Access information</u> shanges.



#### 5. **TRANSACTIONS**

# Key to Usage

Mandatory (must be provided in all situations). required (if this information is available or has changed). Optional (may be provided). M R O N

Not relevant (not to be provided).

Participants must ensure that each B2B Transaction complies with the usage, definitional and format rules detailed in Tables 5-11:

# 5.1. <u>CustomerDetailsRequest</u> Data

## Table 5: Data Requirements for CustomerDetailsRequest

- and of Para Royal Control of Para Royal Co			
Field	Format		Definition/Comments
		Use	
NMI	CHAR(10)	M	NMI
TVIVII	CHAR(10)	IVI	NIVII
NMIChecksum	CHAR(1)	0	NMI Checksum



Field	Format	Use	Definition/Comments
Reason	VARCHAR(40)	M	<ul> <li>Returned Mail</li> <li>Missing Customer Details</li> <li>Confirm Life Support (obsolete, no longer used for CDR)</li> <li>No response to rejected CDN</li> <li>Transfer Complete, no CDN Received</li> <li>New Connection, no CDN Received</li> <li>Data Quality Issue</li> <li>Other</li> <li>Rec – confirm no SensitiveLoad (Reconciliation only) (obsolete, no longer used for CDR)</li> <li>Notes regarding the allowed values</li> <li>"Returned Mail" means the DNSP/MC/MPB has received returned mail with the current <i>PostalAddress</i> held by the DNSP/ MC/MPB.</li> <li>"Missing Customer Details" means the DNSP/ MC/MPB reasonably believes the customer details have changed and the Retailer has not provided a Notification of the Changes (e.g. move-in has occurred).</li> <li>"Confirm Life Support" means the DNSP/MC/MPB requires confirmation of whether the Connection Point has a Life Support requirement or not. Only to be used if agreed between parties. Life support should be confirmed between a Retailer and DNSP using the LifeSupportRequest process in 4.4-24.6.</li> <li>"No response to rejected CDN" means that a DNSP/ MC/MPB has rejected a previous CDN where it was reasonably expected the Retailer would send through a new CDN with updated/corrected information, which has not yet been received.</li> <li>"Transfer Complete, no CDN Received" means a transfer has completed for the NMI and the DNSP/ MC/MPB believes a CDN has not yet been received within the allowed timeframe.</li> <li>"New Connection, no CDN Received" means a new connection has completed for the NMI and the DNSP/ MC/MPB believes a CDN has not yet been received within the allowed timeframe. The DNSP/ MC/MPB must provide which specific data they are querying in the <i>SpecialNotes</i> field.</li> <li>"Data Quality Issue" means that although the data may be technically correct, it may not be fit for purpose (e.g. phone number is 999999). The DNSP/MC/MPB must provide which specific data they are query</li></ul>
SpecialNotes	VARCHAR(240)	O/M	Any additional information the Recipient wishes to convey to the Initiator. Mandatory if Reason is "Other" or "Data Quality Issue".



# 5.2. <u>CustomerDetailsNotification</u> Data

Table 6: Data Requirements for <u>CustomerDetailsNotification</u>

Field	Format		Definition/Comments
		Use	
NMI	CHAR(10)	М	NMI.
NMIChecksum	CHAR(1)	0	NMI Checksum.
CustomerName	PERSONNAME	M/N	Mandatory if BusinessName is blank.  Must be the name of the person who is the contact for the management of outages and supply issues for each connection point. Refer to B2B Procedure:Technical Delivery Specification  Not required where the Site is vacant.
BusinessName	BUSINESSNAME	M/N	Mandatory where the CustomerName is blank.
			Refer to B2B Procedure:Technical Delivery Specification
			Not required where the Site is vacant.
BusinessContactName	PERSONNAME	R	Must be the name of the person who is the contact for the management of outages and supply issues for each <i>connection point</i> . Only one <i>BusinessContactName</i> can be supplied.
			Refer to B2B Procedure:Technical Delivery Specification
			Not required where the Site is vacant.
PostalAddress	ADDRESS	M/N	Must be the Customer's postal address for outage notifications.
			Refer to B2B Procedure:Technical Delivery Specification
			Not required where the Site is vacant.
DeliveryPointIdentifier	NUMERIC (8)	R	The DPID for the PostalAddress as per Australian Standard AS4590.
			Not Required where the Site is vacant.
PhoneNumber1	TELEPHONE	R	Must be the phone number of the person who is the contact for the management of outages and <i>supply</i> issues for each <i>connection point</i> .
			Where the Initiator has obtained a telephone number for the purpose of contacting the Customer for <i>supply</i> issues, the number is to be provided in the <u>CustomerDetailsNotification</u> .
			Refer to B2B Procedure:Technical Delivery Specification
			Not required where the Site is vacant.
PhoneNumber2	TELEPHONE	R	Must be the phone number of the person who is the contact for the management of outages and <i>supply</i> issues for each <i>connection point</i> .  Where the Initiator has obtained a telephone number for the purpose of contacting the Customer for <i>supply</i> issues, the number is to be provided in the <u>CustomerDetailsNotification</u> .  Refer to B2B Procedure:Technical Delivery Specification
			1.0.0. to 525 i roccadio. rocinilodi Delivery operinodiori
			Not required where the Site is vacant.



Field	Format	Use	Definition/Comments
EmailAddress	VARCHAR(100)	R/N	Must be the email address of the person who is the contact for the management of outages and supply issues for each connection point.  Where the Initiator has obtained an email address for the purposes of contacting the Customer for supply issues, the email address is to be provided in the CustomerDetailsNotification.  Not required where the Site is vacant.
SensitiveLoad	VARCHAR(20)	M	This field indicates whether or not there are economic, health or safety issues with loss of supply of the connection point.  Allowed Values  Life Support Sensitive Load None  The value 'Life Support' applies to the customer at the Connection Point, where a customer relies on the life support equipment. The LifeSupportNotification is to be used for registration/update and deregistration of life support.  The value 'Sensitive Load' is used to indicate that the Initiator reasonably believes there are economic, health or safety issues with loss of supply ofto the Connection Point, other than Life Support ones.  Where Life Support and Sensitive Load both apply to a Connection Point, the Life Support value must be provided.
MovementType	VARCHAR(14)	M	Allowed CustomerDetailsNotification Codes  Site Vacant Update Allowed Customer Details Reconciliation Code Reconciliation
LastModifiedDateTime	DATETIME	M	Date and time that the record was updated in the Initiator's system.

01 February 2019

Page 23 of 30



# 5.3. <u>SiteAccessRequest</u> Data

Table 7: Data Requirements for SiteAccessRequest

Field	Format	Use	Definition/Comments
NMI	CHAR(10)	M	NMI
NMIChecksum	CHAR(1)	0	NMI Checksum
Reason	VARCHAR(40)	M	The Initiator should provide a Reason for the request in this field, Allowed Values:  - New Retailer for site - Records old and need to be updated - No Access details on file for NMI - No Hazard Details on file for NMI - Site Visit Required - Other
SpecialNotes	VARCHAR(240)	O/M	Any additional information the Initiator wishes to convey to the Recipient. Mandatory if Reason is "Other".

# 5.4. SiteAccessNotification Data

# Table 8: Data Requirements for $\underline{\textbf{SiteAccessNotification}}$

Field	Format	Use	Definition/Comments
NMI	CHAR(10)	М	NMI
NMIChecksum	CHAR(1)	0	NMI Checksum
AccessDetails	VARCHAR(160)	M	If the Customer has supplied any special access details, the Initiator must include these. Any access requirements should be fully described, without using abbreviations.  Standard values  Customer reports no access requirements"; or <description access="" of="" requirement="">  This information is permanent for the Site and can only be changed by a new SiteAccessNotification.</description>



Field	Format		Definition/Comments
		Use	
HazardDescription	VARCHAR(80)	M	This field repeats to allow the reporting of multiple hazards.  Standard values One or more of the following standard values can be used, where applicable.  Customer Reports No Hazard  Dog Electric Fence Customer Caution Electrical Safety Issue Asbestos Fuse Asbestos Fuse Not Known To Initiator Any other hazards should be fully described, without using abbreviations. This information is permanent for the Site and can only be changed by a new SiteAccessNotification.
LastModifiedDateTime	DATETIME	М	Date and time that the record was updated in the Initiator's system.
EnergisationStatus	VARCHAR(30)	θ	Describes the status at the Site. Allowable values:  Active — metering Installation is energised  Not Connected — Metering Installation is not connected to the supply point  Denergised before meter — metering Installation is energised up to an isolation point prior to the meter  Deenergised at Meter — Metering Installation is energised up to the meter  Deenergised after the Meter — Metering Installation is energised. Deenergised of the meter  Penergised after the Meter — Metering Installation is energised.  Deenergisetion is beyond the meter
PrimaryVoltage	VARCHAR(6)	R	Describes the network primary voltage the metering installation is connected to. Allowable values:  - 230V - 400V - 11KV - 22KV - 33KV - 66KV - 132KV - Other HV
Latitude	NUMERIC (s2.7)	R	The angular measurement North or South of the equator in decimal degrees (to 7 decimal places). Angles South of the equator will be represented as negative values. E.g. –37.8886755
<del>Longitude</del>	NUMERIC (s3.7)	R	The angular measurement-East or West of the prime meridian in decimal degrees (to 7 decimal places). Angles-East of the Prime Meridian (e.g. Australia) will be represented as positive values. E.g. +145.1410361
ExistingDefects	VARCHAR(240)	R	Defects associated with the metering point.
<del>SpecialNotes</del>	VARCHAR(240)	0	Any special notes the Recipient wishes to convey to the Initiator.

Formatted Table

01 February 2019 Page 25 of 30



# 5.5. <u>LifeSupportNotification</u> Data

# Table 9: Data Requirements for <u>LifeSupportNotification</u>

Field	Format	Use	Definition/Comments		
NMI	CHAR(10)	М	NMI.		
NMI Checksum	CHAR(1)	0	NMI Checksum.		
SiteAddress	ADDRESS	0	Site Address.  Refer to B2B Procedure:Technical Delivery Specification		
Reason	VARCHAR (40 <u>14</u> )	M Allowable Values:			
<u>RegistrationOwner</u>	YESNO	M/N	Value of YES must be used, where the Initiator of the LifeSupportNotification is the Life Support registration process owner.  Not required where LifeSupportStatus is None.		
LifeSupportStatus	VARCHAR (3950)	М	Allowable Values:  Registered - No Medical Confirmation Registered - Medical Confirmation—with DNSP Registered - Medical Confirmation—with Retailer Deregistered - No Medical Confirmation Deregistered - Customer Advice Deregistered - No Customer Response None  'None' means that the premises doesn't have a current Life Support requirement		
DateRequired	DATE	M/N	For a registration of Life Support, this date will be the date Life Support protections commence at the premiseseither the current date or a future date.  For a deregistration of Life Support, this date will be the date Life Support protection ceases to be provided at the premises this will be either the current date or a retrospective date.  For response to a Life Support Request, this will be the effective date of the Life Support registration in the participants system.  Not required when LifeSupportStatus is None		



Field	Format	Use	Definition/Comments
LSEquipment	VARCHAR( <del>100</del> 50)	R/N	Allowable values:
			Oxygen Concentrator
			Intermittent Peritoneal Dialysis Machine
			Kidney Dialysis Machine
			Chronic Positive Airways Pressure Respirator
			Crigler Najjar Syndrome Phototherapy Equipment
			Ventilator For Life Support
			• Other
			'Other' means an equipment that a registered medical practitioner certifies is required for a person residing at the customer's premises for life support and is not already listed above
			Not required when LifeSupportStatus is
			Deregistered - No Medical Confirmation
			Deregistered - Customer Advice
			Deregistered - No Customer Response
			• None
			Note: Where more than one allowable value is required, select one of the allowable values and provide the additional allowable value in the SpecialNotes field.
LSContactName	PERSONNAME	R/N	Must be the name of the person who is the contact for the management of Life Support requirements.
			Refer to B2B Procedure:Technical Delivery Specification
			Not required when LifeSupportStatus is
			Deregistered - No Medical Confirmation
			Deregistered - Customer Advice
			Deregistered - No Customer Response
			• None
LSPostalAddress	ADDRESS	R/N	Must be the Customer's postal address for Life Support requirements.
			Refer to B2B Procedure:Technical Delivery Specification
			Not required when LifeSupportStatus is
			Deregistered - No Medical Confirmation
			Deregistered - Customer Advice
			Deregistered - No Customer Response
			• None

01 February 2019 Page 27 of 30



Field	Format	Use	Definition/Comments
SPhoneNumber1	TELEPHONE	R/N	Must be the phone number of the person who is the contact for the management of Life Support requirements.
			Refer to B2B Procedure:Technical Delivery Specification
			Not required when LifeSupportStatus is
			Deregistered - No Medical Confirmation
			Deregistered - Customer Advice
			Deregistered - No Customer Response
			• None
SPhoneNumber2	TELEPHONE	R/N	Must be the phone number of the person who is the contact for the
			management of Life Support requirements.
			Refer to B2B Procedure:Technical Delivery Specification
			Not required when LifeSupportStatus is
			Deregistered - No Medical Confirmation
			Deregistered - Customer Advice
			Deregistered - No Customer Response
			None
SContactEmailAddress	VARCHAR(40100)	R/N	Must be the email address of the person who is the contact for the management of Life Support requirements where the initiator has obtained Explicit Informed Consent for the use of the email address.
			Not required when LifeSupportStatus is
			Deregistered - No Medical Confirmation
			Deregistered - Customer Advice
			Deregistered - No Customer Response
			• None
ferredContactMethod	VARCHAR (20)	0	Allowable values:
			Postal Address
			Site Address
			Email Adress
			• Phone
pecial-Notes	VARCHAR (240)	O/M	Any additional information the Initiator wishes to convey to the Recipient
			Mandatory when LSEquipment is Other

01 February 2019 Page 28 of 30



# 5.6. LifeSupportRequest Data

Table 10: Data Requirements for LifeSupportRequest

Field	Format	Use	Definition/Comments
NMI	CHAR(10)	М	NMI.
NMI Checksum	CHAR(1)	0	NMI Checksum.
Reason	VARCHAR (6030)	<u>M</u>	Allowed Values:
			Confirm Life Support
			Data Quality Issue
			No response to rejected LSN
			• Other
			Notes regarding the allowed values.
			"Confirm Life Support" means the Retailer or DNSP requires confirmation of whether the Connection Point has a Life Support requirement or not.
			"Data Quality Issue" means that although the data may be technically correct, it may not be fit for purpose (e.g. phone number is 9999999). The Retailer or DNSP must provide which specific data they are querying in the SpecialNotes field.
			"No response to rejected LSN" means that a Retailer or DNSP has rejected a previous LSN where it was reasonably expected the Retailer or DNSP would send through a new LSN with updated/corrected information, which has not yet been received.
			"Other" must only be used for scenarios not covered by the specified allowed values. The Retailer or DNSP must provide the details of the reason in the SpecialNotes field.
<u>SpecialNotes</u>	VARCHAR(240)	<u>O/M</u>	Any additional information the Intitator wishes to convey to the Recipient.  Mandatory if Reason is "Other".

# 5.7. BusinessAcceptance/Rejection

Table 11: BusinessAcceptance/Rejection

Field	Structure	Use	Definition/Comments					
EventCode	EVENTCODE	М	A code to indicate the reason for the rejection. Applicable Business Events are defined in Table 1 $\stackrel{2}{\text{\tiny L}}$ 0.					
KeyInfo	VARCHAR(10)	M	The NMI of the B2B Transaction being rejected.					
Context	EVENTCONTEXT	0	The data element in the received Business Document (e.g. HazardDescription) that causes the Business Event.					
Explanation	UNLIMITED VARCHAR	M/O	An explanation of the Business Event. Must be provided where the Business Event requires an <i>Explanation</i> .					

# 5.7.1. Applicable Business Events

- (a) Participants must use the most relevant Business Event. Where multiple *EventCodes* are applicable these may be provided.
- (b) Where the *EventCode* is not in the aseXML reserved range (0-999), an *EventCodeDescription* must be included in the *BusinessAcceptance/Rejection* in accordance with the aseXML Guidelines.



#### B2B PROCEDURE: CUSTOMER AND SITE DETAILS NOTIFICATION PROCESS

## Table 12: Business Events

Table 12: Business Events	<b>.</b>					
Business Document	Business Signal	Business Event	Explanation Required	Severity	Event Code	Notes
<u>CustomerDetailsRequest</u>	BusinessAcceptance/ Rejection	Participant is not authorised to receive the requested data	No	Error	1932	
CustomerDetailsNotification	BusinessAcceptance/ Rejection	Data not fit for purpose. Details provided in <i>Explanation</i> .	Yes	Error	1970	Not applicable for <u>CustomerDetailsReconciliation</u> .
SiteAccessRequest	BusinessAcceptance/ Rejection	Participant is not authorised to receive the requested data	No	Error	1932	
SiteAccessNotification	BusinessAcceptance/ Rejection	Data not fit for purpose. Details provided in <i>Explanation</i> .	Yes	Error	1970	
All Notifications <u>BusinessAcceptance/</u> <u>Rejection</u>		Recipient is not responsible for the supplied NMI.	Yes	Error	1923	
		Not Current FRMP	No	Error	1939	
		Data missing (mandatory fields). Details provided in <i>Explanation</i> .	Yes	Error	201	Standard aseXML.
		Invalid data. Details provided in Explanation.	Yes	Error	202	Standard aseXML.  Not applicable for <u>CustomerDetailsReconciliation</u> .
All	<u>All</u>	Accept.	No	Information	0	Standard aseXML

01 February 2019 Page 30 of 30