

AEMO's Asset Classification

1. Establishment of a New Terminal Station

Figure 1: New Terminal Station (before commissioning) (Click to enlarge)

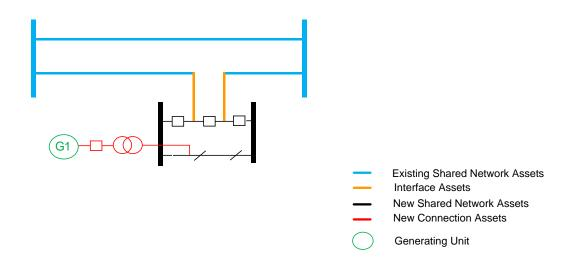
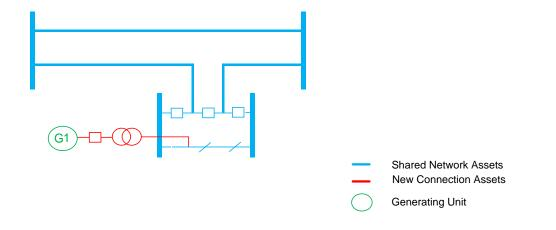


Figure 2: New Terminal Station (after commissioning) (Click to enlarge)



2. Connection to an Existing Sub-station

Figure 3: Connection to an Existing Sub-station (Before Commissioning of Second Connection) (Click to enlarge)

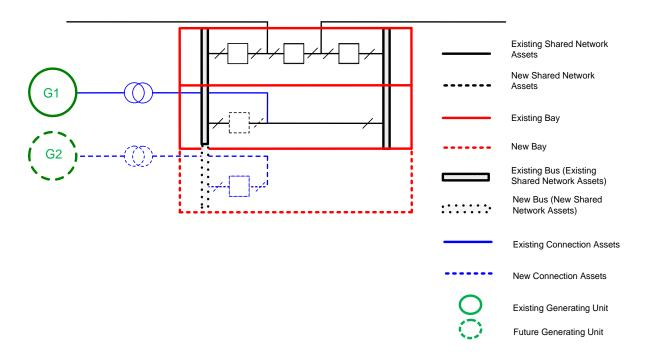


Figure 4: Connection to an Existing Sub-station (After Commissioning of Second Connection)
(Click to enlarge)

