

B2B PROCEDURE SERVICE ORDER PROCESS

ENERGY TYPE: Electricity

PREPARED BY: Retail Markets and Metering

DOCUMENT NO: Not Applicable

VERSION NO: 2.0-2.1

EFFECTIVE DATE: 13 November 2013 15 May 2014

FINAL DETERMINATION

Australian Energy Market Operator Ltd ABN 94 072 010 327

www.aemo.com.au info@aemo.com.au

Document History

Version	Date	Author	Comments		
1.0	23/12/2004	NEMMCO	Final Determination version.		
1.1 DRAFT	22/4/2005	NEMMCO	Draft issued for Consultation.		
	5/7/2005	NEMMCO	Draft issued as Draft Determination.		
1.1 FINAL	1/8/2005	NEMMCO	Final Determination Version		
1.2	29/8/2005	NEMMCO	Changes to incorporate clause 7.2A of National Electricity Rules that deals with Manifest and minor or procedural errors.		
1.3 DRAFT	30/6/2006	NEMMCO	Update for changes proposed prior to Tranche 1 go live that have no operational impact and changes required to accommodate the commencement of FRC in Queensland.		
1.3 DRAFT 2	10/10/2006	NEMMCO	Update following first consultation workshop		
1.3 DRAFT 3	5/12/2006	NEMMCO	Updated from comments received in 2 nd stage consultation		
1.3 DRAFT FINAL	15/12/2006	NEMMCO	Final Draft		
1.3	30/01/07	NEMMCO	Version recommended by the IEC to NEMMCO on 22 January 2007 and approved by NEMMCO for publication on 30 January 2007.		
1.4	20/06/2007	NEMMCO	Updated to Service Order Process to accommodate changes in re-energisation service order timings.		
1.5	03/12/2008	NEMMCO	Issued as Final Determination		
1.5.1	27/04/2009	NEMMCO	Update the version number and release date to retain version numbering with the other B2B procedures.		
			Updated singular and plural references to the word "Procedure (s)".		
			Issued as FINAL Determination.		
1.6	23/06/2009	NEMMCO	Four updates, QC 272, 280, 294, 296, 457.		
			The version number and release date to retain version numbering with the other B2B procedures. Removed clause 1.2(b) and changed the publish date to effective date on the front cover.		
			Issue as Final Determination.		
1.6.1	18/08/2009	AEMO	Update to reflect change of governance from NEMMCO to AEMO.		
			Update the version number and release date to retain version numbering with other B2B Procedures		
			Minor updates to sections 1.2, 1.3, 1.7, to align clauses with the other B2B Procedures. Issued as Determination – Effective 25 November 2009		
1.7	17/03/2010	AEMO	Updated version numbers and release date to retain version numbering with other B2B Procedures. Graphical updates to diagrams.		
			Update Clause 1.7 Update to Remove Fuse Definition, minor editorial corrections.		
			Move Business Event information to the B2B Procedure Technical Guidelines for B2B Procedures.		
	45/65/55::	45110	Issued as Final Determination – Effective 26 May 2010		
1.7a	15/07/2011	AEMO	Update version number to 1.7a and release date to retain version numbering with other B2B procedures.		
			Updated procedure to facilitate further extension of contestability to small business customers in Tasmania.		
1.8	15/08/2011	AEMO	Updated version numbers and relase date to retain version numbering with other B2B Procedures.		
			Updates to Clause 2.6.2, 2.12.3 (Figure 7) and 3.3.5		

Version	Date	Author	Comments
			(Figure 18).
1.9	06/11/2012	AEMO	Updated version numbers and release date to retain version numbering with other B2B Procedures.
			Update to clause 1.7 a and changes to Clause 4.1 Figure 19 Item 4 Transaction Table for Meter Data Providers.
			Update to section 2.12.5 b and c for new connections.
2.0	13/11/2013	AEMO	Updates to capture QC 776 CSDN Project Changes
2.1	15/05/2014	AEMO	Minor & Manifest updates

Interpretation

For details of the interpretation of key words, such as addresses, dates, times and field types, refer to the B2B Procedure Technical Guidelines for B2B Procedures.

Documentation Conventions

Refer to the B2B Procedure Technical Guidelines for B2B Procedures for the details of the documentation conventions.

TABLE OF CONTENTS

1	INT	RODUCTION	7
	1.1	DOCUMENT STRUCTURE	7
	1.2	Introduction	
	1.3	JURISDICTIONAL INSTRUMENTS	
	1.4	PURPOSE	
	1.5	SCOPE	
	1.5.		
	1.5.2		
	1.5.		
	1.6	USE OF ASEXML	
	1.7	APPLICATION OF THIS PROCEDURE	
	1.8	Enforceability of the Procedure	
	1.9	TERMINOLOGY AND DEFINITIONS	
	1.9.		
	1.9.2	1	
	1.9	0.	
	1.9.4		
	1.10	RELATED DOCUMENTS	
_	DIT		
2	BUS	SINESS PROCESS	12
	2.1	PROCESS OVERVIEW	12
	2.1.		
	2.2	PROCESS DIAGRAMS	16
	2.2.	l General Principles	16
	2.3	ORGANISING AN APPOINTMENT	18
	2.4	RAISING A SERVICEORDERREQUEST	18
	2.5	ACKNOWLEDGING RECEIPT OF THE SERVICEORDER REQUEST	
	2.6	ACTIONING THE SERVICEORDER REQUEST	
	2.6.	1 0	
	2.6.2	Scheduled Date and Customer Preferred Date and Time	20
	2.6		
	2.6.4		22
	2.6.3		23
	2.7	CLOSING THE SERVICE ORDER PROCESS	
	2.8	DELIVERY PRIORITIES	
	2.9	Works Scheduling	
	2.10	CANCELLING A SERVICEORDERREQUEST	
	2.11	UPDATING A SERVICEORDERREQUEST	
	2.12	COMMON BUSINESS PRACTICES	
	2.12		
	2.12	I .	
	2.12	F	
	2.12		
	2.12		
	2.12		
	2.12	3	
	2.12	O Company of the Comp	
	2.12	y C	
	2.12		
	2.12		
	2.12	3	
	2.12	- T I V	
	2.12		
	2.12	•	
3	TIM	IING REQUIREMENTS	48

	3.1 Ov	ERVIEW OF TIMING REQUIREMENTS	48
		FINITION OF TIMING POINTS AND PERIODS	
	3.2.1	Timing points	49
	3.2.2	Use of timing periods	
	3.3 SP	ECIFIC TIMING REQUIREMENTS	
	3.3.1	Initiation Period Timing Requirements	
	3.3.2	Notice Period Timing Requirements	
	3.3.3	Timing Requirement for BusinessReceipts for Requests	
	3.3.4	Timing Requirement for BusinessAcceptance/Rejection for Requests	
	3.3.5	Timing Requirement for Completion of the Requested Work	
	3.3.6	Timing Requirement for Issuing a ServiceOrderResponse	
	3.3.7	Timing Requirement for BusinessReceipts for Responses	
	3.3.8	Timing Requirement for BusinessAcceptance/Rejection for Responses	
	3.4 Tii	MING REQUIREMENTS FOR APPOINTMENT NOTIFICATIONS (SA)	
4	TDAN	SACTIONS	50
4			
	4.1 SE	RVICEORDERREQUEST TRANSACTION DATA	59
	4.2 SE	RVICEORDERRESPONSE TRANSACTION DATA	74
	4.3 SE	RVICEORDERAPPOINTMENTNOTIFICATION TRANSACTION DATA – SA	77
	4.4 Bu	SINESSACCEPTANCE/REJECTION TRANSACTION DATA	78
	4.4.1	Applicable Events and their EventCodes	79

1 INTRODUCTION

1.1 Document Structure

Section One provides an introduction and context to this Procedure.

Section Two describes the types of Service Order, and their business context.

This section includes details the high-level process flows for Service Orders.

Section Three defines the Timing Requirements for the Service Order Process.

Section Four itemises the data to be provided in each transaction (and for each type of Service Order).

1.2 Introduction

- a. This B2B Procedure: Service Order Process ("Procedure") is approved by AEMO in accordance with clause 7.2A.5.a.1 of the National Electricity Rules ("Rules").
- b. This Procedure may only be amended in accordance with clause 7.2A.3 of the Rules.
- c. In the event of any inconsistency between this Procedure and the Rules, the Rules shall prevail to the extent of the inconsistency.
- d. In the event of any inconsistency between this Procedure and the Metrology Procedure, the Metrology Procedure shall prevail to the extent of the inconsistency.
- e. In the event of any inconsistency between this Procedure and the MSATS Procedures, the MSATS Procedures shall prevail to the extent of the inconsistency.
- f. In the event of any inconsistency between this Procedure and the B2B Procedure: Technical Delivery Specification or the B2B Procedure Technical Guidelines for B2B Procedures (together referred to as the "B2B Technical Procedures"), unless this Procedure provides otherwise, the relevant B2B Technical Procedure shall prevail to the extent of the inconsistency.
- g. In this Procedure, a capitalised word or phrase has the meaning given to it:
 - 1. in this Procedure;
 - 2. if no meaning if given to it in this Procedure, it is defined in the B2B procedure Technical Guidelines for B2B Procedures; or
 - 3. if no meaning is given to it in the B2B Procedure Technical Guidelines for B2B Procedures, it is defined in the Rules.
- h. This Procedure shall be interpreted in accordance with the rules of interpretation set out in clause 1.7 of the Rules and the B2B Procedure Technical Guidelines for B2B Procedures. Provisions that are placed in a square box coloured grey are provided by way of explanation and to assist readers and do not form any obligation on Participants nor do they affect the interpretation of this Procedure. Provisions that fall within a section entitled "Worked Example" are provided for assistance only and do not form any obligation on the Participants nor do they affect the interpretation of this Procedure.

1.3 Jurisdictional Instruments

a. To the extent of any inconsistency between this Procedure and any relevant jurisdictional instrument, the relevant jurisdictional instrument shall prevail to the extent of the inconsistency.

1.4 Purpose

a. This Procedure defines standard process and transaction data requirements, which apply to Participants in the NEM. This Procedure enable Retailers to request defined services ("Service Orders") from Service Providers and to receive confirmation that the work will or will not be undertaken (or attempted) and subsequently that the work has or has not been completed as requested using a consistently understood process and transactions.

This Procedure assumes the use of automated business processes using the agreed industry standard of aseXML messaging.

1.5 Scope

a. Within the context of this Procedure, all Service Orders are raised by Retailers and fulfilled by a Service Provider. The types of Service Orders are described in Section 2.1.a.

1.5.1 Inclusions

a. This Procedure describes the high-level process and transaction data requirements for the Service Order types listed in Section 2.1.a.

1.5.2 Exclusions

- a. This Procedure does not apply to:
 - 1. processes for unmetered supplies as this is usually organised between the Customer and Service Provider / Retailer directly;
 - 2. requests for network augmentation or changes to the network to support installation modifications;
 - new connections and metering work performed by Accredited Service Providers in NSW – as this process involves a third Party, with interactions managed by paperwork;
 - automated / electronic Service Order status requests. The Retailer should contact the Service Provider if they require a status report (refer to sections 3.2 and 3.3 for details of expected response times for the process steps).
 - 5. any updates to MSATS that may be required during any of these Service Order processes;
 - 6. the technical infrastructure and delivery mechanism allowing Participants to send and receive Service Order transactions; or
 - 7. the reporting of faults and emergencies, such as off-peak relay failure ("no hot water") or loss of power.

1.5.3 Requirement for Service Paperwork

- a. This Procedure does not remove the need for related paperwork for individual Service Order processes (such as an electrical work request or a notice of work request).
- b. Where an individual Service Order process requires Service Paperwork¹, the following Service Order Transaction fields must be completed depending upon jurisdictional requirements:
 - FormReference.
 - FormNumber
 - SafetyCertificateId

See clause 2.12.2 for details regarding Service Paperwork processes.

1.6 Use of aseXML

a. A Participant must use the agreed industry standard of aseXML messaging to deliver Transactions pursuant to this Procedure.

1.7 Application of this Procedure

- a. As required by clause 7.2A.4(i) of the National Electricity Rules, Local Retailers, Market Customers, Distribution Network Service Providers, AEMO, Metering Data Providers and Metering Providers must comply with this Procedure.
- As permitted by clause 7.2A.4(k) of the National Electricity Rules, Local Retailers, Market Customers and Distribution Network Service Providers may on such terms and conditions as agreed between them communicate a B2B Communication on a basis other than as set out in this Procedure, in which case the parties to the agreement need not comply with this Procedure to the extent that the terms and conditions agreed between them are inconsistent with this Procedure.

See Section 2.1.1 for details of the application of each transaction by Jurisdiction

1.8 Enforceability of the Procedure

a. The Procedure is enforceable by the Australian Energy Regulator in accordance with its powers under section 15 of the National Electricity Law.

1.9 Terminology and Definitions

1.9.1 Interpretation of Time

a. All times (related to the conduct of the work) refer to the local time for the Site (where the work requested is to be carried out). Local time is inclusive of daylight saving time changes.

1.9.2 Terminology

a.	In	this	Procedure:
a.	111	นเมอ	riocedule.

¹ The Service Paperwork reference table is described in the B2B Procedure Technical Delivery Specification.

-

The term "Retailer" is used to refer to a Current Retailer (FRMP), the Previous Retailer, or a Prospective Retailer.

The term "Service Provider" is used to refer to the DNSP or MDP or MPB as appropriate for a given type of Service Order.

The term "Customer" includes their nominated agent.

The term "Urgent" applies to situations where the Retailer either requires the Request to be actioned by the Service Provider earlier than the obligated timeframe, or needs to cancel work that the Retailer expects to occur today or the next Business Day.

The term "Service Paperwork", means the appropriate jurisdictional Safety Certificate, form, document, legal article as prescribed by the respective jurisdictional instrument or national instrument used in relation to a New Connection Service Order, Additions and Alterations Service Order, De-Energisation, Re-Energisation or Abolishment Service Order, or other forms or documents as required by the DNSP and as discussed and agreed by Retailers to facilitate the fulfilment of the Service Order request.

Current jurisdictional Service Paperwork include for example,

- i) Victoria Certificate of Electrical Safety (CES), Notice of Metering Works and Electrical Works Request.
- ii) South Australia Form A
- iii) Tasmania Electrical Installation Notice (EIN), Electrical Work Request (EWR)

1.9.3 Business Documents

- a. In this Procedure, the term "Business Document" is used to refer to the key B2B transactions sent between the Retailer and Service Provider. In this Procedure, the relevant Business Documents are:
 - i. ServiceOrderRequest;
 - ii. ServiceOrderResponse, and the
 - iii. <u>ServiceOrderAppointmentNotification.</u>

1.9.4 Business Signals

- a. This Procedure requires that the technical delivery mechanism support the following "Business Signals":
 - 1. BusinessReceipt, and
 - 2. BusinessAcceptance/Rejection
- A <u>BusinessReceipt</u> indicates that a Business Document has been received and its contents indicate if it is readable by the Recipient.
- A <u>BusinessAcceptance/Rejection</u> represents formal acceptance or rejection of the appropriate Business Document by the Recipient based on the application of business rules.

1.10 Related Documents

a. This Procedure has been prepared in conjunction with and should be read in conjunction with:

- 1. B2B Procedure Technical Delivery Specification;
- 2. B2B Procedure Technical Guidelines for B2B Procedures; and
- 3. MSATS Procedure CATS Procedure.
- b. Participants should also refer to the following documents. It should be noted that these documents have been prepared by way of assistance only and are not a legally binding document nor does it affect in any way the interpretation of this Procedure.
 - 1. Participant Build Pack B2B System Interface Definitions
 - 2. Frequently Asked Questions: Service Order Process

2 BUSINESS PROCESS

2.1 Process Overview

a. There are ten types of Service Orders. The table below describes each type and details each one's business context.

Note that "obsolete terminology" is included here to describe how the Service Order types have been derived, and what types of work they cover. As different businesses have typically used different terms, there are often multiple obsolete terms for the same type of work. Participants must use the new Service Order types when referring to work.

Figure 1: Service Order types

Service Order Type	Des	cription	Typical Triggers	Obsolete Terminology
Allocate NMI	a NI prio coni	ailer requests MI for a Site r to its nection to the vork.	Customer contracts with a Retailer and the Retailer wants the Site to be allocated to the Retailer from the date of creation of the NMI.	Greenfield NMI creation
New Connection (Not NSW)	a Se to a supp to a addi spec time relei	ailer requests ervice Provider rrange a new oly connection specified ress. Retailer cifies preferred frame and vant allation uirements.	Customer contacts a Retailer to make arrangements for a new supply connection at a specified address. A new connection can arise in a number of circumstances, including: • a Customer moving into a new premise which currently does not receive an electricity supply; or • a builder wishes to provide permanent or temporary supply to new properties under construction.	New Supply Install Meter Greenfield Connection
Re-energisation	a Se to a Con to b ene	ailer requests ervice Provider rrange for a nection Point e re- rgised. hods include: Insert Fuse Main switch Meter connection Connection at pole or pillar or pit Remove sticker	Energisation of a new supply where a previous new connection ServiceOrderRequest required the Site to be left de-energised. Re-energisation of a Site following a request to de-energise. A need to re-energise a Connection Point arises where a Customer: is moving into a premise; or has previously requested that a supply be temporarily de-energised and now wishes the supply restored; or has been disconnected for non-payment.	Turn-on Move in Reconnection Energisation Insert Fuse Remove Sticker

Service Order Type	Description	Typical Triggers	Obsolete Terminology
De-energisation	Retailer requests Service Provider to arrange for a Connection Point to be de- energised. Methods include: Remove Fuse Turn off main switch and sticker Turn off main switch Meter Disconnection (meter wire disconnection or turn meter) Disconnection at pole top, pillar box or pit	A need to de-energise a Connection Point can arise in these situations: • where the Retailer has grounds to proceed with a De-energisation for non-payment (where the Customer has failed to meet their obligations under jurisdictional rules). • the Customer requires a temporary disconnection of supply because the Site is to be left vacant for a time; or • the Customer is moving out of a premise and no new tenant has requested supply at the same address.	Turn-off Disconnection Apply sticker Move out
Special Read	Retailer requests a Service Provider to perform a Special Read of a manually read meter. This is a reading not associated with a Re- energisation or a De-energisation.	A need to obtain a Special Read (rather than a scheduled read) arises for manually read metering where an out of cycle reading is required.	Check Read Final read Start read Opening read
Additions and Alterations (Not NSW)	Retailers requests a Service Provider to change the metering associated with a Connection Point. This Service Order Process applies to all physical changes to a Connection Point during its life cycle. It excludes New Connection and Supply Abolishment. Additional exclusions are listed at 1.5.2.b.	An adds/alts ServiceOrderRequest can arise for a large number of reasons related to making a physical change to the supply at a given Connection Point. These include: Installation or Decommissioning of a hot water meter; or Removal of meter/time-switch; or Change a single phase supply into a multi-phase supply (metering only); or Meter replacement (at request of Retailer); Relocation of the service line not involving change of the NMI for a Connection Point; or Move a meter (eg. to facilitate building works at Customer's Site) but not decommission the NMI.	There are a wide range of terms related to Additions and alterations related to the specific service requested (such as installation of a new hot water meter). These are not included here.

Service Order Type	Description	Typical Triggers	Obsolete Terminology
Meter Reconfiguration	Retailer requests the Service Provider to reconfigure/ reprogram the metering at a given Connection Point.	This includes: Change the hours of application of different registers (eg. peak and off-peak boundaries). Turn on/off off-peak registers. Off peak conversion (change from one off-peak control load tariff to another). A meter reconfiguration ServiceOrderRequest usually arises where the Retailer needs to reprogram a meter to reflect a tariff change to the Customer.	Meter Reprogramming Register Reconfiguration Off peak tariff change Off peak conversion Tariff change
Meter Investigation	Retailer requests Service Provider to investigate the metering at a given Connection Point. Retailer may provide a context for this request.	A need to investigate a Connection Point can arise in two distinct situations: • where a Customer raises a request with their Retailer to investigate a meter fault; or • where the Retailer has grounds to proceed with an investigation. Typically a Customer may request an investigation where they believe that there is a problem with the metering installation. A Retailer may request an investigation on the grounds of: • suspected fraud/tampering; • consistent abnormal meter readings suspected to be caused by a faulty meter.	Meter Fault investigation Meter Fraud investigation Meter Tamper investigation Meter inspection Meter Testing
Supply Abolishment	Retailer requests the Service Provider to abolish supply at a given Connection Point. This involves decommissioning of a NMI and all associated metering (eg. demolition of Customer's Site). Whilst this Service Order can be used to terminate a single meter, it should only be used where the removal of this single meter also constitutes the abolishment of the supply.	Typically a Customer (or their agent) may request a Supply Abolishment for a number of reasons, such as where: • a property is to be demolished or its usage changed and a supply is no longer required; or • an alternative Connection Point can be used and the redundant supply is to be removed. Note: no De-energisation Request required unless the De-energisation is to take place at some time prior to the supply abolishment.	Supply point termination Permanent Disconnection

Service Order Type	Des	cription	Typical Triggers	Obsolete Terminology
Miscellaneous Services	the services of the services o	e example of a cellaneous vice Order is a p and onnect" (or er temporary onnection to	Retailer needs to request an agreed Service Provider service that is not covered under any other type of ServiceOrderRequest.	"Other" Service Order"

2.1.1 Jurisdictional Applicability and Variations

- a. This Procedure applies to Service Orders in respect of all NMIs located in a Participating Jurisdiction excluding:
 - 1. Those with a Metering Installation Type 1 to 4 where the work requested is a contestable service; or
 - 2. Those that are wholesale boundary points where the work requested is a metering services

Figure 2: Jurisdictional table

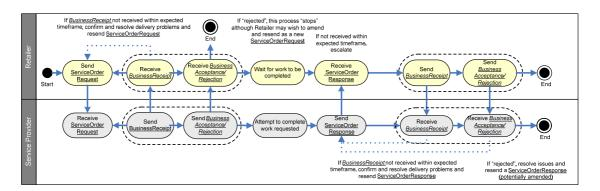
Service Order Type	ACT	NSW	QLD	SA	VIC	TAS
Allocate NMI	No	Yes	No	No	No	Yes
New Connection	Yes	No	Yes	Yes	Yes	Yes
Re-energisation	Yes	Yes	Yes	Yes	Yes	Yes
De-energisation	Yes	Yes	Yes	Yes	Yes	Yes
Special Read	Yes	Yes	Yes	Yes	Yes	Yes
Adds and Alts	Yes	No	Yes	Yes	Yes	Yes
Meter Reconfiguration	Yes	Yes	Yes	Yes	Yes	Yes
Meter Investigation	Yes	Yes	Yes	Yes	Yes	Yes
Supply Abolishment	Yes	Yes	Yes	Yes	Yes	Yes
Miscellaneous	Yes	Yes	Yes	Yes	Yes	Yes

<u>Key</u>	
Yes	Applicable as defined.
No	Not applicable.

2.2 Process Diagrams

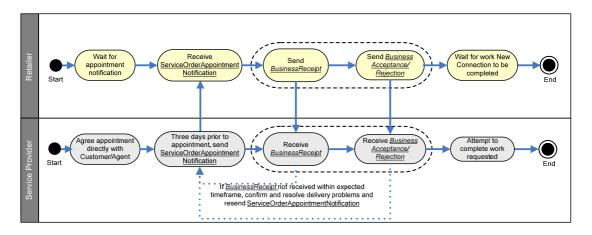
a. The following diagrams illustrate the high-level process flow:

Figure 3: Service Order process



b. This process applies only in SA. It occurs after receipt of a New Connection ServiceOrderRequest and 3 business days prior to the Appointment date.

Figure 4: Appointment Notification process



2.2.1 General Principles

- A <u>ServiceOrderRequest</u> (see Section 4.1) is either raised by a Retailer in response to a Customer request, or directly at the Retailer's own request (for example, in the case of a De-energisation for Non-payment).
- b. A Prospective Retailer is only permitted to send an Allocate NMI, New Connection, Special Read (excluding ones with a ServiceOrderSubType of "Check Read"²), Re-energisation, Meter Reconfiguration, or Adds and Alts <u>ServiceOrderRequest</u>.

² Limitation required for the management of multiple Service Orders. Refer 2.12.15. This also ensures that there is no overlap between the types of Service Orders that can be raised by Prospective and Previous Retailers.

- c. A Previous Retailer for a NMI that is the subject of the <u>ServiceOrderRequest</u> is only permitted to raise a Meter Investigation or Special Read (with <u>ServiceOrderSubType</u> of "Check Read") <u>ServiceOrderRequest</u>.
- d. If a DNSP is the RP for the NMI, then the Retailer must send any <u>ServiceOrderRequest</u> to the DNSP. If the DNSP is not the RP for the NMI, then the Retailer must send any <u>ServiceOrderRequest</u> to the appropriate Participant responsible for the required service.
- e. The Service Provider must ensure that the ServiceProviderID receiving the ServiceOrderRequest must be the same ServiceProviderID used in the ServiceOrderResponse.
- f. The Service Provider must return a <u>BusinessReceipt</u> to the Retailer to confirm that they have received the <u>ServiceOrderRequest.</u>
- g. The Service Provider must send a <u>BusinessAcceptance/Rejection</u> to the Retailer.
- h. If a Service Provider wishes to reject a <u>ServiceOrderRequest</u>, the Service Provider must indicate the reason for rejecting a Request by the use of an appropriate *EventCode* in a <u>BusinessAcceptance/Rejection</u> transaction. Refer section 4.4.1 for the list of relevant *EventCodes*.
- i. If the Service Provider rejects the <u>ServiceOrderRequest</u>, the Retailer may seek further clarification from the Service Provider or dispute the rejection. Where the Service Provider has inappropriately rejected the <u>ServiceOrderRequest</u>, the Retailer must raise a <u>ServiceOrderRequest</u> if they still require the work to be done. Where the Retailer raises a replacement ServiceOrderRequest, the Retailer must:
 - 1. Agree with the Service Provider that the Retailer may issue a replacement <u>ServiceOrderRequest</u> with an *ActionType* of "Replace";
 - 2. Use an ActionType of "Replace":
 - 3. Use a new RetServiceOrder value; and
 - 4. Include the *RetServiceOrder* value of the rejected Request in the *SpecialInstructions* field.

The Service Provider must use reasonable endeavours to meet the original Timing Requirement for the completion of requested work that was inappropriately rejected.

- j. On accepting the <u>ServiceOrderRequest</u>, the Service Provider must use reasonable endeavours to complete the work within the Required Timeframe for the Completion of the Requested Work.
- k. With the exception of the Allocate NMI and Miscellaneous <u>ServiceOrderRequests</u>, the requested work will always require the taking of a meter reading. A meter reading is not required for an Allocate NMI <u>ServiceOrderRequest</u>. A meter reading may be required for a Miscellaneous <u>ServiceOrderRequest</u>, depending on the nature of the work. Refer 2.12.1.f.
- I. Upon the successful, or unsuccessful, completion of the work, or the cancellation of a <u>ServiceOrderRequest</u>, the Service Provider must send a <u>ServiceOrderResponse</u> (see Section 4.2) to the Retailer with details of the status of the requested work.

- m. If the Service Provider issues a <u>ServiceOrderResponse</u> with a ServiceOrderStatus of "Partially Completed" or "Not Completed", the Retailer must raise a new <u>ServiceOrderRequest</u> if they still require the work to be completed.
- n. The Retailer must indicate receipt of the <u>ServiceOrderResponse</u> with a <u>BusinessReceipt</u> transaction. If the Retailer considers that incomplete or incorrect information has been provided in the <u>ServiceOrderResponse</u>, the Retailer must send the Service Provider a <u>BusinessAcceptance/Rejection</u> transaction indicating a rejection.
- o. The process ends when the Retailer sends the Service Provider a *BusinessAcceptance/Rejection* transaction. Refer 2.7.

2.3 Organising an Appointment

a. Appointments for Service Orders are only supported where the relevant parties have a bilateral agreement that specifically deals with Appointments. The CustomersPreferredDateAndTime field in the ServiceOrderRequest should be used to support any bilateral agreements and a confirmed appointment (agreed between the Retailer and Service Provider) must also include an AppointmentReference.

2.4 Raising a <u>ServiceOrderRequest</u>

- a. The Retailer must send a Service Order as a <u>ServiceOrderRequest</u> to the appropriate Service Provider.
- b. The <u>ServiceOrderRequest</u> must include the *ActionType* set to "New" to indicate that this is a new Request.

2.5 Acknowledging Receipt of the ServiceOrderRequest

- a. Upon receipt of a <u>ServiceOrderRequest</u>, a Service Provider must acknowledge receipt of the <u>ServiceOrderRequest</u> using a <u>BusinessReceipt</u>. This indicates that the Service Order has been received and is readable by the Recipient.
- b. The Service Provider must send a <u>BusinessAcceptance/Rejection</u> to the Retailer, following a business validation of the <u>ServiceOrderRequest</u>. This process provides the Retailer with timely acknowledgment that the <u>ServiceOrderRequest</u> has been validated and it is either understood and accepted by the Service Provider, or rejected.
 - A <u>BusinessAcceptance/Rejection</u> with a Business Event of 'Accept' indicates that the Service Provider reasonably believes they will be able to complete the work within the Required Timeframe for the Completion of the Requested Work.
 - 2. Reasons for a business rejection and/or validation errors must be advised to the Retailer using *EventCodes* (refer 4.4) in a *BusinessAcceptance/Rejection* transaction.
- c. Retailers acknowledge and accept that a Service Provider will reject all Deenergisation, Supply Abolishment and Miscellaneous services <u>ServiceOrderRequests</u> from Retailers who are not the Current Retailer for a Site. The <u>BusinessAcceptance/Rejection</u> will use an <u>EventCode</u> indicating "Retailer Is Not Permitted To Raise This Service Order Type". Refer 2.2.1.b.and c.

- d. Where the Retailer receives a <u>BusinessAcceptance/Rejection</u> transaction indicating that there were validation errors, the Retailer should address any issues and, if necessary, submit a new <u>ServiceOrderRequest</u> with a new <u>RetServiceOrder</u>. In this situation the Retailer must not issue a "Cancel" <u>ServiceOrderRequest</u> to the Service Provider for the original (invalid) ServiceOrderRequest.
- e. Where the Retailer does not receive a <u>BusinessReceipt</u> or <u>BusinessAcceptance/Rejection</u> from the Service Provider, the Retailer should investigate the failure of the delivery and notify the Service Provider if the problem is deemed to lie with the Service Provider, resending the original <u>ServiceOrderRequest</u>, as appropriate.

2.6 Actioning the <u>ServiceOrderRequest</u>

a. The Service Provider must schedule and must use reasonable endeavours to complete the work, taking into account any *SpecialInstructions* and Appointment details contained in the <u>ServiceOrderRequest</u>.

2.6.1 Service Orders Requiring Customer Consultation

- a. In order to complete the work requested by the Retailer, there are some instances where the Service Provider may need to consult directly with the End-use Customer. These situations tend to arise, for example, in Deenergisations/Re-energisations or temporary disconnections for large business/commercial/industrial Customers.
- b. Where the Retailer requests the Service Provider to consult with the Customer to make arrangements for the completion of the work requested, the Retailer must:
 - 1. Use the value of "Yes" in *CustomerConsultationRequired* and must provide the reason for the need to consult the Customer in *SpecialInstructions* of the <u>ServiceOrderRequest</u>.
 - 2. Only use the value of "Yes" in *CustomerConsultationRequired* where the Retailer reasonably believes that customer consultation is required for the successful completion of the requested work.
 - 3. Have previously advised the Customer that the Service Provider will contact the Customer.
 - 4. Complete the *ContactName* and *ContactTelephoneNumber* fields in the ServiceOrderRequest.
- c. The Service Provider must use reasonable endeavours to consult with the Customer to make arrangements for the completion of the work requested where the Retailer has provided a value of "Yes" in CustomerConsultationRequired.
- d. In discussions between the Service Provider and the Customer, the nature of the work requested must not be changed without obtaining the consent of the Retailer. Where the nature of the work changes, the Service Provider must advise the Retailer and reach agreement regarding the resolution of the change in the scope of work (for example, the Retailer may need to cancel the original <u>ServiceOrderRequest</u> and issue a new one).

2.6.2 Scheduled Date and Customer Preferred Date and Time

- a. The following apply to the *ScheduledDate* and *CustomerPreferredDateAndTime* fields on a <u>ServiceOrderRequest:</u>
 - 1. Where only the ScheduledDate field is completed:
 - The Retailer must not put a retrospective date in the ScheduledDate field
 - ii. If a retrospective date is received in the ScheduledDate field, the Service Provider must provide the Retailer with a <u>BusinessAcceptance/Rejection</u> with a rejection message of 'Invalid data. Details provided in the Explanation.'
 - 2. Where both the *ScheduledDate* and *CustomerPreferredDateAndTime* fields are completed:
 - i. The Retailer must not put a retrospective date in the *ScheduledDate* field.
 - ii. If a retrospective date is received in the ScheduledDate field the Service Provider must provide the Retailer with a <u>BusinessAcceptance/Rejection</u> with a rejection message of 'Invalid data. Details provided in the Explanation.'
 - iii. The date specified by the Retailer in the *ScheduledDate* and *CustomerPreferredDateAndTime* fields must be the same except as allowed in 2.6.2 c.1.ii. and 2.6.2 c.1.iii in which case only the *CustomerPreferredDateAndTime* can be retrospective.
 - iv. If a retrospective *CustomerPreferredDateAndTime* is provided otherwise than in accordance with 2.6.2 c.1.ii or 2.6.2 c.1.iii, the Service Provider must reject the <u>ServiceOrderRequest</u> with a rejection message of 'Invalid data. Details provided in the Explanation.'
- b. The Service Provider must use reasonable endeavours to complete the work requested and accepted on or after the *ScheduledDate* included in the <u>ServiceOrderRequest</u>, and within the Required Timeframe from this *ScheduledDate* or in the case of an appointment, agreed by the Retailer and Service Provider, on the *ScheduledDate*.
- c. Where the *CustomerPreferredDateAndTime* is provided in <u>accordance with</u> 2.6.2 a.2:
 - 1. The CustomerPreferredDateAndTime should represent
 - i. The Customer's preference, as agreed with the Retailer, which becomes the *ScheduledDate* for the Service Order, or
 - ii. A date and time, agreed between the Retailer and Service Provider to support exceptional Service Order requests (e.g. Re-energisation on a weekend with the ServiceOrderRequest sent the following Monday). Such requests must include details of the agreement in the SpecialInstructions field and have the same RetServiceOrder quoted by the Retailer to the Service Provider by phone. In this instance, the CustomerPreferredDateAndTime is the date agreed by both parties for the work to be completed; or

- iii. Where a Customer advises the Retailer they have already moved into the Site and the Site is energised (left energised or energised by the Customer), if the Retailer requires a move-in reading the Retailer may raise a Re-energisation ServiceOrderRequest with a ServiceOrderRequest with a ServiceOrderSubType of "Retrospective Move-in", a CustomerPreferredDateAndTime that matches the move-in date, and a prospective ScheduledDate. The Service Provider will provide a meter reading in accordance with the Metrology Procedure, undertaking field work if necessary.
- 2. If the CustomerPreferredDateAndTime and ScheduledDate are not the same date, except as permitted in 2.6.2 c.1.ii and 2.6.2 c.1.iii, the Service Provider must provide the Retailer with a <u>BusinessAcceptance/Rejection</u> with a rejection message of 'Invalid data. Details provided in the Explanation'.
- 3. If the *CustomerPreferredDateAndTime* is not reflected by the *ServiceTime*, the Service Provider must provide the Retailer with a *BusinessAcceptance/Rejection* with a rejection message of 'Invalid data. Details provided in the Explanation'
- d. The ScheduledDate must not be more than 100 calendar days in the future.

2.6.3 Where work will not be completed within the Required Timeframe

- a. The term 'Required Timeframe' refers to the timeframes required for the completion of Service Order activities. See Section 3.3.5 of this Procedure.
- b. The following provisions cover the various aspects related to difficulties completing work within the Required Timeframe.
- c. Where a Service Provider and Customer agree an alternative timeframe (other than the Required Timeframe) for the completion of requested work, this arrangement takes precedence over any *ScheduledDate* or *CustomerPreferredDateAndTime*. The Service Provider must inform the Retailer of the agreed alternative timeframe by an appropriate message in the *SpecialNotes* field of the ServiceOrderResponse.
- d. Subject to specific provisions detailed in 3.3.5, the Required Timeframe is deemed to start from the *ScheduledDate*.
- e. Where the Service Provider is unable to complete the requested work within the Required Timeframe (from the *ScheduledDate*), the Service Provider must contact³ the Retailer as soon as reasonably practicable to negotiate a new date. This situation may arise:
 - i. When the Service Provider first receives the <u>ServiceOrderRequest</u> and has an issue with the *ScheduledDate* requested by the Retailer; or
 - ii. If unforeseen circumstances arise during the scheduling or completion of the work which may impact on completion of the work within the Required Timeframe of the *ScheduledDate*.

³ The Retailer may choose to use email to confirm telephone agreements.

- f. If the Service Provider becomes aware of an inability to meet the Required Timeframe then, prior to sending a <u>BusinessAcceptance/Rejection</u>, the Service Provider must telephone the Retailer to negotiate an acceptable date and confirm any arrangements via the <u>BusinessAcceptance/Rejection</u>.
 - An example would be where the Service Provider needs to make special arrangements for a large or complex Site.
- g. If the Service Provider becomes aware of an inability to meet the Required Timeframe after sending a *BusinessAcceptance/Rejection*:
 - 1. The Service Provider must telephone the Retailer to negotiate an acceptable date and confirm any arrangements via email; and
 - 2. The Retailer will either:
 - a) Note the change and update their systems accordingly, leaving the <u>ServiceOrderRequest</u> unchanged; or
 - b) Wait until the Service Provider sends a <u>ServiceOrderResponse</u>, then raise a new ServiceOrderRequest if necessary.
 - 3. If the *ServiceOrderStatus* is 'Partially Completed' or 'Not Completed', the Retailer may issue a new <u>ServiceOrderRequest</u> with amended details.
- h. Where a CustomerPreferredDateAndTime has been agreed (with an AppointmentReference) and the Appointment cannot be met, the Service Provider must telephone the Retailer to negotiate an acceptable alternative date (ie a new CustomerPreferredDateAndTime). In this instance, if the Retailer does not cancel and re-issue the ServiceOrderRequest, the Retailer must confirm any revised Appointment details with the Service Provider by email.

2.6.4 Raising a ServiceOrderResponse

- a. Upon the successful, or unsuccessful, completion of the work, or the cancellation of a <u>ServiceOrderRequest</u>, the Service Provider must send a <u>ServiceOrderResponse</u> (see Section 4.2) to the Retailer with details of the status of the requested work using <u>ServiceOrderStatus</u> and <u>ExceptionCode</u>.
- b. If the Retailer still requires work to be done, the Retailer must do so using a new ServiceOrderRequest (with a new RetServiceOrder).
- c. A Retailer must acknowledge receipt of the <u>ServiceOrderResponse</u> using a <u>BusinessReceipt</u> transaction. This acknowledges that the <u>ServiceOrderResponse</u> has been received.
- d. The Retailer must send a <u>BusinessAcceptance/Rejection</u>, following a business validation of the <u>ServiceOrderResponse</u>. This process provides the Service Provider with timely acknowledgment that the <u>ServiceOrderResponse</u> has been validated and it is both understood and accepted by the Retailer.
- e. Where the Service Provider does not receive a <u>BusinessReceipt</u> or <u>BusinessAcceptance/Rejection</u> from the Retailer, the Service Provider may investigate the failure of the delivery and notify the Retailer if the Service Provider reasonably considers that delivery failure lies with the Retailer, resending the original ServiceOrderResponse, as appropriate.

2.6.5 Use of Status, Exception and Product Codes in ServiceOrderResponses

- a. The ServiceOrderStatus reflects whether the requested work was:
 - i. Completed ("Completed") If all aspects of the work that is the subject of the <u>ServiceOrderRequest</u> is completed by the Service Provider the Service Provider must put a Code of "Completed" in the <u>ServiceOrderStatus</u> field. In this case, the <u>ExceptionCode</u> is not required.
 - ii. Partially completed ("Partially Completed") If the Service Provider has completed the primary work (described by the ServiceOrderType) but was unable to complete the associated actual meter reading, the Service Provider must complete the ServiceOrderStatus as "Partially Completed". In this case a substituted meter reading will be provided and the Service Provider must use an ExceptionCode to indicate the reason the meter read could not be taken.
 - iii. Not completed ("Not Completed") If the primary work requested could not be completely fulfilled, the Service Provider must complete the ServiceOrderStatus as "Not Completed" and the reason for the work being incomplete must be indicated using an ExceptionCode.
- b. The Service Provider must identify any chargeable work by using one or more applicable *ProductCodes*.
- c. Specific requirements apply to the use of the "Cost TBA" code as follows:
 - The ProductCode "Cost TBA" must not be used for Re-energisation, Deenergisation and Special Read <u>ServiceOrderRequests</u>; and
 - ii. The *ProductCode* "Cost TBA" must only be used when the Service Provider needs to do further investigation to determine what work was attempted or completed at the Site. This *ProductCode* must not be used as a default.
- d. Where the work done by the Service Provider does not match what was requested in the <u>ServiceOrderRequest</u>, the *ProductCode* must correspond to the actual work done, not what was requested. An example of this situation is where the Service Provider reconciles concurrent Requests for the same NMI (refer 2.12.15.d).

2.7 Closing the Service Order Process

- a. The Service Order Process ends when:
 - The Retailer has confirmed acceptance of the <u>ServiceOrderResponse</u> with a <u>BusinessAcceptance/Rejection</u> transaction indicating acceptance; or
 - ii. The Retailer has rejected the <u>ServiceOrderResponse</u> (with a negative <u>BusinessAcceptance/Rejection</u> transaction) and the Service Provider has investigated and communicated a reply with the results of the investigation by telephone or email to the Retailer. The Service Provider must communicate this reply within 2 business days. The Service Provider and the Retailer must negotiate a resolution of the situation, with the agreed resolution being reflected in each party's systems.
- b. If the requested work was partially completed (ServiceOrderStatus = "Partially Completed") or not completed (ServiceOrderStatus = "Not Completed"), the Retailer may need to raise a new ServiceOrderRequest for follow-up work.

2.8 Delivery priorities

- a. 'High Priority' <u>ServiceOrderRequests</u> are defined as same day or next day Re-energisations or cancellations of same day Re-energisations or De-energisations.
- b. The Retailer may only use the *Priority* value of "High" (in the Message header) for 'High Priority' ServiceOrderRequests.
- c. The Service Provider must not reject an otherwise valid <u>ServiceOrderRequest</u> due to the incorrect use of the "High" *Priority* value.
- d. Delivery priority (the Message *Priority* field) must only be used to prioritise the retrieval, validation and acknowledgement of ServiceOrderRequests.

2.9 Works Scheduling

a. The Service Provider must use the ServiceOrderType, ScheduledDate and the CustomerPreferredDateAndTime fields to determine when the work should be scheduled and completed.

2.10 Cancelling a ServiceOrderRequest

- a. A Retailer may attempt to cancel the work associated with a ServiceOrderRequest up to the point at which a ServiceOrderResponse has been received. To do so, the Retailer must send a Service Order cancellation to the relevant Service Provider using a ServiceOrderRequest. The ServiceOrderRequest must have the ActionType set to "Cancel" and must quote the RetServiceOrder of the Request to be cancelled.
- b. If the Retailer needs to cancel a Service Order urgently, this must be communicated to the Service Provider by phone. The Retailer must also send a "Cancel" <u>ServiceOrderRequest</u> on the same business day, unless otherwise agreed with the Service Provider.
- c. On receipt of a ServiceOrderRequest cancellation:
 - If the original Request has been received by the Service Provider and a <u>BusinessAcceptance/Rejection</u> has not been sent, the Service Provider will:
 - a. Accept both Requests, and
 - b. Send a <u>ServiceOrderResponse</u> to the original <u>ServiceOrderRequest</u> with a Status of "Not Completed" and an *ExceptionCode* of "Retailer Cancellation".
 - 2. If the original Request has been received and accepted by the Service Provider:
 - a) If the <u>ServiceOrderRequest</u> has been completed or the Service Provider is unable to cancel the field work, the Service Provider will reject the "Cancel" <u>ServiceOrderRequest</u> with an *EventCode* indicating "Unable to cancel <u>ServiceOrderRequest</u>. Requested work has commenced or is completed."
 - b) If the <u>ServiceOrderRequest</u> has already been cancelled in the Service Provider system (e.g. triggered by a phone call from the Retailer for a same day cancellation) or the Service Provider is able to cancel the field work, the Service Provider will accept the "Cancel" ServiceOrderRequest.

- 3. If the original <u>ServiceOrderRequest</u> has not been received by the Service Provider, the Service Provider must:
 - a) Wait for 30 minutes (to allow time for the associated "New" (or "Replace") ServiceOrderRequest to arrive).
 - 1. If the "New" (or "Replace") <u>ServiceOrderRequest</u> arrives:
 - a) Accept the "New" (or "Replace") ServiceOrderRequest.
 - b) Accept the "Cancel" ServiceOrderRequest.
 - c) Provide a ServiceOrderResponse to the Service Order.
 - 2. If the "New" (or "Replace") <u>ServiceOrderRequest</u> has not arrived:
 - Reject the "Cancel" <u>ServiceOrderRequest</u> with an EventCode indicating "Unable to Cancel, Original Request Not Received".
- 4. If the "New" (or "Replace") <u>ServiceOrderRequest</u> subsequently arrives, the Service Provider will reject the Request using an *EventCode* indicating "Previous Cancellation Already Processed".
- d. Charges consistent with the allowed *ProductCodes* may apply for any cancelled <u>ServiceOrderRequest</u>.

2.11 Updating a <u>ServiceOrderRequest</u>

- a. Service Providers shall not accept updated <u>ServiceOrderRequest</u> transactions. To change a <u>ServiceOrderRequest</u> Retailers may either:
 - i. Cancel the original Request and issue a new one or,
 - ii. By agreement, the Service Provider may accept updates to <u>ServiceOrderRequests</u> advised by telephone or email.

2.12 Common business practices

2.12.1 General

a. **MSATS Relationship** - An MSATS transaction does not remove the need for a Service Order. For example, where the prospective transfer is to take place on a Special Read, the Retailer must raise a Special Read <u>ServiceOrderRequest</u> to the appropriate Service Provider.

b. Service Time

- ServiceTime is used to inform the Service Provider when the work can be performed, and it also indicates what charges the Retailer is willing to accept.
- 2. For work the Retailer requests only to be undertaken outside Business Hours:
 - i. The Retailer must specify a *ServiceTime* of "Non-Business Hours" and must ensure the information in the *SpecialInstructions* field provides additional and specific information regarding the detail and reason for the "Non-Business Hours" request.
 - ii. The Service Provider must take into account the value in the ServiceTime field when scheduling the <u>ServiceOrderRequest.</u>
 - iii. Indicates that the Retailer will accept any "Non-Business Hours"

charges.

- 3. Where the Retailer does not wish to pay an after-hours fee a *ServiceTime* of "Business Hours" should be used. This indicates that the Retailer will not accept after-hours charges and will accept a delay in service completion (within the bounds of agreed service levels) in preference to undertaking the work after-hours.
- 4. Where the Retailer prefers the work to be undertaken within business hours but is willing to pay the after-hours fee where necessary in order to speed up completion, a *ServiceTime* of "Any Time" should be used. This indicates that the Retailer will accept after-hours charges if the work needs to be undertaken outside Business Hours.
- c. **Meter Reading Date** Where a meter reading is associated with a Service Order, the Service Provider must ensure that the meter reading date provided via the MDFF file aligns with the date the Service Order was completed (*ActualDateAndTime*).
- d. Customer Details Where Customer Details (name and telephone number) are required for the completion of a ServiceOrderRequest, these must be provided using the Customer's contact details fields (CustomerContactName, CustomerContactTelephoneNumber). It is anticipated that this information not be used to permanently update the Service Provider's customer-related records; any permanent updates to Customer Details must be sent from the Retailer to the Service Provider in a Customer Details Notification. The Customer and contact information provided in a ServiceOrderRequest should only be used for the completion of the identified work.
- e. **Site Details** The Retailer should ask the Customer if there are any Hazards or Access Requirements prior to initiating a <u>ServiceOrderRequest</u>. Where the Customer reports no Hazards or Access requirements the Retailer must indicate this using the appropriate values in the <u>ServiceOrderRequest</u>. This information should be used for the completion of the identified work only.
 - i. If the Customer has supplied any special access details, the Retailer must include these in *AccessDetails*. These details exclude the hazards covered by the *HazardDescription* field.
 - a) Where the Customer reports no access requirements, the Retailer must indicate this by using the value "Customer Reports No Access Requirements" in the *AccessDetails* field.
 - b) Any permanent updates to access or hazard details must be sent from the Retailer to the Service Provider in a SiteAccessNotification.

f. Read all meters

i. Where the Service Provider reads the meter as part of completing the <u>ServiceOrderRequest</u>, the Service Provider must use reasonable endeavours to read all meters at the NMI. Excluding <u>ServiceOrderRequests</u> that are Not Completed, where an actual meter reading is not taken, a substitution meter reading must be provided.

g. Meter Serial Number

- i. MeterSerialNumber is required where work is specific to a meter. The Retailer must provide the MeterSerialNumber if it is available. A Service Provider will reconcile the NMI / MeterSerialNumber combination(s) against information held in their records, and thereby help confirm the correct Site will be visited for the Service as early in the process as possible. If the requested work affects all meters, the Retailer does not have to provide any meter serial numbers.
- ii. Where the Service Provider identifies a discrepancy between a NMI and the MeterSerialNumber the Service Provider must progress the ServiceOrderRequest if it believes the discrepancy relates to its own data. If it believes the discrepancy relates to the MeterSerialNumber provided by the Retailer, the Service Provider will Reject the ServiceOrderRequest except for High Priority Service Orders, where the Service Provider will contact the Retailer and agree how to resolve the discrepancy. If the ServiceOrderRequest is Rejected, the Service Provider must provide the MeterSerialNumber(s) in the Explanation field associated with the appropriate EventCode ("Invalid data. Details provided in Explanation").

h. ProposedTariff field

The Service Provider must not reject the <u>ServiceOrderRequest</u> if the *ProposedTariff* value is wrong or does not suit the Site's metering. The MSATS notification will provide the details of the tariff(s) actually allocated to the Site.

i. Other rules

- The Service Provider may seek to recover costs for any actioned work from the Retailer who requested that work that was completed or attempted.
- ii. Retailers must use reasonable endeavours to send

 <u>ServiceOrderRequests</u> as they arise and not to save them up and send
 them in a batch. Refer section 2.4.a of the Technical Delivery
 Specification for details regarding the bundling of transactions.

2.12.2 Service Paperwork

a. Where Service Paperwork⁴ is required the Service Provider is not obligated to complete the Service Order until the Service Paperwork jurisdictional obligations are satisfied.

⁴ The Service Paperwork reference table is described in the B2B Procedure Technical Delivery Specification.

- b. For connection points, where Retailers receive Service Paperwork or are required to provide paperwork to the Service Provider, Retailers must;
 - Only raise the Service Order after receiving or preparing all Service Paperwork, and
 - ii. Include the Service Paperwork number, where provided on the Service Paperwork, in the *FormNumber* or the *SafetyCertificateId* field of the Service Order as appropriate
- c. In other instances where a Service Paperwork is required the Service Order number is to be included with the Service Paperwork, as follows, (SafetyCertificateMethodSent page 63):
 - For Faxing the Service Order number is to be clearly displayed at the top right hand corner of the Service Paperwork
 - ii. For emailing the Service Order number is to be clearly displayed in the subject line of the email
 - iii. For Online systems as agreed by the users of the online system
 - iv. When left 'On-Site' the Service Order number is not required
 - v. When provided directly to the Service Provider by a party other than the Retailer the Service Order number is not required

In this case, even if the Retailer is provided with a copy of the Service Paperwork by the Service Provider, the Retailer is not required to provide a copy of the Service Paperwork back to the Service Provider when raising a Service Order.

- d. Upon receipt of the <u>ServiceOrderRequest</u> that requires Service Paperwork to be provided by the Retailer, the Service Provider must:
 - i. not reject the <u>ServiceOrderRequest</u> on the basis of missing paperwork
 - ii. where the necessary Service Paperwork has not been received, wait at least 1 hour to receive Service Paperwork prior to providing a Business Signal of BusinessAcceptance/Rejection

Note: The Service Provider can send a <u>BusinessAcceptance/Rejection</u> at any time within the hour when the paperwork is received (and reconciled to the Service Order) or is not required.

- iii. within the timeframes permitted for the <u>BusinessAcceptance/Rejection</u> and after 1 hour, where all necessary Service Paperwork has not been received and the Service Provider wishes to accept the <u>ServiceOrderRequest</u>, respond with a severity "Warning" with a Business Event of 'Documentation required'
- e. where the Service Order is 'Rejected' or 'Not Completed' for reasons other than 'Missing Paperwork', the Retailer raises a subsequent ServiceOrderRequest, the Retailer:
 - i. is not required to resend the Service Paperwork (eg the Service Provider already has this paperwork)
 - ii. must populate the *RetServiceOrder* value of the rejected or not completed Service Order in the *SpecialInstructions* field of the replacement Service Order. This will be used to cross reference with the Service Paperwork already provided

- f. Upon receipt of the <u>BusinessAcceptance/Rejection</u> of Accept with a Business Event of "Documentation required", the Retailer must provide missing paperwork by the end of the next business day.
- g. After providing the <u>BusinessAcceptance/Rejection</u> of Accept with a Business Event of "Documentation required", the Service Provider has not received the necessary Service Paperwork by the end of the next business day, the Service Provider must send a <u>ServiceOrderResponse</u> with <u>ServiceOrderStatus</u> of 'Not Completed' and an <u>ExceptionCode</u> of 'Documentation Not Provided'.
- h. The following timing definitions apply for managing Service Orders requiring paperwork, as demonstrated in the figure below:

Figure 5: Service Paperwork Timing

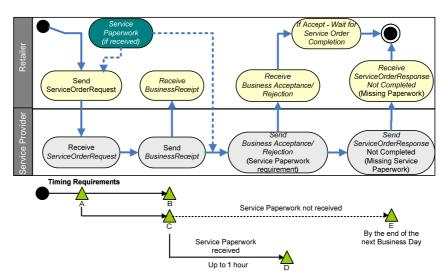


Figure 6: Timing Points

Timing Point	Definition
А	This is the timing point where the Retailer issues a ServiceOrderRequest to a Service Provider.
В	This is the timing point where the Service Provider sends a <u>BusinessReceipt</u> for the Service Order.
С	This is the timing point where the Service Provider commences the required waiting period for Service Paperwork.
	Note: The Service Provider can send a <u>BusinessAcceptance/Rejection</u> at any time within the hour when the paperwork is received (and reconciled to the Service Order) or is not required.
D	This is the timing point where the Retailer receives the BusinessAcceptance/Rejection of Accept. When Service Paperwork is missing this Accept shall include a warning - missing paperwork. Following a BusinessAcceptance/Rejection of Warning, this timing point is also the commencement of the period where the Retailer must provide the Service Provider the necessary Service Paperwork, by the end of the next business day.
E	This is the timing point where, if the Service Provider has still not received the necessary Service Paperwork, then the Service Provider must provide a <u>ServiceOrderResponse</u> with <u>ServiceOrderStatus</u> of 'Not Completed' and an <u>ExceptionCode</u> of "Documentation Not Provided".

2.12.3 Explanation of the use of the ServiceOrderSubType codes

- a. The ServiceOrderSubType must be used where the type of work required is known and covered by the available codes. If no ServiceOrderSubType is provided in a ServiceOrderRequest, the Service Provider's normal practice will apply.
- b. The use of ServiceOrderSubType must conform with the rules in the table below.

Figure 7: Service Order Subtypes

ServiceOrder SubType	Explanation of use	Used with ServiceOrderType
Empty	Each Service Providers' Standard	All ServiceOrderTypes
Refer to clause 2.12.3.a	Practice will apply.	
Exchange Meter	This code must only be used for the exchange of one meter for another.	Adds & Alts
Install Controlled Load	This code must only be used for the installation of standard controlled load equipment. "Standard" refers to the normal type of equipment installed by the Service Provider for this purpose.	Adds & Alts
Install Hot Water	This code must only be used for the new installation of a standard hot water meter and associated control equipment. "Standard" refers to the normal type of equipment installed by the Service Provider for this purpose.	Adds & Alts
Install Meter	This code must only be used for the installation of a new meter(s) (except for a hot water meter).	Adds & Alts
Move Meter	This code must be used when a meter requires relocation.	Adds & Alts
Remove Meter	This code must only be used when removal of a single redundant meter is required.	Adds & Alts
	The specific meter should be indicated by using the <i>MeterSerialNumber</i> field.	
	This code must not be used for a Supply Abolishment <u>ServiceOrderRequest</u> .	
Pillar box, Pit or Pole Top	This code must only be used for a De- energisation by a physical disconnection of the service mains at the connection to the network.	De-energisation

ServiceOrder SubType	Explanation of use	Used with ServiceOrderType	
Pillar-Box Pit Or Pole-Top (Non-Payment)	This code must only be used for a De- energisation by a physical disconnection of the service mains at the connection to the network for non-payment.	De-energisation	
Remove Fuse	This code must only be used for a De- energisation at the fuse or where the meter wires are to be removed at the meter.	De-energisation	
Remove Fuse (Non-Payment)	This code must only be used for a De- energisation at the fuse or meter as part of a non-payment process.	De-energisation	
Sticker	This code must only be used for a De- energisation using a sticker without physical de-energisation and a final read is required.	De-energisation	
Inspect	This code must only be used when a general metering inspection is required to check a reported or suspected fault.	Meter Investigation	
Meter Test	This code must only be used to check that the metering installation is accurately measuring the energy consumed.	Meter Investigation	
Tamper	This code must only be used when an inspection is required where supply or equipment tampering is suspected.	Meter Investigation	
Change Controlled Load	This code must only be used for changing from one controlled load tariff to another.	Meter Reconfiguration	
Change Tariff	This code must only be used for changes to tariff that require meter reprogramming (except for controlled load timing changes).	Meter Reconfiguration	
Change Timeswitch	This code must only be used for changing timeswitch settings.	Meter Reconfiguration	
Permanent	This code must be used when the supply location is expected to be the final location.	New Connection	
Temporary	This code must be used when the supply location is expected to be removed at a later date.	New Connection	
Temporary In Permanent	This code must be used for temporary connections at the permanent supply location.	New Connection	

ServiceOrder SubType	Explanation of use	Used with ServiceOrderType
After Disconnection For Non- Payment	This code must only be used for a Re- energisation after disconnection as part of a non-payment process.	Re-energisation
New Reading Required	This code must only be used when the Retailer wants a reading taken, rather than a deemed meter reading (refer 2.12.7.a).	
Retrospective Move-in	This code must only be used when the Retailer requires a move-in reading for an already Energised Site.	Re-energisation
	Refer section 2.6.2.c.1.iii.	
Sticker Removal	This code must only be used for NMIs located in South Australia.	Re-energisation
	This code must only be used to re- energise a Site that has been de- energised using a sticker (i.e. not physically de-energised).	
	The Service Provider will visit the Site, take a meter reading, and remove the sticker if necessary.	
	Refer 2.12.7.i for further details.	
Check Read	This code should only be used when there is a reported error in the meter reading. This is used to check the accuracy of the meter reading only.	Special Read
	If the Retailer requires anything more than a reading (e.g. verification of meter number, number of dials etc) a Meter Investigation Request should be issued.	
Final Read	This code must only be used when the Retailer requires a reading for preparing a final bill for the Customer.	Special Read

Note: Empty is defined as no value entered into the ServiceOrderSubType field.

2.12.4 Explanation of use of ExceptionCodes

a. The use of ExceptionCodes must conform with the rules in the table below.

Figure 8: ExceptionCodes Usage

Value	Definition	Used with ServiceOrderStatus
Customer On- Site	There is a Customer at Site and the Site was not deenergised.	Limited to De-energisation ServiceOrderRequests only with a status of 'Not Completed'.
		This value is not allowed for Deenergisation ServiceOrderRequests with ServiceOrderSubType of "Remove Fuse (Non-payment)" or "Pillar box, Pit or Pole top (Non-payment)".
Customer Prevented	Customer prevented de- energisation.	Limited to De-energisation ServiceOrderRequests only with a status of 'Not Completed'
Service Provider Cancellation	Service Provider cancellation. Details must be provided in <i>SpecialNotes</i> .	Not Completed
Documentation Not Provided.	Documentation required for the completion of the requested work has not been provided. Details must be provided in <i>SpecialNotes</i> .	Not Completed
De-energisation Not Completed Due To A Re- energisation	De-energisation not completed due to a Re-energisation received for the same period.	Not Completed
Metering Problem	Metering problem preventing completion of meter reading.	Partially Completed
Meter Reading Only Undertaken Due To Prior Re- energisation	Indicates that a meter reading only was taken, rather than the requested de-energisation, due to a prior Re-energisation.	Completed
	Refer section 2.12.15.d.	
New Customer On-Site	There is a Customer at Site who claims to be a new Customer.	Limited to De-energisation ServiceOrderRequests only with a status of 'Not Completed'.
No Supply	Supply not available.	Not Completed
Other	Other reasons. Details must be provided in <i>SpecialNotes</i> .	Not Completed, Partially Completed
Reading Problem	Reading problem preventing completion of meter reading.	Partially Completed

Value	Definition	Used with ServiceOrderStatus
Retailer Cancellation	Retailer cancellation (any charges for work partially completed should be indicated by appropriate <i>Product Codes</i>).	Not Completed
Request Submitted By Another Retailer	Request not completed due to an alternate Request received from another Retailer.	Not Completed
Sensitive Load	Sensitive load (such as a Life-Support Customer) and did not de-energise.	Limited to De-energisation ServiceOrderRequests only with a status of 'Not Completed'.
Unable To Access	Unable to gain access to complete Request.	Not Completed
Unknown Load	Used where the Site draws a significant load when reenergised and the Customer is not present. The Site was not left re-energised for safety reasons.	Not Completed
Unsafe	Deemed unsafe to complete Request.	Not Completed

2.12.5 Allocate NMI

- a. This Service Order Type must only be used in NSW.
- b. This Service Order type must be used for a Site where the Retailer wants the Site registered in MSATS with them at the time of NMI creation. Because the Service Provider does not do the actual connection work in NSW, the only part of the new connection process requiring a B2B transaction in NSW is the allocation of the NMI. Refer process diagram below (Figure 3).
- c. By submitting the <u>ServiceOrderRequest</u>, the Retailer confirms they expect to be the Customer's Retailer as at the Connection Date.
- d. On receipt of an Allocate NMI <u>ServiceOrderRequest</u>, the Service Provider must allocate a NMI and issue it to the Retailer using a <u>ServiceOrderResponse</u>. The Service Provider must populate the Retailer who has issued the Allocate NMI <u>ServiceOrderRequest</u> as the FRMP in MSATS. The Retailer must not object to being allocated as the FRMP where they have lodged the <u>ServiceOrderRequest</u>.
- e. Where a Service Provider receives an Allocate NMI <u>ServiceOrderRequest</u> for a Site that a NMI has already been allocated, the Service Provider must send a <u>BusinessAcceptance/Rejection</u> with a rejection message of "NMI already allocated for this address".

- f. Where a Service Provider receives an Allocate NMI <u>ServiceOrderRequest</u> for a Site that the Service Provider reasonably considers is too early in the development process for the legitimate allocation of a NMI, the Service Provider must contact the Retailer to discuss the situation. The subsequent <u>ServiceOrderResponse</u> will be consistent with the agreement reached with the Retailer.
- g. The Retailer must provide the NMI to the Customer, or Accredited Service Provider (ASP) or builder, with a request that the NMI is included on relevant electrical works forms. These forms include the Notification of Additional Load, the Application for Connection (AFC), and the Notice of Service Work (NOSW). If the NMI is not provided on the NOSW form, the DNSP will reject the NOSW.

DNSP ASP Prospective Retailer Start Retailer contacts Customer for new electricity supply DNSP receives Allocate NMI Retailer sends Allocate NMI ServiceOrderRequest allocates
NMI and creates record in MSATS ServiceOrderRequest to host DNSP advising of ownership of site, requesting with NMI creation with Retailer as FRMP NMI Status ="G" DNSP sends Allocate NMI Retailer receives ServiceOrderResponse to the <u>ServiceOrderResponse</u> Retailer Retailer provides information to the ASP for inclusion on AFC/ ASP receives NMI information for inclusion on NOSW or appropriate forms appropriate forms ASP carries out required new connection work ASP submits the required DNSP receives the required electricial connection forms electricial forms from the ASP with the NMI included with the NMI included on the forms DNSP updates NMI record in MSATS adding standing data and updating NMI Status to "A" Retailer receives a MSATS Notification of an update to the NMI record Retailer uses Allocate NMI ServiceOrderResponse and MSATS Notification to align their Customer records

Figure 9: NSW Greenfield New Connection process

2.12.6 New Connections

- a. The Retailer and Service Provider must ensure that all necessary paperwork is available and completed in order to progress and complete the New Connection. The ServiceOrderRequest does not replace the need for the paperwork associated with a New Connection. This Service Order type has Service Paperwork requirements in some jurisdictions. See clause 2.12.2 for details regarding Service Paperwork processes.
- b. A Retailer must use the *SpecialInstructions* field to advise a Service Provider of any specific tariff or metering requirements that are not already provided in the New Connection <u>ServiceOrderRequest</u>
- c. If the Service Provider considers the requested metering configuration is incorrect, the Service Provider may advise the Retailer of this using a <u>BusinessAcceptance/Rejection</u> transaction.
- d. If the Service Provider installs a metering configuration different from that requested by the Retailer, the Service Provider must advise the Retailer of the metering configuration and the reason for it in the *SpecialNotes* field of the <u>ServiceOrderResponse</u>.
- e. In SA the Service Provider must advise the Retailer of the date for an Appointment to complete a New Connection using an ServiceOrderAppointmentNotification transaction.

2.12.7 Re-energisation

- a. For Type 6 metered sites, if there is no requirement to visit the Site to perform the Re-energisation (eg Customer removes sticker and switches the main switch on), the Service Provider may use the last actual read if it is less than 6 weeks prior to the move-in date, or such other period as otherwise permitted by jurisdictional regulations. This read must be provided to the Retailer and MSATS as if an actual read occurred on the move-in date.
- b. In order to avoid delay in Customer re-energisations, Service Providers should re-energise upon receiving a <u>ServiceOrderRequest</u> irrespective of the transfer status in MSATS.
- c. For after hours Re-energisations, see 2.12.1.
- d. Service Providers may refuse to complete a Re-energisation where there is no access to the main switch, Retailers should provide suitable advice to the Customer regarding turning off the main switch(es) to ensure safety of the premises when re-energised.
- e. If a Retailer raises a Re-energisation <u>ServiceOrderRequest</u> without a ServiceOrderSubType, the Service Provider must <u>undertake</u> the necessary fieldwork to ensure that the Site is energised and a read is provided for the date component of ActualDateAndTime (subject to 2.12.7.a).
- f. If the Retailer does not know what specific type of Re-energisation is required, the Retailer should not specify a *ServiceOrderSubType*.
- g. The Service Provider must not reject a Re-energisation <u>ServiceOrderRequest</u> if the Site is already energised. They must return an appropriate <u>ServiceOrderResponse</u> and provide a meter reading.

- h. In Victoria, if a service has been off supply (de-energised) for more than 12 months, the SIRs (Service Installation Rules) require certified evidence that an installation is safe to reconnect; eg Certificate of Electrical Safety (CES), EWR or a letter that a safety check has been conducted by an electrical contractor. If this notification is not provided, the Service Provider may reject the <u>ServiceOrderRequest</u>. This Service Order type has Service Paperwork requirements in some jurisdictions. See clause 2.12.2 for details regarding Service Paperwork processes.
- i. In SA, where a Customer advises the Retailer they have already moved into the Site, the Site is energised (left energised or energised by the Customer) and the Retailer requires a move-in reading, the Retailer must raise a Reenergisation <u>ServiceOrderRequest</u> with a <u>ServiceOrderSubType</u> of "Sticker Removal". The Service Provider will provide a meter reading in accordance with the Metrology Procedure, undertaking field work if necessary. Where this code is used, the <u>CustomerPreferredDateAndTime</u> must not be retrospective where the meter type is 6.
- j. In Tasmania, if a service has been off supply (de-energised) for more than 6 months, the SIR (Service Installation Rules) require certified evidence in the form of an Electrical Installation Notice (EIN) and an Electrical Works Request (EWR) to state that the installation is safe prior to re-energisation. If this notification is not provided, the Service Provider may reject the ServiceOrderRequest.

2.12.8 De-energisation

- a. When the Service Provider has access to perform the De-energisation but reasonably believes that there is a valid reason the De-energisation should not take place, the Service Provider may contact the Retailer by phone and (within reason) act upon the instructions provided by the Retailer.
- b. The Retailer must use the *ServiceOrderSubType* to indicate what type of deenergisation is required. If no detail is provided, the Service Provider's normal practice will apply.
- c. Where the Service Provider receives a De-energisation <u>ServiceOrderRequest</u> for a De-energised Site:
 - i. If the Service Provider reasonably determines that no work is required, the Service Provider must reject the <u>ServiceOrderRequest</u> with an <u>EventCode</u> of "Rejection – Site Already De-energised" in the <u>BusinessAcceptance/Rejection</u>.
 - ii. If the Service Provider has accepted the De-energisation ServiceOrderRequest, the Service Provider must send a ServiceOrderResponse with a ServiceOrderStatus of "Not Completed", an ExceptionCode of "Service Provider Cancellation", with details of the reason for the cancellation in the SpecialNotes.
- d. De-energisation for non-payment:
 - The Retailer must use a ServiceOrderSubType of "Remove Fuse (Non-payment)" or "Pillar box, Pit or Pole top (Non-payment)" for a Deenergisation for Non-payment.

- 2. If payment is received by the Retailer before the <u>ServiceOrderResponse</u> is received by the Retailer from the Service Provider, the Retailer must raise a cancellation <u>ServiceOrderRequest</u>, if the <u>ScheduledDate</u> is in the future. (Same day cancellations are to follow clause 4 below.)
- The Service Provider must not accept payment of any kind on behalf of the Current Retailer. If payment is offered or discussion/dispute eventuates the Service Provider's Disconnecting Officer may contact the Current Retailer for direction whilst at the premises. The Officer, not the Customer, should make this call.
- 4. If the Retailer needs to cancel the <u>ServiceOrderRequest</u> urgently, this must be communicated to the Service Provider by phone (refer 2.10).
- 5. This Service Order type has Service Paperwork requirements in some jurisdictions. See clause 2.12.2 for details regarding Service Paperwork processes.
- 6. "Customer On-Site" is not a valid *ExceptionCode* for this *ServiceOrderSubType*.

2.12.9 Meter Reconfiguration

a. The Retailer must specify the required configuration in the *SpecialInstructions* field of the ServiceOrderRequest.

2.12.10 Special Read

- a. Where necessary, prospective Retailers must initiate the transfer into MSATS within 2 business days of (or as required by the CATS Procedure or jurisdiction regulations) the date a Special Read <u>ServiceOrderRequest</u> is sent (that is related to a transfer). Where a Special Read has already occurred, the new Retailer must still initiate a transfer request in MSATS within 2 business days.
- b. A Service Provider must ensure that a <u>ServiceOrderResponse</u> to a Special Read <u>ServiceOrderRequest</u> does not have a <u>ServiceOrderStatus</u> of "Partially Complete". Refer 2.6.5.a.ii.

2.12.11 Adds and Alts

- a. The Retailer and Service Provider must ensure that all necessary paperwork is available and completed in order to progress and complete the Adds and Alts. The <u>ServiceOrderRequest</u> does not replace the need for the paperwork associated with an Adds and Alts. This Service Order type has Service Paperwork requirements in some jurisdictions. See clause 2.12.2 for details regarding Service Paperwork processes.
- b. The Retailer must use the *ProposedTariff* field to advise the Service Provider of any specific tariff that the Retailer requires. The *SpecialInstructions* field should provide additional information, such as metering requirements or any other special requirements.
- c. If the Service Provider considers the requested metering configuration is incorrect, the Service Provider may advise the Retailer of this using a *BusinessAcceptance/Rejection* transaction.

d. If the Service Provider installs a metering configuration different from that requested by the Retailer, the Service Provider must advise the Retailer of the metering configuration and the reason for it in the *SpecialNotes* field of the ServiceOrderResponse.

2.12.12 Meter Investigation

[Intentionally left blank.]

2.12.13 Supply Abolishment

a. In SA, Victoria, Tasmania and Queensland, the Retailer must ensure that all necessary paperwork is supplied to the Service Provider in order to progress and complete the Supply Abolishment. The <u>ServiceOrderRequest</u> does not replace the need for the paperwork associated with a Supply Abolishment. This Service Order type has Service Paperwork requirements in some jurisdictions. See clause 2.12.2 for details regarding Service Paperwork processes.

2.12.14 Miscellaneous

a. Retailers must not use this Service Order type for Standing Data enquiries. This includes seeking confirmation and clarification of address details, tariff details, Site network relationship details such as DLF & TNI, meter details, etc.

2.12.15 Multiple Service Orders

- a. This section provides the business rules for the management of situations where multiple <u>ServiceOrderRequests</u> apply to a Site at, or close to, a point in time. The business rules are presented in a series of scenarios.
- b. The multiple Service Order rules apply to any incomplete*
 <u>ServiceOrderRequests</u> with *ScheduledDates* within a 5 business day period.
 - * 'Incomplete' means a <u>ServiceOrderResponse</u> has not been sent or the Service Provider is unaware of the status of work that is currently in progress.
- The key principles for the management of multiple Service Order situations are:
 - 1. The Customer's interests take priority (i.e. ensuring power is turned on in a timely manner/ not disrupted).
 - 2. Each Retailer must use reasonable endeavours to minimise sending multiple conflicting <u>ServiceOrderRequests</u> for a single NMI.
- d. Where there is a Re-energisation and De-energisation received for the same Site, Service Providers have the discretion to undertake a single meter reading instead of a fuse removal followed by a fuse insertion. Scenarios 1-6, detailed in section 2.12.15.2, allow for this practice.
- e. The scenarios, detailed in section 2.12.15.2, assume that the De-energisation <u>ServiceOrderRequest</u> has a *ConfirmedDe-energisation* value of "No".

1. Where the *ConfirmedDe-energisation* value is "Yes" in the Deenergisation <u>ServiceOrderRequest</u>, the situation will be treated by the Service Provider as an exception to the rules in this section. The Service Provider must contact the Prospective Retailer who has raised a Reenergisation Request to assist in the resolution of the situation.

2.12.15.1 <u>Multiple Service Orders for Multiple Retailers</u>

a. The following table summarises the scenarios that apply to specific combinations of ServiceOrderRequests raised by current and prospective Retailers. The numbers in each cell indicate which scenario applies to the specific combination. An "x" means the Service Provider will reject the ServiceOrderRequest from the prospective Retailer, irrespective of whether it is received first or second.

Summary of the Management of Multiple Service Order and Multiple Retailer Situations

Figure 10: Service Order summary

		Prospective Retailer									
		Allocate NMI	New Connection	Re-energisation	De-energisation	Special Read	Adds & Alts	Meter Reconfiguration	Meter Investigation	Supply Abolishment	Miscellaneous
	Allocate NMI	8	Х	Х	N/A	Х	х	Х	N/A	N/A	N/A
	New Connection	Х	8	Х	N/A	Х	7	7	N/A	N/A	N/A
	Re-energisation	Х	Х	8	N/A	9	7	7	N/A	N/A	N/A
_	De-energisation	Х	х	1-6	N/A	1-6	7	7	N/A	N/A	N/A
Retailer	Special Read	Х	Х	9	N/A	9	7	7	N/A	N/A	N/A
	Adds/Alts	Х	Х	9	N/A	9	7	7	N/A	N/A	N/A
Current	Meter Reconfiguration	х	Х	9	N/A	9	7	7	N/A	N/A	N/A
Cu	Meter Investigation	х	Х	9	N/A	9	7	7	N/A	N/A	N/A
	Supply Abolishment	х	Х	7	N/A	9	7	7	N/A	N/A	N/A
	Miscellaneous	Х	Х	9	N/A	9	7	7	N/A	N/A	N/A

b. The shading in the De-energisation, Meter Investigation, Supply Abolishment and Miscellaneous columns indicate that Prospective Retailers are not allowed to raise these types of <u>ServiceOrderRequests</u> (refer 2.2.1.b).

c. The management of situations involving concurrent Service Orders will be according to which of 9 scenarios apply.

Figure 11: Multiple Service Order Scenarios

Scenario	1 st Request Received	2 nd Request Received	Description
1	De-energisation	Re-energisation	Re-energisation before De- energisation
2	De-energisation	Re-energisation	Re-energisation date equals De- energisation date
3	De-energisation	Re-energisation	Re-energisation after De- energisation
4	Re-energisation	De-energisation	De-energisation before Re- energisation
5	Re-energisation	De-energisation	De-energisation date equals Re- energisation date
6	Re-energisation	De-energisation	De-energisation after Re- energisation
7	Re-energisation	Supply Abolishment	Receipt of Re-energisation and Supply Abolishment for same date
8	Any Service Order	Matching Service Order	Multiple Service Orders of the same type in 5 day window
9	Any Service Order	Any Service Order	Any other multiple ServiceOrderRequest situations not covered by Scenario's 1-8 above

d. In these scenarios, other Service Order Types that can be raised by a Prospective Retailer and Re-energisations Service Orders are interchangeable. Where the multiple <u>ServiceOrderRequests</u> involve these other Service Order Types, the processes are the same as for Re-energisations and De-energisations.

2.12.15.2 <u>Scenario Process Description - Scenarios 1 – 6</u>

- a. Upon receipt of a Re-energisation Request and a De-energisation Request, the Service Provider will:
 - 1. Accept the Re-energisation Request (having already accepted the Deenergisation Request).
 - 2. If the Service Provider can cancel the de-energisation fieldwork, the Service Provider will send a "Not Completed" <u>ServiceOrderResponse</u> to the De-energisation Request with an *ExceptionCode* indicating " Deenergisation Not Completed Due To A Re-energisation ".
 - a. If the Re-energisation field work associated with the Re-energisation Request is successful, the Service Provider will:
 - Send a "Completed" <u>ServiceOrderResponse</u> to the Reenergisation Request with a meter reading *ProductCode*.

- b. If the Re-energisation field work associated with the Re-energisation Request is not successful:
 - Send a "Not Completed" <u>ServiceOrderResponse</u> to the Reenergisation Request with an *ExceptionCode* indicating the reason.
- 3. If the de-energisation fieldwork cannot be rationalised by the Service Provider, the Service Provider will:
 - Undertake the necessary field work to ensure that the final status of the Site is energised;
 - b. Send a <u>ServiceOrderResponse</u> to both <u>ServiceOrderRequests</u> to indicate the respective outcome of the fieldwork using the relevant *ExceptionCodes* and applicable *ProductCodes*.
- b. If the Retailer who requested the De-energisation still requires the Site to be deenergised (having received a Response with an *ExceptionCode* indicating "Deenergisation Not Completed Due To A Re-energisation"), the Retailer may raise a new <u>ServiceOrderRequest</u> with a *ConfirmedDe-energisation* value of "Yes".

2.12.15.3 <u>Scenario Process Description - Scenario 7</u>

- a. Upon receipt of Re-energisation and Supply Abolishment ServiceOrderRequests from different Retailers, the Service Provider will contact both parties to confirm the Requests.
- b. Upon receipt of Adds and Alts or Meter Reconfiguration and any other type of ServiceOrderRequests from different Retailers, the Service Provider will contact both parties to confirm the Requests.

2.12.15.4 Scenario Process Description - Scenario 8

- a. This scenario covers situations of multiple <u>ServiceOrderRequests</u> of the same type. (These are usually Re-energisations).
- b. If the new <u>ServiceOrderRequest</u> has a *ScheduledDate* greater than or equal to the existing <u>ServiceOrderRequest</u>.
 - 1 Reject the new <u>ServiceOrderRequest</u> with an Event indicating "Request submitted by another Retailer".
 - 2. Undertake the existing <u>ServiceOrderRequest</u> as scheduled.
- c. If the new <u>ServiceOrderRequest</u> has an earlier *ScheduledDate* than the existing <u>ServiceOrderRequest</u>.
 - 1. Accept the new <u>ServiceOrderRequest</u> and schedule the work.
 - 2. Send a "Not Completed" <u>ServiceOrderResponse</u> to the first <u>ServiceOrderRequest</u> with an *ExceptionCode* indicating "Request Submitted By Another Retailer."

2.12.15.5 <u>Scenario Process Description - Scenario 9</u>

- a. This scenario covers the remaining multiple <u>ServiceOrderRequest</u> situations not covered in the earlier scenarios.
- b. Upon receipt of these <u>ServiceOrderRequests</u>, the Service Provider will process each of the Requests.

2.12.15.6 Multiple Service Orders from Same Retailer

a. The following table summarises the specific combinations of <u>ServiceOrderRequests</u> that could potentially be raised by the same Retailer.

Figure 12: New Service Order same Retailer

		New Service Order									
		Allocate NMI	New Connection	Re-energisation	De-energisation	Special Read	Adds & Alts	Meter Reconfiguration	Meter	Supply Abolishment	Miscellaneous
	Allocate NMI	х	Х	х	х	х	х	х	х	х	х
	New Connection	х	Х	х	х	х	х	х	х	Х	Х
der	Re-energisation	х	Х	х	~	~	~	~	~	Х	~
Order	De-energisation	х	х	~	х	~	~	~	~	~	~
Service	Special Read	х	Х	х	~	х	~	~	~	~	~
Ser	Adds/Alts	х	Х	~	~	~	х	~	х	~	~
Existing	Meter Reconfiguration	х	х	~	~	~	~	Х	х	х	~
Exi	Meter Investigation	х	Х	~	~	~	х	х	х	Х	~
	Supply Abolishment	х	Х	х	х	х	х	х	х	Х	~
	Miscellaneous	х	х	~	~	~	~	~	~	~	х

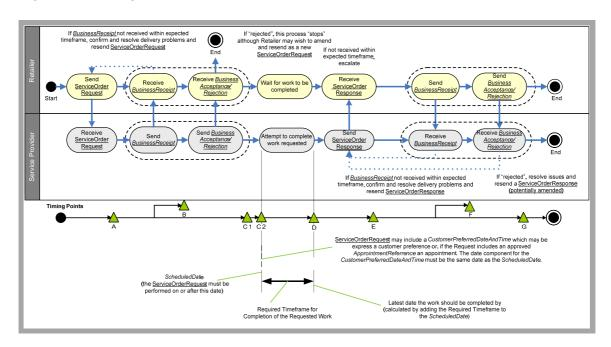
- b. Upon receipt of a combination of multiple <u>ServiceOrderRequests</u> that are deemed valid per the above table (shown by an " " in the relevant cell), the Service Provider will process both <u>ServiceOrderRequests</u>.
- c. Upon receipt of a combination of multiple <u>ServiceOrderRequests</u> that are deemed invalid per the above table (shown by an "x" in the relevant cell), the Service Provider will reject the new <u>ServiceOrderRequest</u> with an Event indicating "Invalid Multiple Service Order Combination".

3 TIMING REQUIREMENTS

3.1 Overview of Timing Requirements

- a. Each stage of the Service Order Process must be completed within prescribed Timing Requirements. These requirements help ensure that activities are completed within regulated timeframes and also provide a reasonable opportunity for relevant participants to process and respond to transactions that may require some manual intervention (where requests have SpecialInstructions, for example).
- b. The Timing Requirements expressed in this section do not take precedence over jurisdictional regulatory requirements and agreed contractual service levels. The Timing Requirements marked with an asterisk in sections 3.3.2 and 3.3.5 are not enforceable under this Procedure. Refer 1.3.
- c. The diagram below illustrates the Timing Requirements for the Service Order Process. These Timing Requirements depend upon the type of Service Order and the ScheduledDate (for ServiceOrderRequests). Specific Timing Requirements are described below.

Figure 13: Timing Overview



Send Service Order Resource Re

Figure 14: Timing for completion of work

3.2 Definition of timing points and periods

3.2.1 Timing points

a. The following definitions apply:

Figure 15: Timing Point table

Timing Point	Definition
А	This timing point is when the Retailer issues a <u>ServiceOrderRequest</u> to a Service Provider.
В	This timing point is when the Retailer receives a <u>BusinessReceipt</u> for a <u>ServiceOrderRequest</u> from the Service Provider.
C1	This timing point is when the Retailer receives a <u>BusinessAcceptance/Rejection</u> for a <u>ServiceOrderRequest</u> from the Service Provider.
	This point must be on or before the ScheduledDate in the ServiceOrderRequest.
C2	This point is the ScheduledDate in the ServiceOrderRequest.
D	This timing point is when the work requested has been completed, or completion has been attempted. This point is the <i>ActualDateAndTime</i> in the <u>ServiceOrderResponse</u> .
E	This timing point is when the Service Provider sends a <u>ServiceOrderResponse</u> following the completion of the work requested, or the attempted completion.
F	This timing point is when the Service Provider receives a <u>BusinessReceipt</u> for a <u>ServiceOrderResponse</u> from the Retailer.
G	This timing point is when the Service Provider receives a <u>BusinessAcceptance/Rejection</u> for a <u>ServiceOrderResponse</u> from the Retailer.

3.2.2 Use of timing periods

Figure 16: Timing Period Table

Timing Period	Definition	Usage
Initiation Period	This is the period from the Customer's request to the Retailer to the sending of the ServiceOrderRequest by the Retailer. Timing Point A is the end of this period.	To be monitored by the Retailer to ensure that regulated requirements are being achieved.
Notice Period	This is the period from the sending of the ServiceOrderRequest by the Retailer to the ScheduledDate in the ServiceOrderRequest. Timing points A and C2 define this period.	To be monitored by the Retailer and the Service Provider to ensure that regulated requirements are being achieved.
BusinessRecei pts for Requests	This is the period from the sending of the ServiceOrderRequest by the Retailer to the receipt of the BusinessReceipt for the ServiceOrderRequest from the Service Provider. Timing Points A and B define this period.	Used by the Retailer to determine whether a ServiceOrderRequest has been received and can be read. If the BusinessReceipt has not been received before the expiry of this period, the Retailer may escalate the non-receipt and, if agreed with the Service Provider, resend the original Request.
Business Acceptance /Rejection for Requests	This is the period from the sending of the ServiceOrderRequest by the Retailer to the receipt of the BusinessAcceptance/Rejection for the ServiceOrderRequest from the Service Provider. This point must be on or before the ScheduledDate in the ServiceOrderRequest. Timing Points A and C1 define this period.	Used by the Retailer to determine whether a service Request has been accepted (and will subsequently be actioned by the Service Provider). If the Business Acceptance / Rejection has not been received before the expiry of this period, the Retailer may escalate the non-receipt.

Timing Period	Definition	Usage
Completion of the Requested Work	This is the period from the ScheduledDate in the ServiceOrderRequest to the completion of the requested work (or attempted completion) by the Service Provider (the ActualDateAndTime in the ServiceOrderResponse). Timing Points C2 and D define this period.	This period represents the regulatory timeframe for the performance of the work requested (where a regulatory timeframe exists). Used by the Retailer and Service Provider to monitor achievement of regulated Timing Requirements.
Issuing a <u>ServiceOrderR</u> <u>esponse</u>	This is the period from the completion of the requested work (or attempted completion) by the Service Provider (the ActualDateAndTime in the ServiceOrderResponse) and the sending of the ServiceOrderResponse by the Service Provider. Timing Points D and E define this period.	If the ServiceOrderResponse has not been received before the expiry of this period, the Retailer may escalate the non-receipt.
<u>BusinessRecei</u> <u>pts</u> for Responses	This is the period from the sending of the ServiceOrderResponse by the Service Provider to the receipt of a BusinessReceipt for the ServiceOrderResponse from the Retailer. Timing Points E and F define this period.	Used by the Service Provider to determine whether a ServiceOrderResponse has been received and can be read. If the BusinessReceipt has not been received before the expiry of this period, the Service Provider may escalate the non-receipt and, if agreed with the Retailer, resend the original response.

Timing Period	Definition	Usage
BusinessAccep tance/Rejection for Responses	This is the period from the sending of the ServiceOrderResponse by the Service Provider to the receipt of a BusinessAcceptance/Rejection for the ServiceOrderResponse from the Retailer. Timing Points E and G define this period.	Used by the Service Provider to determine whether a service response has been accepted by the Retailer and can be "closed". If the BusinessAcceptance/Rejection has not been received before the expiry of this period, the Service Provider may escalate
		Service Provider may escalate the non-receipt.

3.3 Specific Timing Requirements

a. The information in this section summarises the Timing Requirements for various activities. Users of this document should refer to the relevant regulatory documents for details of the exact requirements.

3.3.1 Initiation Period Timing Requirements

- a. In NSW only, Retailers must send the <u>ServiceOrderRequest</u> as soon as possible following Customer request, and no more than 2 hours after receiving the request from the Customer.
- In Queensland only, Retailers who receive a re-energisation
 <u>ServiceOrderRequest</u> from a small customer who is entitled to re-energisation
 must convey that request to the Service Provider as per the relevant
 jurisdictional code.
- c. In all other situations, the Retailer must raise a <u>ServiceOrderRequest</u> no later than the next Business Day following receipt of the Customer's request.

3.3.2 Notice Period Timing Requirements

- a. The minimum amount of notice required by Service Providers for each type of service Request is summarised below. This period is the minimum that a Service Provider needs to schedule and allocate resources. The time the Service Provider then has to complete the work requested is summarised in Section 3.3.5.
- b. In Queensland, the Notice Periods for different feeder types and locations are documented within the Queensland Electricity Code.

Figure 17: Notice Period Table

Service Request	Notice Period
New Connection	No specific requirement.
	There is a 3 business day notice of the date for an Appointment to complete a new connection in SA (refer 3.4.a).

Service Request	Notice Period
Re-energisation	The Service Provider must receive a valid Request for a same business day Re-energisation by:
	a. 2:00pm in ACT
	b. Not available in NSW
	c. 1:00pm in Queensland
	d. 3:00pm in SA except for
	 Re-energisations following disconnection for non- payment, in which case it is 5:00pm.
	 Sticker Removal sub-type where the notice period is 3 days
	e. 3:00pm in Victoria. This only applies to Re- energisations following disconnection for non-payment
	f. 4.00pm in Tasmania
	For same business day, after hours Re-energisations, the Service Provider must receive a valid Request:
	a. by 9:00pm in ACT
	b. Not available in NSW
	c. Not available in Queensland
	 d. Between 3:00pm and 9:00pm in SA (or 5:00pm and 9:00pm for a re-energisation following a disconnection for non-payment), except for
	3 days for Sticker Removal sub-type
	e. Between 3:00pm and 9:00pm in Victoria. This only applies to Re-energisations following disconnection for non-payment
	f. Not available in Tasmania
	For next business day Re-energisations, the Service Provider must receive a valid Request on a business day:
	a. by 3:00pm in Victoria, NSW, Tasmania and ACT
	b. by 5:00pm in Queensland
	c. By 10:00pm in SA except for 3 days for Sticker Removal sub-type

Service Request	Notice Period
De-energisation	To carry out the work in the required timeframe from the day of the receipt of the request the Service Provider must receive a valid Request by:
	a. In ACT, 5:00pm
	b. In SA, if logged by 3:00pm, 2 business days, except Sticker Removal where the period is 3 days
	c. In Victoria, if logged by 3:00pm, 2 business days
	d. In NSW and Queensland, there is no Notice Period. Work is carried out in the required timeframe irrespective of delivery time.
	e. In Tasmania, by 3pm one business day before the next scheduled day for the area. (i.e. Permissible Day)
Special Read	ACT, NSW, Victoria, Queensland: There is no notice period.
	SA: The Notice Period is 3 days if lodged by 3pm.
	TAS: by 3pm one business day before the next scheduled day for the area. (ie Permissible Day)
Adds and Alts	There is no notice period.
Meter Reconfiguration	There is no notice period.
Meter Investigation	There is no notice period.
Supply Abolishment	There is no notice period.
Miscellaneous	There is no notice period.

3.3.3 Timing Requirement for <u>BusinessReceipts</u> for Requests

a. The Timing Requirement for the <u>BusinessReceipts</u> is set out in section 4.10 of the B2B Procedure Technical Delivery Specification.

3.3.4 Timing Requirement for <u>BusinessAcceptance/Rejection</u> for Requests

a. The Timing Requirement for the <u>BusinessAcceptance/Rejection</u> is set out in section 4.10 of the B2B Procedure Technical Delivery Specification.

3.3.5 Timing Requirement for Completion of the Requested Work

- a. The following table summarises the Required Timeframe within which Service Providers must use reasonable endeavours to complete each type of ServiceOrderRequest.
- b. The commencement of this Timing Requirement is once the associated Service Paperwork has been received by the Service Provider and/or all preconditions have been met (not when the ServiceOrderRequest is received).
- c. The Required Timeframes for Completion of the Requested Work:
 - 1. In Queensland, the Completion Periods for different feeder types and locations are documented within the Queensland Electricity Code.
 - 2. Do not apply to NMIs with a NMI Classification code in MSATS of "Large".

Figure 18: Timing Period for completion of work

Service Request	Required timeframe
Allocate NMI	The following timeframes apply for Allocate NMI: • NSW – 2 business days in NSW
New Connection	 The following timeframes apply for New Connections: Victoria – 10 business days in Victoria SA – 6 business days in SA Queensland – 5 business days in Queensland Tasmania – 10 business days in Tasmania (from Service Request acceptance) See clause 2.12.2 for details regarding Service Paperwork processes.
Re-energisation	 The following timeframes apply for Re-energisations. Depending on the location and the time of receipt of the Request, within 1 or 2 for business days in SA. Same day or after, depending on the ScheduledDate and the time of receipt of the Request (see Section 3.3.2) in ACT, Queensland, Victoria, Tasmania or NSW. See clause 2.12.2 for details regarding Service Paperwork processes

Service Request	Required timeframe
De-energisation	A 'permissible day' is a day on which a De-energisation is allowed, and is as defined by each jurisdiction. The definition of a permissible day may vary for a normal De-energisation and for a De-energisation for non-payment. NSW uses a reversal of this definition, using the term 'restricted' day for days when De-energisations cannot occur.
	The following timeframes apply for De-energisations:
	3 business days in ACT
	in NSW, the Service Provider must disconnect within 2 days of the Request being received by the Service Provider or, if any of these days falls on a restricted day, the first day following that is not a restricted day (that is, a 'permissible' day).
	 in Queensland, please refer to the Electricity Industry Code
	 one business day in SA normally, but may be up to 3 days.
	 In Victoria, two business days in Victoria (or the earliest permissible day thereafter)
	 In Tasmania, normally on the permissible day, but may be within 2 days
	See clause 2.12.2 for details regarding Service Paperwork processes.
Special Read	Use reasonable endeavours to obtain a meter read within the three business day's timeframe which applies for Special Reads or within such other time period as specified in the relevant transfer rules or jurisdictional regulatory instruments.
Adds and Alts	Different timeframes may apply depending on the work requested. this-The following timeframes will be up to apply: • Queensland and Tasmania – up to 10 Business days for Queensland • Victoria/SA – there are no jurisdictional timeframes; in
	Victoria or SA
	 NSW – this ServiceOrderType is not available in NSW. See clause 2.12.2 for details regarding Service Paperwork processes.
Meter	The following timeframe applies for Meter Reconfigurations:
Reconfiguration*	20 Business Days

^{*} This Timing Requirement does not have a regulatory basis.

Service Request	Required timeframe
Meter	The following timeframes apply for Meter Investigations:
Investigation	 NSW – Service Provider must give the Customer 5 business days written notice regarding the testing and must commence the work within 15 business days. Service Provider must repair or replace defective metering equipment no later than 10 business days after the test;
	SA and Queensland – 15 business days in SA and Queensland
	 Victoria and ACT – 20 business days in Victoria and ACT.
	The following timeframe apples applies for Meter Investigations with a sub-type of 'Test':
	 Use reasonable endeavours to carry out a test within 15 business days for all jurisdictions.
Supply	The following timeframes apply for Supply Abolishment:
Abolishment*	20 business days in all jurisdictions.
	See clause 2.12.2 for details regarding Service Paperwork processes.
Miscellaneous*	The timeframe depends on the work requested and may be subject to commercial negotiation between parties.

3.3.6 Timing Requirement for Issuing a <u>ServiceOrderResponse</u>

- a. In NSW, the Service Provider must send a <u>ServiceOrderResponse</u> to an Allocate NMI <u>ServiceOrderRequest</u> within two business days of receiving the <u>ServiceOrderRequest</u>.
- b. For all other <u>ServiceOrderRequests</u>, the Service Provider must send a <u>ServiceOrderResponse</u> within five business days of completing the work requested.

3.3.7 Timing Requirement for <u>BusinessReceipts</u> for Responses

 The Timing Requirement for the <u>BusinessReceipts</u> is set out in section 4.10 of the B2B Procedure Technical Delivery Specification.

^{*} This Timing Requirement does not have a regulatory basis.

3.3.8 Timing Requirement for <u>BusinessAcceptance/Rejection</u> for Responses

a. The Timing Requirement for the <u>BusinessAcceptance/Rejection</u> is set out in section 4.10 of the B2B Procedure Technical Delivery Specification.

3.4 Timing requirements for Appointment Notifications (SA)

- a. Following receipt of a New Connections <u>ServiceOrderRequest</u>, the Service Provider must send an <u>ServiceOrderAppointmentNotification</u> to the Retailer at least 3 business days prior to the Appointment date.
- b. Where an Appointment is made with the Customer less than three days before the *ScheduledDate*, the Service Provider must notify the Retailer the day the Appointment is made.
- c. The Timing Requirement for <u>BusinessReceipt</u> and <u>BusinessAcceptance/Rejection</u> is set out in section 4.10 of the B2B Procedure Technical Delivery Specification.
- d. If the <u>ServiceOrderAppointmentNotification</u> does not relate to a New Connection raised by a Retailer a <u>BusinessAcceptance/Rejection</u> should be sent with an <u>EventCode</u> of "Appointment Notification does not match ServiceOrderRequest".

4 TRANSACTIONS

a. Participants must ensure that each Transaction complies with the usage, definitional and format rules detailed in the tables below:

4.1 <u>ServiceOrderRequest</u> Transaction Data

Key M = Mandatory (must be provided in all situations).

R = Required (must be provided if this information is available or has changed).

O = Optional (may be provided and should be used by the Service Provider if provided).

N = Not required (not required and may be ignored by the Service Provider if provided).

Figure 19: Transaction table

Field	Format	Definition	Allocate NMI (NSW only)	New Connection (ACT, Vic, Tas, QLD & SA only)-(Not NSW)	Re-energisation	De-energisation normal/non-payment	Special Read	Adds and Alts (ACT, Vic, Tas, QLD & SA only)-(Not NSW)	Meter Reconfiguration	Meter Investigation	Supply Abolishment	Miscellaneous
ActionType	VARCHAR(7)	A code used to indicate: New = new <u>ServiceOrderRequest</u> Cancel = cancel a previously raised <u>ServiceOrderRequest</u> Replace = Replacement Request for an incorrectly rejected ServiceOrderRequest. Refer clause 2.2.1.i	M	М	М	M	M	М	M	M	M	M
RetServiceOrder	VARCHAR(15)	Retailer defined reference, used for reference and tracking. Must be a previous sent number if the <i>ActionType</i> = "Cancel". Otherwise (<i>ActionType</i> = "New" or "Replace") must be a new (unused) number, unique for the Retailer/Service Provider combination.	M	М	M	M	M	M	M	M	M	M
RetailerID	VARCHAR(10)	Retailer's MSATS Participant ID.	М	М	М	М	М	М	М	М	М	М
ServiceProviderID	VARCHAR(10)	Service Provider (DNSP or MDP or MPB or MPC) MSATS Participant ID.	М	М	М	М	М	М	М	М	М	М

Field	Format	Definition	Allocate NMI (NSW only)	New Connection (ACT, Vic, Tas, QLD & SA only)-(Not NSW)	Re-energisation	De-energisation normal/non-payment	Special Read	Adds and Alts (ACT, Vic, Tas, QLD & SA only)-(Not NSW)	Meter Reconfiguration	Meter Investigation	Supply Abolishment	Miscellaneous
ServiceOrderType	VARCHAR(22)	Code indicating type of ServiceOrderRequest: Allocate NMI New Connection Re-energisation De-energisation Special Read Adds And Alts Meter Reconfiguration Meter Investigation Supply Abolishment Miscellaneous Not Required for a "Cancel" ServiceOrderRequest.	M/N	M/N	M / N	M/N	M/N	M/N	M / N	M/N	M/N	M/N
ServiceOrder SubType	VARCHAR(40)	Sub category of the ServiceOrderType. Refer section 2.12.3 for details regarding the use of this field. The allowed codes for each ServiceOrderType are: New Connection Temporary Temporary In Permanent Permanent Re-energisation After Disconnection For Non-Payment Sticker Removal Retrospective Move-in New Reading Required De-energisation Remove Fuse Remove Fuse Remove Fuse (Non-Payment) Pillar-Box Pit Or Pole-Top Pillar-Box Pit Or Pole-Top (Non-Payment)	N	R/N	R / N	R/N	R/N	R/N	R / N	R/N	N	N

Field	Format	Definition	Allocate NMI (NSW only)	New Connection (ACT, Vic, Tas, QLD & SA only)-(Not NSW)	Re-energisation	De-energisation normal/non-payment	Special Read	Adds and Alts (ACT, Vic, Tas, QLD & SA enly)-(Not NSW)	Meter Reconfiguration	Meter Investigation	Supply Abolishment	Miscellaneous
		Adds And Alts Install Hot Water Install Controlled Load Move Meter Install Meter Remove Meter Exchange Meter Special Read Check Read Final Read Meter Reconfiguration Change Controlled Load Change Timeswitch Change Tariff Meter Investigation Tamper Inspect Meter Test Not Required for a "Cancel" ServiceOrderRequest.										

Field	Format	Definition	Allocate NMI (NSW only)	New Connection (ACT, Vic, Tas, QLD & SA only)-(Not NSW)	Re-energisation	De-energisation normal/non-payment	Special Read	Adds and Alts (ACT, Vic, Tas, QLD & SA only)-(Not NSW)	Meter Reconfiguration	Meter Investigation	Supply Abolishment	Miscellaneous
Confirmed De-energisation	YESNO	Allowed values:	N	N	N	M/N	N	N	N	N	N	N
-		"No" = Default value. The normal business rules regarding De-energisation apply.										
		"Yes" = Used only where the Retailer has confirmed with the Customer that the Customer details in the ServiceOrderRequest are accurate.										
		The value of "Yes" can only be used by the Retailer where the earlier De-energisation Request was not performed by the Service Provider due to a Re-energisation Request from another Retailer.										
		Refer 2.12.15.e and 2.12.15.2 for further details regarding the usage of this value.										
		Not Required for a "Cancel" ServiceOrderRequest.										
ServiceTime	VARCHAR(40)	Indicates time the Retailer requires the service to be performed. Allowed values: Any Time Business Hours, or Non-Business Hours Not Required for a "Cancel" ServiceOrderRequest.	N	M/N	M / N	M/N	M/N	M/N	M / N	M/N	M/N	M/N
NMI	CHAR(10)	NMI (as used by MSATS).	N	R	М	М	М	М	М	М	М	М
NMIChecksum	CHAR(1)	NMI Checksum (as used by MSATS).	N	0	0	0	0	0	0	0	0	0

Field	Format	Definition	Allocate NMI (NSW only)	New Connection (ACT, Vic, Tas, QLD & SA	(NOI NOIN)	De-energisation normal/non-payment	Special Read	Adds and Alts (ACT, Vic, Tas, QLD & SA	Meter Reconfiguration	Meter Investigation	Supply Abolishment	Miscellaneous
MeterSerial Number	VARCHAR(12)	This should be provided where any work is specific to a given meter. Not required where requested work affects all meters (refer clause 2.12.1.g for further details).	N	N	N	N	N	R/N	R / N	R/N	N	R/N
		This field repeats to allow the provision of details for multiple meters.										
		Not Required for a "Cancel" ServiceOrderRequest.										
ServiceOrder Address	ADDRESS	Site/Service Point address in a structured format where available, otherwise unstructured. For details of the ADDRESS structure, refer <i>Technical Guidelines for B2B Process Specifications</i> .	М	N (M)	N	N	N	N	N	N	N	N
		This field is Mandatory for New Connection ServiceOrderRequests if the NMI is not provided.										
HazardDescription	VARCHAR(80)	Description of any hazards associated with the Site.	N	R/N	R/N	R/N	R/N	R/N	R/N	R/N	R/N	R/N
		This field repeats to allow the reporting of multiple hazards.										
		Refer B2B Procedure Customer and Site Details Notification for the list of allowed codes.										
		This information does not replace information previously provided in a SiteAccessNotification-Site Access Notification.										
		Not Required for a "Cancel" <u>ServiceOrderRequest</u> .										

Field	Format	Definition	Allocate NMI (NSW only)	New Connection (ACT, Vic, Tas, QLD & SA only)-(Not NSW)	Re-energisation	De-energisation normal/non-payment	Special Read	Adds and Alts (ACT, Vic, Tas, QLD & SA only)-(Not NSW)	Meter Reconfiguration	Meter Investigation	Supply Abolishment	Miscellaneous
AccessDetails	VARCHAR(160)	If the Customer has supplied any special access details, the Retailer must include these. Any access requirements should be fully described, without using abbreviations. Standard values "Customer Reports No Access Requirements", or "Not Known To Retailer" for De-energisation for Non-Payment or other Requests not initiated by Customer, or <description access="" of="" requirement=""> Refer B2B Procedure Customer and Site Details Notification for more information. This information does not replace information previously provided in a SiteAccessNotification Site Access Notification. Not Required for a "Cancel" ServiceOrderRequest.</description>	Z	M/N	M / N	M/N	M/N	M/N	M / Z	M/N	M/N	R/N
FormReference	VARCHAR(15)	Reference to the forms associated with New Connections and Meter Adds and Alts used in each jurisdiction. Allowed values and requirements are defined in the Service Paperwork reference Table. Required field for Supply Abolishment in Victoria and South Australia. The field is Not Required for Connection Points located in NSW. Not Required for a "Cancel" ServiceOrderRequest.	N	R/N	Z	N	N	R/N	Z	N	N/R	0

Field	Format	Definition	Allocate NMI (NSW only)	New Connection (ACT, Vic, Tas, QLD & SA only)-(Not NSW)	Re-energisation	De-energisation normal/non-payment	Special Read	Adds and Alts (ACT, Vic, Tas, QLD & SA only)-(Not NSW)	Meter Reconfiguration	Meter Investigation	Supply Abolishment	Miscellaneous
FormNumber	VARCHAR(15)	Where the form listed in FormReference is numbered, this field is populated with the number on the form.	N	R/N	N	N	N	R/N	N	N	N/R	0
		Required field for Supply Abolishment in Victoria and South Australia. Not Required for a "Cancel" ServiceOrderRequest.										
SafetyCertificateId	VARCHAR(15)	Reference to the safety certificate number associated with New Connections and Meter Adds and Alts used in each jurisdiction.	N	R/N	O / N	N	N	R/N	N	N	N	0
		Service Paperwork must be provided in Victoria for sites that have been physically de-energised for more than 12 months.										
		Not Required for a "Cancel" ServiceOrderRequest.										
SafetyCertificate MethodSent	VARCHAR(6)	Code indicating how the safety certificate has been provided: "Faxed" = Faxed by Retailer to Service Provider "Email" = Emailed by Retailer to Service Provider "Online" = Available to Service Provider from an internet Site "OnSite" = Left on Site or already provided by Customer/Agent (eg. REC)	N	R/N	O / N	N	N	R/N	N	N	N	0
		Required in Victoria and SA only. Not Required for a "Cancel" <u>ServiceOrderRequest</u> .										

Field	Format	Definition	Allocate NMI (NSW only)	New Connection (ACT, Vic, Tas, QLD & SA	only) (Not NSW)	Ke-energisation De-energisation normal/non-payment	Special Read	Adds and Alts (ACT, Vic, Tas, QLD & SA	Meter Reconfiguration	Meter Investigation	Supply Abolishment	Miscellaneous
Special Instructions	VARCHAR(240)	Any special instructions the Retailer wishes to convey to the Service Provider. Mandatory where: A value of "Yes' is used in CustomerConsultationRequired; or A value of "Other Multi-phase" is used in SupplyPhases; or A value of "Other" is used in MeteringRequired; or If ActionType = "Replace" (refer 2.2.1.i.4); or Necessary to support exceptional arrangements for urgent (high priority) ServiceOrderRequests (refer 2.6.2.c.1.ii); or Where ServiceOrderType = "Meter Reconfiguration" (refer 2.12.9.ae); or Where ServiceOrderType = "New Connection " and any specific tariff or metering requirements are not already provided (refer 2.12.6.b); or Where ServiceOrderType = "Adds and Alts" and any specific tariff, metering requirements or any other special requirements need to be advised (refer 2.12.11.b); or Where ServiceTime = "Non-Business Hours". (Refer 2.12.11.b); or This information does not replace information previously provided in a SiteAccessNotification Site Access	O/M	O/M	O/M	O/M	O/M	R/M	O/M	O/M	O/M	O/M

Field	Format	Definition	Allocate NMI (NSW only)	New Connection (ACT, Vic, Tas, QLD & SA only)-(Not NSW)	Re-energisation	De-energisation normal/non-payment	Special Read	Adds and Alts (ACT, Vic, Tas, QLD & SA only)-(Not NSW)	Meter Reconfiguration	Meter Investigation	Supply Abolishment	Miscellaneous
CustomerConsulta tionRequired	YESNO	Allowed value: "Yes".	M/N	M/N	M	M/N	M/N	M/N	M	M/N	M/N	M/N
lionkequirea		Yes = The Retailer requests the Service Provider consult with the Customer to make arrangements for the completion of the work requested.			N				N			
		No = The Retailer does not request the Service Provider consult with the Customer to make arrangements for the completion of the work requested.										
		Where 'Yes' is used, the reason for the need to consult with the Customer must be provided in <i>SpecialInstructions</i> .										
		Refer clause 2.6.1.ab and b.										
		Not Required for a "Cancel" <u>ServiceOrderRequest</u> unless SpecialInstructions is provided.										
CustomerContact Name	PERSON NAME	Contact name of Customer or Customer's agent, to be provided where Service Provider may need to contact Customer/agent.	N	R/N	R / N	R/N	R/N	R/N	R / N	R/N	R/N	R/N
		Not Required for a "Cancel" <u>ServiceOrderRequest</u> .										
CustomerContact	TELEPHONE	Contact telephone number of Customer/agent.	N	R/N	R	R/N	R/N	R/N	R	R/N	R/N	R/N
TelephoneNumber		A maximum of three telephone numbers must be provided.			N				N			
		Not Required for a "Cancel" ServiceOrderRequest.										
RetailerContact Name	PERSON NAME	Contact name of Retailer, to be provided where Service Provider may need to contact the Retailer.	O/N	O/N	O / N	O/N	O/N	O/N	O / N	O/N	O/N	O/N
		Not Required for a "Cancel" ServiceOrderRequest.			IN				IN			

Field	Format	Definition	Allocate NMI (NSW only)	New Connection (ACT, Vic, Tas, QLD & SA only)-(Not NSW)	Re-energisation	De-energisation normal/non-payment	Special Read	Adds and Alts (ACT, Vic, Tas, QLD & SA only)-(Not NSW)	Meter Reconfiguration	Meter Investigation	Supply Abolishment	Miscellaneous
RetailerContact TelephoneNumber	TELEPHONE	Contact telephone number of Retailer.	O/N	O/N	0	O/N	O/N	O/N	0	O/N	O/N	O/N
		A maximum of three telephone numbers may be provided.			N				N			
ScheduledDate	DATE	Not Required for a "Cancel" <u>ServiceOrderRequest</u> . The <u>ServiceOrderRequest</u> must be performed on or after	N	M/N	М	M/N	M/N	M/N	М	M/N	M/N	M/N
ScrieduledDate	DATE	this date.	"	IVI/IN	/	IVI/ I N	IVI/IN	IVI/IN	/	IVI/IN	IVI/IN	IVI/IN
		Not Required for a "Cancel" <u>ServiceOrderRequest</u> .			N				N			
Appointment Reference	VARCHAR(15)	Appointment reference to be provided if an Appointment has been agreed by the Retailer with the Customer and the Service Provider.	N	R/N	R / N	R/N	R/N	R/N	R / N	R/N	R/N	R/N
		Not Required for a "Cancel" ServiceOrderRequest.										
Customers PreferredDateAnd Time	DATETIME	Preferred date and time for the work to be undertaken as discussed between Retailer and the Customer. This is the Appointment time if an <i>AppointmentReference</i> is provided. Refer to section 2.6.2 for details regarding this field's usage.	N	O/N	O / N / M	O/N	O/N	O/N	O / N	O/N	O/N	O/N
		Not Required for a "Cancel" <u>ServiceOrderRequest</u> .										
		Mandatory for Re-energisation <u>ServiceOrderRequests</u> if the ServiceOrderSubType is Retrospective Move-in.										
RP	VARCHAR(10)	Responsible Person MSATS participant ID.	M/N	M/N	Ν	N	N	N	Ν	N	Ν	N
		Not Required for a "Cancel" ServiceOrderRequest.										

Field	Format	Definition	Allocate NMI (NSW only)	New Connection (ACT, Vic, Tas, QLD & SA only) (Not NSW)	Re-energisation	De-energisation normal/non-payment	Special Read	Adds and Alts (ACT, Vic. Tas, QLD & SA only)-(Not NSW)	Meter Reconfiguration	Meter Investigation	Supply Abolishment	Miscellaneous
MDP	VARCHAR(10)	Meter Data Provider MSATS participant ID. This field is Mandatory for New Connection and Allocate NMI <u>ServiceOrderRequests</u> if the Service Provider is not the Responsible Person.	R/N	N (M/N)	N	N	N	N	N	N	N	N
1400	Not Required for a "Cancel" ServiceOrderRequest. VARCHAR(10) Meter Provider Type B MSATS Participant ID. R/N	N.	N		N.1		N		N.I.			
MPB	VARCHAR(10)	This field is Mandatory for New Connection and Allocate NMI ServiceOrderRequests if the Service Provider is not the Responsible Person. Not Required for a "Cancel" ServiceOrderRequest.	R/N	N (M/N)	N	N	N	N	N	N	N	N
MPC	VARCHAR(10)	Meter Provider Type C MSATS Participant ID. This field is Mandatory for New Connection and Allocate NMI ServiceOrderRequests if the Service Provider is not the Responsible Person. Not Required for a "Cancel" ServiceOrderRequest.	R/N	N (M/N)	N	N	N	N	N	N	N	N
NMIStatusCode	CHAR(1)	Status Code that the NMI is to become after completion of the Service Order. Allowed values defined in CATS Procedure: Part 1. Not Required for a "Cancel" ServiceOrderRequest.	N	M/N	N	N	N	M/N	N	N	N	0
Embedded NetworkParent Name	VARCHAR(10)	Valid MSATS parent identifier. Not Required for a "Cancel" ServiceOrderRequest.	R/N	R/N	N	N	N	N	N	N	N	N

Field	Format	Definition	Allocate NMI (NSW only)	New Connection (ACT, Vic, Tas, QLD & SA enly)-(Not NSW)	Re-energisation	De-energisation normal/non-payment	Special Read	Adds and Alts (ACT, Vic, Tas, QLD & SA only)-(Not NSW)	Meter Reconfiguration	Meter Investigation	Supply Abolishment	Miscellaneous
CustomerType	VARCHAR(11)	Code indicating Customer type. Allowed values: Industrial Commercial Residential Farm Lighting Not Required for a "Cancel" ServiceOrderRequest.	M/N	M/N	N	N	N	R/N	N	N	N	0
AverageDaily Load	NUMBER(10)	Estimated numerical load value in kWh. Not Required for a "Cancel" ServiceOrderRequest.	M/N	M/N	N	N	N	R/N	N	N	N	0
MaximumDemand	NUMBER(4)	Maximum demand (in kw) of installation in accordance with Australian Standard AS3000 (calculated at 240 volts). Not Required for a "Cancel" ServiceOrderRequest.	R/N	R/N	N	N	N	R/N	N	N	N	0
REC-Name	PERSON NAME	Registered Electrical Contractor name. Required in Victoria and SA only Not Required for a "Cancel" ServiceOrderRequest.	N	M/N	N	N	N	R/N	N	N	N	0
REC- BusinessName	BUSINESS NAME	Registered Electrical Contractor Business Name. Required in Victoria and SA only Not Required for a "Cancel" ServiceOrderRequest.	N	M/N	N	N	N	R/N	N	N	N	0
REC-Telephone	TELEPHONE	Registered Electrical Contractor telephone number. A maximum of three telephone numbers must be provided. Required in Victoria and SA only Not Required for a "Cancel" ServiceOrderRequest.	N	M/N	Z	N	N	R/N	N	N	N	0

Field	Format	Definition	Allocate NMI (NSW only)	New Connection (ACT, Vic, Tas, QLD & SA only)-(Not NSW)	Re-energisation	De-energisation normal/non-payment	Special Read	Adds and Alts (ACT, Vic, Tas, QLD & SA only)-(Not NSW)	Meter Reconfiguration	Meter Investigation	Supply Abolishment	Miscellaneous
REC-ID	VARCHAR(20)	Registered Electrical Contractor ID/ licence number.	N	M/N	Ζ	N	N	R/N	Ν	N	N	0
		Required in Victoria and SA only Not Required for a "Cancel" ServiceOrderRequest.										
REC-Attendance Required	YESNO	Does Registered Electrical Contractor need to be present when the Service Provider performs the Field Work? Yes = REC to be present. No = No need to have REC present. Required in Victoria and SA only Not Required for a "Cancel" ServiceOrderRequest.	N	M/N	N	N	N	M/N	N	N	N	0
InstallationType	VARCHAR(30)	Code indicating the type of installation required: Underground Overhead Underground To Overhead Mains Overhead To Underground Mains Transformer Overhead Transformer Ground Level Required in Victoria and SA only Not Required for a "Cancel" ServiceOrderRequest.	N	M/N	N	N	N	R/N	N	N	N	0

Field	Format	Definition	Allocate NMI (NSW only)	New Connection (ACT, Vic, Tas, QLD & SA only)-(Not NSW)	Re-energisation	De-energisation normal/non-payment	Special Read	Adds and Alts (ACT, Vic, Tas, QLD & SA only)-(Not NSW)	Meter Reconfiguration	Meter Investigation	Supply Abolishment	Miscellaneous
SupplyPhases	VARCHAR(20)	Code indicating number of phases supply is to support: 1-phase 2-phase 3-phase Other Multi-phase If "Other Multi-phase" used, then further details must be provided as SpecialInstructions. Required in Victoria and SA only Not Required for a "Cancel" ServiceOrderRequest.	N	M/N	Z	Z	Z	R/N	Z	N	Z	0
MeteringRequired	VARCHAR(12)	Code indicating new type of metering required for Basic Metered and MRIM Sites (Types 5 and 6) only: • Flat Rate • Two Rate • Time Of Use • CT Meter • Other If "Other" is used, then further details must be provided as SpecialInstructions. Not Required for a "Cancel" ServiceOrderRequest.	Z	R/N (M/N for Types 5 and 6)	Z	Z	Z	R/N	Z	N	Z	0
OffPeak Requirements	VARCHAR(240)	Details of any off-peak requirements, such as: • Space heating • Climate Saver • Hot Water Not Required for a "Cancel" ServiceOrderRequest.	N	R/N	Z	Z	Z	R/N	Z	N	Z	0
MeterInstallCode	CHAR(8)	As per MSATS Not Required for a "Cancel" <u>ServiceOrderRequest</u> .	N	M/N	N	Ν	N	R/N	Z	N	N	0

Field	Format	Definition	Allocate NMI (NSW only)	New Connection (ACT, Vic, Tas, QLD & SA only)-(Not NSW)	Re-energisation	De-energisation normal/non-payment	Special Read	Adds and Alts (ACT, Vie, Tas, QLD & SA enly)-(Not NSW)	Meter Reconfiguration	Meter Investigation	Supply Abolishment	Miscellaneous
SwitchingService Required	YESNO	Service Provider expected to provide and install a switching service (eg. time-switch or ripple controller)? Allowed values: • Yes • No Not Required for a "Cancel" ServiceOrderRequest.	N	M/N	N	N	N	R/N	N	N	N	0
ProposedTariff	VARCHAR(10)	The new network tariff required by the Retailer. Allowed values are the code for the Network's published tariff assigned within MSATS at the meter register ID level and as gazetted by the Regulator. The field can be repeated as necessary if multiple tariffs are required. Not Required for a "Cancel" ServiceOrderRequest.	N	O/N	N	N	N	O/N	O / N	N	N	O/N

ServiceOrderResponse Transaction Data 4.2

Key

Mandatory (must be provided in all situations).
Required (if this information is available or has changed).
Optional (may be provided).
Not required (not to be provided).

R O N

Figure 20: Service Order Transaction

Field	Format	Definition	All Responses
ResponseType	VARCHAR(15)	Allowed value = "Closure"	М
RetServiceOrder	VARCHAR(15)	Retailer defined reference, used for reference and tracking. This is the same field as the one in the MDFF file. Format must exactly match that used in the ServiceOrderRequest (including leading or trailing zeros and spaces).	М
RetailerID	VARCHAR(10)	Retailer's Participant ID as published by AEMO.	М
ServiceProviderID	VARCHAR(10)	Service Provider (DNSP or MDP or MPB) Participant ID as published by AEMO.	М
NMI	CHAR(10)	NMI (as used by MSATS).	N/M
		This field is Mandatory for all Responses except Responses to Allocate NMI or New Connection Requests with a ServiceOrderStatus of "Not Completed".	
NMIChecksum	CHAR(1)	NMI Checksum (as used by MSATS).	0
ServiceOrder Address	ADDRESS	Site/Service Point address in a structured format where available, otherwise unstructured. For details of the ADDRESS structure, refer B2B Procedure <i>Technical Guidelines for B2B Procedures</i> . This field is Mandatory if the NMI is not provided in the Response.	N/M
ServiceOrderStatu s	VARCHAR(20)	Indicates status of Service Order. Refer section 2.6.5.a and 2.12.10.b: Completed =Completed Partially Completed =Partially Completed (primary work done, but an actual read has not been obtained – see relevant ExceptionCodes). Not Completed =Not completed (primary work not done - see relevant ExceptionCodes). Note: "Primary work" means the activity described by the ServiceOrderType field. The SpecialNotes field must be used if a ServiceOrderStatus of "Partially Completed" is used.	M

Field	Format	Definition	All Responses
ExceptionCode	VARCHAR(80)	Note: this field is Mandatory if ServiceOrderStatus is "Not	R
		Completed" or "Partially Completed" (refer 2.6.5.a). Refer 2.12.4 for further details regarding this field. The following exception codes should be used where the	
		ServiceOrderStatus is "Not Completed".	
		"Unable To Access"	
		"No Supply"	
		"Unsafe"	
		"Retailer Cancellation" "Service Provider Cancellation"	
		"Other"	
		"Unknown Load"	
		"Documentation Not Provided"	
		"Request Submitted By Another Retailer"	
		"De-energisation Not Completed Due To A Re- energisation"	
		The following codes are specific to De-energisation Service Orders where the ServiceOrderStatus is "Not Completed".	
		"Customer Prevented"	
		"Customer On-Site"	
		"New Customer On-Site"	
		"Sensitive Load"	
		The following exception codes should be used where the ServiceOrderStatus is "Partially Completed":	
		"Metering Problem"	
		"Reading Problem"	
		"Other"	
		The following exception codes may be used where the ServiceOrderStatus is "Completed":	
		"Meter Reading Only Undertaken Due To Prior Re- energisation"	
ActualDate	DATETIME	Actual date and time work was attempted or completed.	М
AndTime		Where the <u>ServiceOrderRequest</u> is not attempted (for example when it is cancelled), this field must be populated with the date and time of the cancellation in the Service Provider's system.	
SpecialNotes	VARCHAR(240)	Any special notes related to the Request and fieldwork that the Service Provider wishes to make the Retailer aware of.	O/M
		This field is Mandatory if an ExceptionCode value of "Other", "Service Provider Cancellation", or "Documentation Not Provided" is provided, or a ServiceOrderStatus of "Partially Completed" is used.	

Field	Format	Definition	All Responses
ServiceProviderCo ntact Name	PERSON NAME	Contact name of Service Provider, to be provided where Retailer may need to contact the Service Provider.	0
ServiceProviderCo	TELEPHONE	Contact telephone number of Service Provider.	0
ntact TelephoneNumber		A maximum of three telephone numbers must be provided.	
ServiceProviderRe ference	VARCHAR(15)	Service Provider defined reference, used for reference and tracking. Not necessarily unique. This field is for information only and must not be used for validation of the Response.	R
ProductCode1	VARCHAR(10)	Standard Codes:	М
		"No Charge" = used where there is no fee for the service provided.	
		"Cost TBA" = Used where the Service Provider needs to do further investigation to determine what work was attempted or completed at the Site. Refer 2.6.5.c.	
		"As Quoted" = Used where the parties have previously agreed the price for the work.	
		At least one <i>ProductCode</i> must be provided in all jurisdictions.	
		Up to three <i>ProductCodes</i> can be used per Response, that is, the field may be repeated 3 times.	
		The <i>ProductCodes</i> for each jurisdiction are published on various websites for each of jurisdiction. At the time of publication these were:	
		The Victorian Product Codes are published in the Essential Services Commission website: http://www.esc.vic.gov.au	
		The ACT, NSW, SA and Queensland codes are as published by each DNSP.	
ProductCode2	VARCHAR(10)	See previous definition.	R
ProductCode3	VARCHAR(10)	See previous definition.	R

4.3 <u>ServiceOrderAppointmentNotification</u> Transaction Data – SA

Figure 21: Service Order Appointment Notification transaction data

Field	Format	Comments	O/M/R
ResponseType	VARCHAR (15)	Allowed value = "Appointment".	М
RetServiceOrder	VARCHAR(15)	Retailer defined reference, used for referencing and tracking.	М
RetailerID	VARCHAR(10)	Retailer's Participant ID as published by AEMO.	М
ServiceProviderID	VARCHAR(10)	Service Provider (DNSP or MDP or MPB) Participant ID as published by AEMO.	М
NMI	CHAR(10)	NMI (as used by MSATS).	N/M
		This field is Mandatory if the ServiceOrderAddress is not provided in the Request.	
NMIChecksum	CHAR(1)	NMI Checksum	0
ServiceOrderAddress	ADDRESS	Site/Service Point address in a structured format where available, otherwise unstructured. For details of the ADDRESS structure, refer Technical Guidelines for B2B Process Specifications.	N/M
		This field is Mandatory if the NMI is not provided in the Request.	
AppointmentReference	VARCHAR(15)	Appointment reference to be provided if an Appointment has been agreed by the Service Provider with the Customer.	М
CustomersPreferredDateAndTime	DATETIME	Scheduled time for new connection.	М
		If no appointment time is specified, indicate this by using 00:00 as the hh:mm part of DATETIME.	
ServiceProviderReference	VARCHAR(15)	Service Provider defined reference, used for reference and tracking. Not necessarily unique. This field is for information only and must not be used for validation of the Notification.	R

4.4 **BusinessAcceptance/Rejection** Transaction Data

Key Μ

Mandatory (must be provided in all situations). Required (if this information is available or has changed). R

0

Optional (may be provided).

Not relevant (not to be provided).

- Participants must use the most relevant *EventCode* for the Business Event. Where multiple *EventCodes* are applicable, these should all be provided.
- Where the *EventCode* is not in the aseXML reserved range (0-999), an EventCodeDescription must be included in accordance with the aseXML Guidelines.
- The following table provides details of the data elements to be included in the BusinessAcceptance/Rejection business signal.

Figure 22: Business Acceptance Rejection data

Field	Format	Definition	All ServiceOrderTypes
EventCode	NUMERIC(4)	A code to indicate acceptance or the reason for the rejection. Applicable codes are in the table at Refer to 4.4.1 for usage.	М
KeyInfo	VARCHAR(15)	The RetServiceOrder of the transaction being accepted or rejected.	М
Context	EVENT CONTEXT	The Data Element in the received Business Document (eg. RequiredDate) that causes the Event.	0
Explanation	UNLIMITED VARCHAR	An explanation of the event. Must be provided where the Business Event requires an <i>Explanation</i> .	M/O

4.4.1 Applicable Events and their EventCodes

- a. Participants must use the most relevant Business Event(s). Where multiple *EventCode(s)* are applicable these may be provided.
- b. Where the *EventCode* is not in the aseXML reserved range (0-999), an *EventCode* Description must be included in the *BusinessAcceptance/Rejection* in accordance with the aseXML Guidelines.
- c. The reference table for Business Events that can apply to this process and the relevant Business Signals, including *EventCode(s)* is located in section 5.4 of the B2B Procedure Technical Guidelines for B2B Procedures.

Disclaimer

- (a) **Purpose** This document has been prepared by the Australian Energy Market Operator Limited (**AEMO**) for the purpose of complying with clause 7.2A.2(i) of the National Electricity Rules (**Rules**).
- (b) Supplementary Information This document might also contain information the publication of which is not required by the Rules. Such information is included for information purposes only, does not constitute legal or business advice, and should not be relied on as a substitute for obtaining detailed advice about the National Electricity Law, the Rules, or any other relevant laws, codes, rules, procedures or policies or any aspect of the national electricity market, or the electricity industry. While AEMO has used due care and skill in the production of this document, neither AEMO, nor any of its employees, agent and consultants make any representation or warranty as to the accuracy, reliability, completeness, currency or suitability for particular purposes of the information in this document.
- (c) Limitation of Liability To the extent permitted by law, AEMO and its advisers, consultants and other contributors to this document (or their respective associated companies, businesses, partners, director, officers or employees) shall not be liable for any errors, omissions, defects or misrepresentation in the information contained in this document or for any loss or damage suffered by persons who use or rely on this information (including by reason of negligence, negligent misstatement or otherwise). If any law prohibits the exclusion of such liability, AEMO's liability is limited, at AEMO's option, or the re-supply of the information, provided that this limitation is permitted by law and is fair and reasonable.

© 2013 2014 - All rights reserved.

End of Document